AXS Market Neutral Fund

Class I Shares: (COGIX)

A series of Investment Managers Series Trust II (the "Trust")

Supplement dated March 5, 2025 to the currently effective Prospectus, Summary Prospectus and Statement of Additional Information ("SAI").

The Board of Trustees of the Trust has approved a Plan of Liquidation for the AXS Market Neutral Fund (the "Fund"). The Plan of Liquidation authorizes the termination, liquidation and dissolution of the Fund. In order to perform such liquidation, effective immediately, the Fund is closed to all new investment.

The Fund will be liquidated on or about March 28, 2025 (the "Liquidation Date"), and shareholders may redeem their shares until the Liquidation Date. Redemptions made on or after the date of this Supplement will not be subject to any redemption fee that would otherwise be applicable. On or promptly after the Liquidation Date, the Fund will make a liquidating distribution to its remaining shareholders equal to each shareholder's proportionate interest in the net assets of the Fund, in complete redemption and cancellation of the Fund's shares held by the shareholder, and the Fund will be dissolved. Any liquidation proceeds paid to a shareholder should generally be treated as received in exchange for shares and will therefore generally give rise to a capital gain or loss depending on the shareholder's tax basis. Shareholders (including but not limited to shareholders holding shares through tax-deferred accounts) should contact their tax advisers to discuss the income tax consequences of the liquidation. Under certain circumstances, liquidation proceeds may be subject to withholding taxes.

In anticipation of the liquidation of the Fund, AXS Investments LLC, the Fund's advisor, may manage the Fund in a manner intended to facilitate its orderly liquidation, such as by raising cash or making investments in other highly liquid assets. As a result, during this time, all or a portion of the Fund may not be invested in a manner consistent with its stated investment strategies, which may prevent the Fund from achieving its investment objective.

Please contact the Fund at 1-833-AXS-ALTS (1-833-297-2587) if you have any questions or need assistance.

Please file this Supplement with your records.



AXS Adaptive Plus Fund Investor Class Shares: AXSVX Class I Shares: AXSPX

AXS Chesapeake Strategy Fund Class I Shares: EQCHX

AXS Dynamic Opportunity Fund Class I Shares: ADOIX AXS Market Neutral Fund Class I Shares: COGIX

AXS Tactical Income Fund Class I Shares: TINIX

AXS Income Opportunities Fund Class D Shares: OIODX Class I Shares: OIOIX

AXS FTSE Venture Capital Return Tracker Fund

Class A Shares: LDVAX Class C Shares: LDVCX Class I Shares: LDVIX

PROSPECTUS January 31, 2025

The Securities and Exchange Commission (the "SEC") and the Commodity Futures Trading Commission have not approved or disapproved these securities or passed upon the accuracy or adequacy of this Prospectus. Any representation to the contrary is a criminal offense.

AXS Adaptive Plus Fund AXS Chesapeake Strategy Fund AXS Dynamic Opportunity Fund AXS Income Opportunities Fund AXS Market Neutral Fund AXS Tactical Income Fund AXS FTSE Venture Capital Return Fund

Each a series of Investment Managers Series Trust II (the "Trust") The funds described in this Prospectus is referred to as a "Fund" and collectively as the "Funds."

TABLE OF CONTENTS

SUMMARY SECTION	1
MORE ABOUT THE FUNDS' INVESTMENT OBJECTIVES, PRINCIPAL INVESTMENT	
STRATEGIES AND RISKS	56
MANAGEMENT OF THE FUNDS	91
DISTRIBUTION PLAN	94
YOUR ACCOUNT WITH THE FUNDS	96
DIVIDENDS AND DISTRIBUTIONS	110
FEDERAL INCOME TAX CONSEQUENCES	111
FINANCIAL HIGHLIGHTS	113
APPENDIX A – WAIVERS AND DISCOUNTS AVAILABLE FROM INTERMEDIARIES	124

This Prospectus sets forth basic information about each Fund that you should know before investing. It should be read and retained for future reference.

The date of this Prospectus is January 31, 2025.

Investment Objective

The investment objective of the AXS Adaptive Plus Fund (the "Fund") is to seek capital appreciation in rising and falling U.S. equity markets.

Fees and Expenses of the Fund

This table describes the fees and expenses that you may pay if you buy, hold and sell shares of the Fund. You may pay other fees, such as brokerage commissions and other fees to financial intermediaries, which are not reflected in the table and example below.

	Investor Class Shares ⁴	Class I Shares
Shareholder Fees		
(fees paid directly from your investment)		
Wire fee	\$20	\$20
Overnight check delivery fee	\$25	\$25
Retirement account fees (annual maintenance fee)	\$15	\$15
Annual Fund Operating Expenses		
(expenses that you pay each year as a percentage of the value of your investment)		
Management fees	1.50%	1.50%
Distribution (Rule 12b-1) fee	0.25%	None
Other expenses ¹	0.52%	0.52%
Acquired fund fees and expenses	0.05%	0.05%
Total annual fund operating expenses ^{1,2}	2.32%	2.07%
Fees waived and/or expenses reimbursed ³	(0.03)%	(0.03)%
Total annual fund operating expenses after waiving fees and/or		
reimbursing Expenses ^{1,2,3}	2.29%	2.04%

- 1 The costs of investing in one or more equity-linked options purchased by the Fund directly (each, an "Option" and collectively, the "Options") is an indirect expense that is not included in the above fee table and is not reflected in the expense example. An Option's returns will be reduced and its losses increased by the operating expenses and management fees of the underlying trading program (as described under "Principal Investment Strategies") associated with the Option, which are the fees and expenses deducted by the counterparty in the calculation of the returns of the Option. Such fees are accrued daily within the Option and deducted from the Option's value daily. The total indirect costs of investing in Options is estimated to be 0.3125% for the current fiscal year.
- 2 The total annual fund operating expenses and net operating expenses after fee waiver and/or expense reimbursements do not correlate to the ratio of expenses to average net assets appearing in the financial highlights table, which reflects only the operating expenses of the Fund and does not include acquired fund fees and expenses.
- 3 The Fund's advisor has contractually agreed to waive its fees and/or pay for operating expenses of the Fund to ensure that total annual fund operating expenses (excluding any taxes, leverage interest, brokerage commissions, dividend and interest expenses on short sales, fees and expenses associated with instruments in other collective investment vehicles or derivative instruments (including, for example, options and swap fees and expenses), acquired fund fees and expenses (as determined in accordance with SEC Form N-1A), expenses incurred in connection with any merger or reorganization, and extraordinary expenses such as litigation expenses) do not exceed 2.24% and 1.99% of the average daily net assets of Investor Class shares and Class I shares of the Fund, respectively. This agreement is in effect through January 31, 2026, and it may be terminated before that date only by the Trust's Board of Trustees. The Fund's advisor is permitted to seek reimbursement from the Fund, subject to certain limitations, of fees waived

or payments made to the Fund for a period ending three years from the date of the waiver or payment. Any such reimbursement may be requested from the Fund if the reimbursement will not cause the Fund's annual expense ratio to exceed the lesser of (a) the expense limitation in effect at the time such fees were waived or payments made, or (b) the expense limitation in effect at the time of the reimbursement.

4 Investor Class Shares are currently not offered and expenses have been estimated for the current fiscal year.

Example

This example is intended to help you compare the cost of investing in the Fund with the cost of investing in other mutual funds. The example assumes that you invest \$10,000 in the Fund for the time periods indicated and then redeem all of your shares at the end of those periods. The example also assumes that your investment has a 5% return each year and that the Fund's operating expenses remain the same. The example reflects the Fund's contractual fee waiver and/or expense reimbursement only for the term of the contractual fee waiver and/or expense reimbursement.

Although your actual costs may be higher or lower, based on these assumptions your costs would be:

	One Year	Three Years	Five Years	Ten Years
Investor Class ¹ Shares	\$232	\$722	\$1,238	\$2,654
Class I Shares	\$207	\$646	\$1,111	\$2,398

1 Investor Class Shares are currently not offered and have been estimated for the current fiscal year.

Portfolio Turnover

The Fund pays transaction costs, such as commissions, when it buys and sells securities (or "turns over" its portfolio). A higher portfolio turnover may indicate higher transaction costs and may result in higher taxes when Fund shares are held in a taxable account. These costs, which are not reflected in annual fund operating expenses or in the example, affect the Fund's performance. During the most recent fiscal year, the Fund's portfolio turnover rate was 0% of the average value of its portfolio.

Principal Investment Strategies

Under normal market conditions, the Fund seeks to achieve its investment objective by investing in equity-linked call options or swaps that provide exposure to the ProfitScore Capital Management, Inc. ("ProfitScore") trading program (the "Trading Program"), which is designed to produce the returns of the ProfitScore Regime-Adaptive Long/Short Equity Index (the "Index"). The Index provides varying long and short exposure to U.S. equities and cash equivalents, in an effort to offer risk-adjusted performance greater than that of a portfolio equally distributed across U.S. equities and cash equivalents. Determining Index exposure and allocation is performed in two steps: first, determination of the market environment for U.S. equities (i.e., low volatility or high volatility), and second, capturing the short-term price changes (up and/or down) observed in the respective asset classes (i.e., U.S. equities and cash equivalents) that the Index tracks. Because the Fund cannot invest in the Index directly, the Fund utilizes options and/or swaps to generate returns that correspond directly to the returns of the Trading Program and, indirectly, the Index.

The Trading Program's (and therefore the Index's) investment strategy is based on the concept that equity market efficiency is negatively correlated with volatility. When volatility increases, market efficiency declines, and vice versa. The volatility state of the market determines alpha/beta opportunities. Historically, U.S. equity markets experience low levels of volatility approximately 55% of the time. Low volatility periods are commonly known as bull markets, when longer-term uptrends and the majority of market gains occur. The Index's U.S. equity exposure will attempt to systematically capture beta, which is the return generated from a portfolio that can be attributable to the overall market returns, during low volatility regimes. When volatility is elevated, the Index will adjust its U.S. equity exposure in an

attempt to generate alpha, which is a measure of the amount that an investment has returned in comparison to the market or benchmark. The overall goal of the Index is to minimize the effect of U.S. equity volatility on the Index while generating gains in bull or bear markets.

The options and swaps in which the Fund intends to invest are designed to produce returns similar to the Index. The Fund does not invest more than 25% of its net assets with any one option counterparty or swap contract counterparty, subject to compliance with rules under the Investment Company Act of 1940, as amended (the "1940 Act").

The Fund's advisor allocates the Fund's assets not invested in options or swaps or used as collateral for such investments in U.S. Government securities, such as bills, notes and bonds issued by the U.S. Treasury, and/or other fixed income securities that are rated investment grade by Standard & Poor's, a division of McGraw Hill Companies Inc. ("S&P") or Moody's Investors Service, Inc. ("Moody's"), or are of comparable quality at time or purchase, to generate income. The Fund may invest directly or indirectly in fixed income securities of any maturity. The Fund may also invest in exchange-traded funds ("ETFs") or money market funds in order to generate income.

The Fund is non-diversified, which means that it can invest a greater percentage of its assets in any one issuer than a diversified fund. Investing in fewer issuers makes the Fund more susceptible to financial, economic or market events impacting such issuers and may cause the Fund's share price to be more volatile than the share price of a diversified fund.

Principal Risks of Investing

Risk is inherent in all investing and you could lose money by investing in the Fund. A summary description of certain principal risks of investing in the Fund is set forth below. Before you decide whether to invest in the Fund, carefully consider these risk factors associated with investing in the Fund, which may cause investors to lose money. There can be no assurance that the Fund will achieve its investment objectives.

Market Risk. The market price of a security or instrument may decline, sometimes rapidly or unpredictably, due to general market conditions that are not specifically related to a particular company, such as real or perceived adverse economic, political or geopolitical conditions throughout the world, changes in the general outlook for corporate earnings, changes in interest or currency rates, or adverse investor sentiment generally. The market value of a security or instrument also may decline because of factors that affect a particular industry or industries, such as tariffs, labor shortages or increased production costs and competitive conditions within an industry. In addition, local, regional or global events such as war, acts of terrorism, international conflicts, trade disputes, supply chain disruptions, cybersecurity events, the spread of infectious illness or other public health issues, natural disasters or climate events, or other events could have a significant impact on a security or instrument. The increasing interconnectivity between global economies and financial markets increases the likelihood that events or conditions in one region or financial market may adversely impact issuers in a different country, region or financial market.

Equity Risk. The value of the equity securities held by the Fund may fall due to general market and economic conditions, perceptions regarding the industries in which the issuers of securities held by the Fund participate, or factors relating to specific companies in which the Fund invests.

Derivatives Risk. Derivatives include instruments and contracts that are based on and valued in relation to one or more underlying securities, financial benchmarks, indices, or other reference obligations or measures of value. Major types of derivatives include options, and swaps. Using derivatives exposes the Fund to additional or heightened risks, including leverage risk, liquidity risk, valuation risk, market risk, counterparty risk, and credit risk. Derivatives transactions can be highly illiquid and difficult to unwind or value, they can increase Fund volatility, and changes in the value of a derivative held by the Fund may not correlate with the value of the underlying instrument or the Fund's other investments. Many of the risks applicable to trading the instruments

underlying derivatives are also applicable to derivatives trading. However, derivatives are subject to additional risks such as operational risk, including settlement issues, and legal risk, including that underlying documentation is incomplete or ambiguous. For derivatives that are required to be cleared by a regulated clearinghouse, other risks may arise from the Fund's relationship with a brokerage firm through which it submits derivatives trades for clearing, including in some cases from other clearing customers of the brokerage firm.

- *Options Risk.* Purchasing and writing put and call options are highly specialized activities and entail greater than ordinary investment risks. The Fund may not fully benefit from or may lose money on an option if changes in its value do not correspond as anticipated to changes in the value of the underlying securities. If the Fund is not able to sell an option held in its portfolio, it would have to exercise the option to realize any profit and would incur transaction costs upon the purchase or sale of the underlying securities. Ownership of options involves the payment of premiums, which may adversely affect the Fund's performance.
- *Swaps.* The Fund may enter into swaps. A swap is a commitment between two parties to make or receive payments based on agreed upon terms, and whose value and payments are derived by changes in the value of an underlying financial instrument, such as an index or basket of securities. Swaps can take many different forms and are known by a variety of names. Total return swaps are contracts in which one party agrees to make periodic payments based on the change in market value of the underlying assets, which may include a specified security, basket of securities or security indexes during the specified period, in return for periodic payments based on a fixed or variable interest rate of the total return from other underlying assets. Depending on how they are used, swaps may increase or decrease the overall volatility of the Fund's portfolio. A significant factor in the performance of a swap is the change in the specific underlying financial instrument, such as the individual equity values, which, along with other factors, determines the amounts of payments due to and from the Fund.

Fixed Income Securities Risk. The prices of fixed income securities respond to economic developments, particularly interest rate changes, as well as to changes in an issuer's credit rating or market perceptions about the creditworthiness of an issuer. Generally fixed income securities decrease in value if interest rates rise and increase in value if interest rates fall, and longer-term and lower rated securities are more volatile than shorter-term and higher rated securities.

Interest Rate Risk. Generally fixed income securities decrease in value if interest rates rise and increase in value if interest rates fall, with longer-term securities being more sensitive than shorter-term securities. For example, the price of a security with a three-year duration would be expected to drop by approximately 3% in response to a 1% increase in interest rates. Generally, the longer the maturity and duration of a bond or fixed rate loan, the more sensitive it is to this risk. Falling interest rates also create the potential for a decline in the Fund's income. Changes in governmental policy, rising inflation rates, and general economic developments, among other factors, could cause interest rates to increase and could have a substantial and immediate effect on the values of the Fund's investments. In addition, a potential rise in interest rates may result in periods of volatility and increased redemptions that might require the Fund to liquidate portfolio securities at disadvantageous prices and times.

Leveraging Risk. Certain Fund transactions, such as entering into futures contracts, options, and short sales, may give rise to a form of leverage. Leverage can magnify the effects of changes in the value of the Fund's investments and make the Fund more volatile. Leverage creates a risk of loss of value on a larger pool of assets than the Fund would otherwise have had, potentially resulting in the loss of all assets. The Fund may also have to sell assets at inopportune times to satisfy its obligations in connection with such transactions.

Credit Risk. If an issuer or guarantor of a debt security held by the Fund or a counterparty to a financial contract with the Fund defaults or is downgraded or is perceived to be less creditworthy, or if the value of the assets underlying a security declines, the value of the Fund's portfolio will typically decline.

ETF Risk. Investing in an ETF will provide the Fund with exposure to the securities comprising the index on which the ETF is based and will expose the Fund to risks similar to those of investing directly in those securities. Shares of ETFs typically trade on securities exchanges and may at times trade at a premium or discount to their net asset values. In addition, an ETF may not replicate exactly the performance of the benchmark index it seeks to track for a number of reasons, including transaction costs incurred by the ETF, the temporary unavailability of certain index securities in the secondary market or discrepancies between the ETF and the index with respect to the weighting of securities or the number of securities held. Investing in ETFs, which are investment companies, involves duplication of advisory fees and certain other expenses. The Fund will pay brokerage commissions in connection with the purchase and sale of shares of ETFs.

Government-Sponsored Entities Risk. The Fund's investment in U.S. government obligations may include securities issued or guaranteed as to principal and interest by the U.S. government, or its agencies or instrumentalities. There can be no assurance that the U.S. government would provide financial support to its agencies or instrumentalities (including government-sponsored enterprises) when it is not obligated to do so.

Non-Diversification Risk. The Fund is classified as "non-diversified," which means the Fund may invest a larger percentage of its assets in the securities of a smaller number of issuers than a diversified fund. Investment in securities of a limited number of issuers exposes the Fund to greater market risk and potential losses than if its assets were diversified among the securities of a greater number of issuers.

Management and Strategy Risk. The value of your investment depends on the judgment of the Fund's Advisor about the quality, relative yield, value or market trends affecting a particular security, industry, sector or region, which may prove to be incorrect.

Cybersecurity Risk. Cybersecurity incidents may allow an unauthorized party to gain access to Fund assets, customer data (including private shareholder information), or proprietary information, or cause the Fund, the Advisor, and/or other service providers (including custodians, sub-custodians, transfer agents and financial intermediaries) to suffer data breaches, data corruption or loss of operational functionality. In an extreme case, a shareholder's ability to exchange or redeem Fund shares may be affected. Issuers of securities in which the Fund invests are also subject to cybersecurity risks, and the value of those securities could decline if the issuers experience cybersecurity incidents.

Recent Market Events. Periods of market volatility may occur in response to market events, public health emergencies, natural disasters or climate events, and other economic, political, and global macro factors. For example, in recent years the large expansion of government deficits and debt as a result of government actions to mitigate the effects of the COVID-19 pandemic and inflation have resulted in extreme volatility in the global economy and in global financial markets. In addition, military conflicts and wars, such as Russia's invasion of Ukraine and the war among Israel, Hamas and other militant groups in the Middle East, have increased tensions in Europe and the Middle East and have caused and could continue to cause market disruptions in the regions and globally. These and other similar events could be prolonged and could adversely affect the value and liquidity of the Fund's investments, impair the Fund's ability to satisfy redemption requests, and negatively impact the Fund's performance.

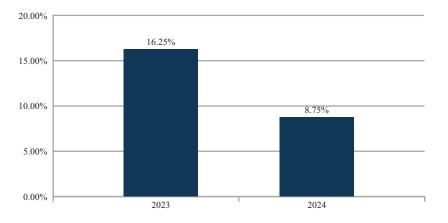
Performance

The bar chart and table below provide some indication of the risks of investing in the Fund by showing changes in the Fund's performance from year to year for Class I shares and by showing how the average annual total returns of each class of the Fund compare with the average annual total returns of the S&P 500 Index, a broad-based market index. Performance for classes other than those shown may vary from the performance shown to the extent the expenses for

those classes differ. Updated performance information is available at the Fund's website, www.axsinvestments.com, or by calling the Fund at 1-833-AXS-ALTS (1-833-297-2587). The Fund's past performance, before and after taxes, is not necessarily an indication of how the Fund will perform in the future.

Calendar-Year Total Return (before taxes) for Class I Shares

For each calendar year at Net Asset Value per share ("NAV")



Class I Shares		
Highest Calendar Quarter Return at NAV	8.75%	Quarter Ended December 31, 2023
Lowest Calendar Quarter Return at NAV	(3.69)%	Quarter Ended September 30, 2023

Average Annual Total Returns		Since Inception
(for Period Ended December 31, 2024)	One Year	(9/15/22)
Class I Shares Return Before Taxes	8.75%	7.35%
Class I Shares Return After Taxes on Distributions*	7.43%	6.48%
Class I Shares Return After Taxes on Distributions and Sale of Fund Shares*	5.58%	5.38%
S&P 500 Index** (reflects no deduction for fees, expenses or taxes)	25.02%	21.45%

* After-tax returns are calculated using the historical highest individual federal marginal income tax rates and do not reflect the impact of state and local taxes. Actual after-tax returns depend on an investor's tax situation and may differ from those shown. After-tax returns shown are not relevant to investors who hold their Fund shares through tax-deferred arrangements, such as 401(k) plans or individual retirement accounts. After-tax returns are shown for Class I Shares only and after-tax returns for classes other than Class I Shares will vary from returns shown for Class I Shares.

** The S&P 500 Index is a market capitalization-weighted index of 500 widely held common stocks. Investors cannot invest directly in an index.

Investment Advisor

AXS Investments LLC (the "Advisor") is the Fund's investment advisor.

Portfolio Managers

Parker Binion, Portfolio Manager, Chief of Compliance and Head of Investments of the Advisor, and Travis Trampe, Portfolio Manager of the Advisor, have been jointly and primarily responsible for the day-to-day management of the Fund's portfolio since its inception in September 2022.

Purchase and Sale of Fund Shares

To purchase shares of the Fund, you must invest at least the minimum amount. Currently, Investor Class shares are not available for purchase.

	To Open	To Add to
Minimum Investments	Your Account	Your Account
Investor Class Shares		
Direct Regular Accounts	\$2,500	\$500
Direct Retirement Accounts	\$2,500	\$500
Automatic Investment Plan	\$2,500	\$100
Gift Account For Minors	\$2,500	\$500
Class I Shares		
All Accounts	\$5,000	None

Fund shares are redeemable on any business day the New York Stock Exchange (the "NYSE") is open for business, by written request or by telephone.

Tax Information

The Fund's distributions are generally taxable, and will ordinarily be taxed as ordinary income, qualified dividend income or capital gains, unless you are investing through a tax-advantaged arrangement, such as a 401(k) plan or an individual retirement account. Shareholders investing through such tax-advantaged arrangements may be taxed later upon withdrawal of monies from those arrangements.

Payments to Broker-Dealers and Other Financial Intermediaries

If you purchase shares of the Fund through a broker-dealer or other financial intermediary (such as a bank), the Fund and its related companies may pay the intermediary for the sale of Fund shares and related services. These payments may create a conflict of interest by influencing the broker-dealer or other intermediary and your salesperson to recommend the Fund over another investment. Ask your salesperson or visit your financial intermediary's website for more information.

Investment Objective

The investment objective of the AXS Chesapeake Strategy Fund (the "Fund") is long-term capital appreciation.

Fees and Expenses of the Fund

This table describes the fees and expenses that you may pay if you buy, hold, and sell shares of the Fund. You may pay other fees, such as brokerage commissions and other fees to financial intermediaries, which are not reflected in the table and example below.

	Class I
	Shares
Shareholder Fees	
(fees paid directly from your investment)	
Maximum sales charge (load) imposed on purchases (as a percentage of offering price)	None
Maximum deferred sales charge (load) (as a percentage of the lesser of the value redeemed or the	
amount invested)	None
Wire fee	\$20
Overnight check delivery fee	\$25
Retirement account fees (annual maintenance fee)	\$15
Annual Fund Operating Expenses	
(expenses that you pay each year as a percentage of the value of your investment)	
Management fees ¹	1.45%
Distribution and service (Rule 12b-1) fees	None
Other expenses	0.83%
Total annual fund operating expenses ^{2,3}	2.28%
Fees waived and/or expenses reimbursed	(0.43)%
Total annual fund operating expenses after waiving fees and/or reimbursing expenses ^{3,4}	1.85%

- 1 The Fund's "Management Fees" include a management fee paid to the advisor by the Fund's consolidated wholly-owned subsidiary ("Subsidiary") at the annual rate of 1.45% of the Subsidiary's average daily net assets. The advisor has contractually agreed, for so long as the Fund invests in the Subsidiary, to waive a portion of the management fee it receives from the Fund in an amount equal to the management fee paid to the advisor by the Subsidiary, with no right to recoupment. This undertaking may not be terminated by the advisor as long as the investment advisory agreement between the Subsidiary and the advisor is in place unless the advisor obtains the prior approval of the Trust's Board of Trustees.
- 2 The total annual fund operating expenses and net operating expenses after fee waiver and/or expense reimbursements do not correlate to the ratio of expenses to average net assets appearing in the financial highlights table, which reflects only the operating expenses of the Fund and does not include acquired fund fees and expenses.
- 3 The Fund's advisor has contractually agreed to waive its fees and/or pay for operating expenses of the Fund to ensure that total annual fund operating expenses (excluding, as applicable, taxes, leverage interest, brokerage commissions, dividend and interest expenses on short sales, acquired fund fees and expenses (as determined in accordance with Form N-1A)), expenses incurred in connection with any merger or reorganization, and extraordinary expenses (such as litigation expenses) do not exceed 1.85% of the average daily net assets of Class I shares of the Fund. This agreement is effective through January 31, 2026, and it may be terminated before that date only by Trust's Board of Trustees. The advisor is permitted to seek reimbursement from the Fund, subject to certain limitations, of fees waived or payments made by the advisor to the Fund for a period ending three years after the date of the waiver or payment. Such reimbursement may be requested from the Fund if the reimbursement will not cause the Fund's annual expense ratio to exceed the lesser of (a) the expense limitation in effect at the time such fees were waived or

payments made, or (b) the expense limitation in effect at the time of the reimbursement. Reimbursements of fees waived or payments made will be made on a "first in, first out" basis so that the oldest fees waived or payments are satisfied first.

Example

This example is intended to help you compare the cost of investing in the Fund with the cost of investing in other mutual funds. The example assumes that you invest \$100,000 (initial investment minimum) in Class I shares of the Fund for the time periods indicated and then redeem all of your shares at the end of those periods. The example also assumes that your investment has a 5% return each year and that the Fund's operating expenses remain the same. The example reflects the Fund's contractual fee waiver and/or expense reimbursement only for the term of the contractual fee waiver and/or expense reimbursement.

Although your actual costs may be higher or lower, based on these assumptions your costs would be:

	One Year	Three Years	Five Years	Ten Years
Class I Shares	\$188	\$671	\$1,181	\$2,582

Portfolio Turnover

The Fund pays transaction costs, such as commissions, when it buys and sells securities (or "turns over" its portfolio). A higher portfolio turnover may indicate higher transaction costs and may result in higher taxes when Fund shares are held in a taxable account. These costs, which are not reflected in annual fund operating expenses or in the example, affect the Fund's performance. During the most recent fiscal year, the Fund's portfolio turnover rate was 0% of the average value of its portfolio.

Principal Investment Strategies

The Fund pursues its investment objective by making a combination of investments (i) directly in an actively managed fixed-income portfolio (typically U.S. Treasuries and other short-term U.S. government obligations) comprised of cash, cash equivalents, securities issued by the U.S. government with one year or less term to maturity and money market funds (the "Fixed Income Portfolio") and (ii) directly or indirectly in a diversified portfolio of futures contracts and futures-related instruments such as forwards and swaps in broadly diversified global (i.e., U.S. and non-U.S., including emerging markets) markets across a wide range of asset classes, including equities, fixed income, currencies and commodities, utilizing a portfolio of futures, forwards, options, spot contracts and swaps (the "Futures Portfolio"). The Fund either invests directly in those instruments, or indirectly by investing via a swap or via its wholly-owned subsidiary organized in the Cayman Islands (the "Subsidiary") which may then invest in such assets directly or indirectly.

Chesapeake Capital Corporation ("Chesapeake" or the "Sub-Advisor") manages the Futures Portfolio and the Subsidiary's Futures Portfolio by applying the Chesapeake Program. The Chesapeake Program is a long-term *trend following* (a strategy that generally seeks to identify the general direction of one or more global market segments (either up or down) using indicators such as current market prices and moving average prices, and buy or sell investments based on the assessment of these trade signals as determined before a trade is made) program that utilizes trading systems across a broadly diversified set of markets with a systematic trading (a trading strategy that employs computer-driven, mathematical models to identify when to buy or sell an instrument according to rules determined before a trade is made, generally with little or no human intervention once a mathematical formula has been entered) approach, focusing on capital preservation while attempting to provide positive annual returns. Chesapeake analyzes markets, including price movement, market volatility, open interest (the total number of contracts long or short in a delivery month or market that has been entered into and not yet liquidated by an offsetting transaction or fulfilled by delivery), and volume, as a means of predicting market opportunity and discovering any repeating patterns in past historical prices. The scope of markets that may be accessed includes stock indices, single stock futures, interest rates, currencies, and commodities. The Chesapeake Program may also invest directly in long and short positions of U.S. and non-U.S. equity securities as part of its broader trend following program. The direct investments in equity securities will typically not exceed 30% of the Fund's total assets.

The Fund may make some or all of its investments in the Futures Portfolio through the Subsidiary. Applicable federal tax requirements generally limit the degree to which the Fund may invest in the Subsidiary to an amount not exceeding 25% of its total assets at each quarter end of the Fund's fiscal year. Generally, the Subsidiary will primarily invest directly or indirectly in commodity futures, but it may also invest in swaps, financial futures, foreign exchange currency forwards, U.S. government securities, money market funds, and/or other investments intended to serve as margin or collateral for the Subsidiary's derivative positions. Through investing in the Subsidiary, the Fund will, among other things, be able to gain exposure to the commodities markets within the limitations of the federal tax laws, rules and regulations that apply to regulated investment companies. To the extent they are applicable to the investment activities of the Subsidiary, the Subsidiary will be subject to the same investment restrictions and limitations, and follow the same compliance policies and procedures, as the Fund. Unlike the Fund, the Subsidiary may invest without limitation in commodity-linked derivative instruments (including commodity futures), however, the Subsidiary will comply with the same asset coverage requirements imposed by the Investment Company Act of 1940, as amended (the "1940 Act") with respect to its investments in commodity-linked derivatives (including commodity futures) that are applicable to the Fund's transactions in derivatives. Unlike the Fund, the Subsidiary will not seek to qualify as a regulated investment company under Sub-chapter M of the Internal Revenue Code of 1986, as amended (the "Code"). The Fund is the sole shareholder of the Subsidiary and does not expect shares of the Subsidiary to be offered or sold to other investors.

The Fund's returns will be derived principally from changes in the value of securities and derivatives of securities held in the Fund's portfolio (including its investment in the Subsidiary), and the Fund's assets will consist principally of securities. The Sub-Advisor may engage in frequent buying and selling of portfolio holdings to achieve the Fund's investment objective.

Principal Risks of Investing

Risk is inherent in all investing and you could lose money by investing in the Fund. A summary description of certain principal risks of investing in the Fund is set forth below. Before you decide whether to invest in the Fund, carefully consider these risk factors associated with investing in the Fund, which may cause investors to lose money. There can be no assurance that the Fund will achieve its investment objective.

Market Risk. The market price of a security or instrument may decline, sometimes rapidly or unpredictably, due to general market conditions that are not specifically related to a particular company, such as real or perceived adverse economic, political or geopolitical conditions throughout the world, changes in the general outlook for corporate earnings, changes in interest or currency rates, or adverse investor sentiment generally. The market value of a security or instrument also may decline because of factors that affect a particular industry or industries, such as tariffs, labor shortages or increased production costs and competitive conditions within an industry. In addition, local, regional or global events such as war, acts of terrorism, international conflicts, trade disputes, supply chain disruptions, cybersecurity events, the spread of infectious illness or other public health issues, natural disasters or climate events, or other events could have a significant impact on a security or instrument. The increasing interconnectivity between global economies and financial markets increases the likelihood that events or conditions in one region or financial market may adversely impact issuers in a different country, region or financial market.

Sub-Advisor Strategy Risk. The performance of the Fund's Futures Portfolio depends primarily on the ability of the Sub-Advisor to anticipate price movements in the relevant markets and underlying derivative instruments and futures and forward contracts. Such price movements may be volatile and may be influenced by, among other things:

- changes in interest rates;
- governmental, agricultural, trade, fiscal, monetary and exchange control programs and policies;
- weather and climate conditions;
- natural disasters, such as hurricanes;
- changing supply and demand relationships;

- changes in balances of payments and trade;
- U.S. and international rates of inflation and deflation;
- currency devaluations and revaluations;
- U.S. and international political and economic events; and
- changes in philosophies and emotions of various market participants.

The Sub-Advisor's investment process may not take all of these factors into account. The successful use of futures contracts and other derivatives draws upon the Sub-Advisor's skill and experience with respect to such instruments and are subject to special risk considerations.

The trading decisions of the Sub-Advisor are based in part on mathematical models, which are implemented as automated computer algorithms that the Sub-Advisor has developed over time. The successful operation of the automated computer algorithms on which the Sub-Advisor's trading decisions are based is reliant upon the Sub-Advisor's information technology systems and its ability to ensure those systems remain operational and that appropriate disaster recovery procedures are in place. Further, as market dynamics shift over time, a previously highly successful model may become outdated, perhaps without the Sub-Advisor recognizing that fact before substantial losses are incurred. There can be no assurance that the Sub-Advisor will be successful in maintaining effective mathematical models and automated computer algorithms.

There is no assurance that the Fund's investment in a derivative instrument with leveraged exposure to certain investments and markets will enable the Fund to achieve its investment objective.

Derivatives Risk. Derivatives include instruments and contracts that are based on and valued in relation to one or more underlying securities, financial benchmarks, indices, or other reference obligations or measures of value. Major types of derivatives include futures, options, swaps and forward contracts. Using derivatives exposes the Fund to additional or heightened risks, including leverage risk, liquidity risk, valuation risk, market risk, counterparty risk, and credit risk. Derivatives transactions can be highly illiquid and difficult to unwind or value, they can increase Fund volatility, and changes in the value of a derivative held by the Fund may not correlate with the value of the underlying instrument or the Fund's other investments. Many of the risks applicable to trading the instruments underlying derivatives are also applicable to derivatives trading. However, derivatives are subject to additional risks such as operational risk, including settlement issues, and legal risk, including that underlying documentation is incomplete or ambiguous. For derivatives that are required to be cleared by a regulated clearinghouse, other risks may arise from the Fund's relationship with a brokerage firm through which it submits derivatives trades for clearing, including in some cases from other clearing customers of the brokerage firm.

Counterparty Risk. The derivative contracts entered into by the Fund and the Subsidiary may be privately negotiated in the over-the-counter market. These contracts also involve exposure to credit risk, since contract performance depends in part on the financial condition of the counterparty. Relying on a counterparty exposes the Fund to the risk that a counterparty will not settle a transaction in accordance with its terms and conditions because of a dispute over the terms of the contract (whether or not bona fide) or because of a credit or liquidity problem, thus causing the Fund to suffer a loss. If a counterparty defaults on its payment obligations to the Fund, this default will cause the value of an investment in the Fund to decrease. In addition, to the extent the Fund deals with a limited number of counterparties, it will be more susceptible to the credit risks associated with those counterparties. The Fund is neither restricted from dealing with any particular counterparty nor from concentrating any or all of its transactions with one counterparty. The ability of the Fund to transact business with any one or number of counterparties and the absence of a regulated market to facilitate settlement may increase the potential for losses by the Fund.

Commodities Risk. Exposure to the commodities markets (including financial futures markets) through investments in futures may subject the Fund to greater volatility than investments in traditional securities. Prices of commodities and related contracts may fluctuate significantly over short periods for a variety of reasons, including changes in interest rates, supply and demand relationships and balances of payments and trade; weather and natural disasters; and governmental, agricultural, trade, fiscal, monetary and exchange control programs and policies. The commodity markets are subject to temporary distortions and other disruptions. U.S. futures exchanges and some foreign exchanges have regulations that limit the amount of fluctuation in futures contract prices which may occur during a single business day and the size of contract positions taken. Limit prices have the effect of precluding trading in a particular contract or forcing the liquidation of contracts at disadvantageous times or prices.

Volatility Risk. The Fund may have investments that appreciate or decrease significantly in value over short periods of time. This may cause the Fund's NAV per share to experience significant increases or declines in value over short periods of time. The Fund's NAV is expected over short-term periods to be volatile because of the significant use of direct and indirect investments that have a leveraging effect. Volatility is a statistical measurement of the magnitude of up and down asset price fluctuations over time. Rapid and dramatic price swings will result in high volatility. The Fund's returns are expected to be volatile; however, the actual or realized volatility level for longer or shorter periods may be materially higher or lower depending on market conditions and investors may suffer a significant and possibly a complete loss on their investment in the Fund.

Short Sales Risk. In connection with a short sale of a security or other instrument, the Fund is subject to the risk that instead of declining, the price of the security or other instrument sold short will rise. If the price of the security or other instrument sold short increases between the date of the short sale and the date on which the Fund replaces the security or other instrument borrowed to make the short sale, the Fund will experience a loss, which is theoretically unlimited since there is a theoretically unlimited potential for the market price of a security or other instrument sold short to increase. Shorting options or futures may have an imperfect correlation to the assets held by the Fund and may not adequately protect against losses in or may result in greater losses for the Fund's portfolio.

Subsidiary Risk. By investing in the Subsidiary, the Fund will be indirectly exposed to the risks associated with the Subsidiary's investments. The Subsidiary is not registered under the 1940 Act and, unless otherwise noted in this Prospectus, is not itself subject to all of the investor protections of the 1940 Act. Changes in the laws of the United States, the U.S. states or the Cayman Islands, under which the Fund and Subsidiary are organized and operated, as applicable, could prevent the Fund or the Subsidiary from operating as described in this Prospectus and could negatively affect the Fund and its shareholders.

Tax Risk. To qualify for the tax treatment available to regulated investment companies under the Code, the Fund must derive at least 90% of its gross income for each taxable year from sources treated as "qualifying income." Income derived from direct investments in commodities is not "qualifying income." In addition, the Internal Revenue Service (the "IRS") has issued a revenue ruling concluding that income and gains from certain commodity-linked derivatives does not constitute "qualifying income." Investment through the Subsidiary is expected to allow the Fund to gain exposure to the commodity markets within the limitations of the federal tax law requirements applicable to regulated investment companies. The tax treatment of the Fund's investment in the Subsidiary could nevertheless be adversely affected by future legislation or Treasury regulations.

Investment through the Subsidiary may affect the timing and character of income and gain recognized by the Fund, and of distributions to shareholders. For example, the tax treatment of any gains/losses from trading in 1256 futures contracts, such as exchange-traded commodity futures contracts, are generally taxed 60% as long-term capital gains/losses and 40% short term capital gains/losses. However, because the Subsidiary is a "controlled foreign corporation" for tax purposes, any income or gain recognized in respect of its investments in 1256 futures contracts will be passed through to the Fund as ordinary income, and distributions attributable to such income and gains will generally be taxable to shareholders as ordinary income.

Credit Risk. If an issuer or guarantor of a debt security held by the Fund or a counterparty to a financial contract with the Fund defaults or is downgraded or is perceived to be less creditworthy, or if the value of the assets underlying a security declines, the value of the Fund's portfolio will typically decline.

Currency Risk. The values of investments in securities denominated in foreign currencies increase or decrease as the rates of exchange between those currencies and the U.S. dollar change. Currency conversion costs and currency fluctuations could erase investment gains or add to investment losses. Currency exchange rates can be volatile and are affected by factors such as general economic conditions, the actions of the United States and foreign governments or central banks, the imposition of currency controls, and speculation.

Equity Risk. The value of the equity securities held by the Fund may fall due to general market and economic conditions, perceptions regarding the industries in which the issuers of securities held by the Fund participate, or factors relating to specific companies in which the Fund invests.

Fixed Income Securities Risk. The prices of fixed income securities respond to economic developments, particularly interest rate changes, as well as to changes in an issuer's credit rating or market perceptions about the creditworthiness of an issuer. Generally fixed income securities decrease in value if interest rates rise and increase in value if interest rates fall, and longer-term and lower rated securities are more volatile than shorter-term and higher rated securities.

Foreign Investment Risk. The prices of foreign securities may be more volatile than the prices of securities of U.S. issuers because of economic and social conditions abroad, political developments, and changes in the regulatory environments of foreign countries. Changes in exchange rates and interest rates, and the imposition of sanctions, confiscations, trade restrictions (including tariffs) and other government restrictions by the United States and/or other governments may adversely affect the values of the Fund's foreign investments. Foreign companies are generally subject to different legal and accounting standards than U.S. companies, and foreign financial intermediaries may be subject to less supervision and regulation than U.S. financial firms.

Emerging Markets Risk. Many of the risks with respect to foreign investments are more pronounced for investments in issuers in developing or emerging market countries. Emerging market countries tend to have more government exchange controls, more volatile interest and currency exchange rates, less market regulation, and less developed and less stable economic, political and legal systems than those of more developed countries. There may be less publicly available and reliable information about issuers in emerging markets than is available about issuers in more developed markets. In addition, emerging market countries may experience high levels of inflation and may have less liquid securities markets and less efficient trading and settlement systems.

Government Intervention and Regulatory Changes Risk. In response to the global financial crisis that began in 2007, which caused a significant decline in the value and liquidity of many securities and unprecedented volatility in the markets, the U.S. government and the Federal Reserve, as well as certain foreign governments and their central banks took steps to support financial markets, including by keeping interest rates low. Similar steps were taken again in 2020 in an effort to support the economy during the coronavirus pandemic. In 2022, the Federal Reserve began to unwind its balance sheet by not replacing existing bond holdings as they mature ("Quantitative Tightening"). Also in 2022, the Federal Reserve began raising the federal funds rate in an effort to fight inflation. Government interventions such as those described above may not work as intended, particularly if the efforts are perceived by investors as being unlikely to achieve the desired results. In addition, legal and regulatory changes could occur that may adversely affect the Fund, its investments, and its ability to pursue its investment strategies and/or increase the costs of implementing such strategies. For example, the regulation of derivatives markets has increased over the past several years, and additional future regulation of the derivatives markets may make derivatives more costly, may limit the availability or reduce the liquidity of derivatives, or may otherwise adversely affect the value or performance of derivatives. Any such adverse future developments could impair the effectiveness or raise the costs of the Fund's derivative transactions, impede the employment of the Fund's derivatives strategies, or adversely affect the Fund's performance. The Fund also may be adversely affected by changes in the enforcement or interpretation of existing statutes and rules by governmental regulatory authorities or self-regulatory organizations.

Leveraging Risk. Certain Fund transactions, such as entering into futures contracts, options and short sales, may give rise to a form of leverage. Leverage can magnify the effects of changes in the value of the Fund's investments and make the Fund more volatile. Leverage creates a risk of loss of value on a larger pool of assets than the Fund would otherwise have had, potentially resulting in the loss of all assets. The Fund may also have to sell assets at inopportune times to satisfy its obligations in connection with such transactions.

Liquidity Risk. The Fund may not be able to sell some or all of the investments that it holds due to a lack of demand in the marketplace or other factors such as market turmoil, or if the Fund is forced to sell an illiquid asset to meet redemption requests or other cash needs it may only be able to sell those investments at a loss. In addition, the reduction in dealer market-making capacity in the fixed income markets that has occurred in recent years has the potential to decrease the liquidity of the Fund's investments. Illiquid assets may also be difficult to value.

Management and Strategy Risk. The value of your investment depends on the judgment of the Fund's Sub-Advisor about the quality, relative yield, value or market trends affecting a particular security, industry, sector or region, which may prove to be incorrect.

Cybersecurity Risk. Cybersecurity incidents may allow an unauthorized party to gain access to Fund assets, customer data (including private shareholder information), or proprietary information, or cause the Fund, the Advisor, the Sub-Advisor and/or other service providers (including custodians, sub-custodians, transfer agents and financial intermediaries) to suffer data breaches, data corruption or loss of operational functionality. In an extreme case, a shareholder's ability to exchange or redeem Fund shares may be affected. Issuers of securities in which the Fund invests are also subject to cybersecurity risks, and the value of those securities could decline if the issuers experience cybersecurity incidents.

Recent Market Events. Periods of market volatility may occur in response to market events, public health emergencies, natural disasters or climate events, and other economic, political, and global macro factors. For example, in recent years the large expansion of government deficits and debt as a result of government actions to mitigate the effects of the COVID-19 pandemic and inflation have resulted in extreme volatility in the global economy and in global financial markets. In addition, military conflicts and wars, such as Russia's invasion of Ukraine and the war among Israel, Hamas and other militant groups in the Middle East, have increased tensions in Europe and the Middle East and have caused and could continue to cause market disruptions in the regions and globally. These and other similar events could be prolonged and could adversely affect the value and liquidity of the Fund's investments, impair the Fund's ability to satisfy redemption requests, and negatively impact the Fund's performance.

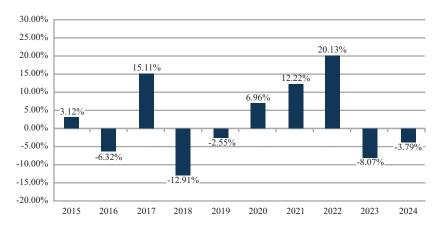
Performance

The bar chart and table below provide some indication of the risks of investing in the Fund by showing changes in the Fund's performance from year to year for Class I shares and by showing how the average annual total returns of each class of the Fund compare with the average annual total returns of the Bloomberg U.S. Aggregate Bond Index, a broad-based market index, and the SG Trend Index. Updated performance information is available at the Fund's website, www.axsinvestments.com or by calling the Fund at 1-833-AXS-ALTS (1-833-297-2587). The Fund's past performance, before and after taxes, is not necessarily an indication of how the Fund will perform in the future.

The Fund acquired the assets and liabilities of the Equinox Chesapeake Strategy Fund, a series of Equinox Funds Trust (the "Predecessor Fund"), following the reorganization of the Predecessor Fund on November 8, 2019. As a result of the reorganization, the Fund is the accounting successor of the Predecessor Fund. Performance results shown in the bar chart and the performance table below for the periods prior to the reorganization reflect the performance of the Predecessor Fund.

Calendar-Year Total Return (before taxes) for Class I Shares

For each calendar year at NAV



Class I Shares		
Highest Calendar Quarter Return at NAV	18.35%	Quarter Ended 3/31/2015
Lowest Calendar Quarter Return at NAV	(11.80)%	Quarter Ended 12/31/2018

Average Annual Total Returns			
(for periods ended December 31, 2024)	One Year	Five Years	Ten Years
Class I – Return Before Taxes	(3.79)%	4.98%	1.87%
Class I – Return After Taxes on Distributions ¹	(4.03)%	3.15%	0.77%
Class I – Return After Taxes on Distributions and Sale of Fund Shares ¹	(2.24)%	3.07%	0.98%
Bloomberg U.S. Aggregate Bond Index ² (reflects no deductions for fees,			
expenses or taxes)	1.25%	(0.33)%	1.35%
SG Trend Index ³ (reflects no deductions for fees, expenses or taxes)	2.64%	7.75%	3.41%

- 1 After-tax returns are calculated using the historical highest individual federal marginal income tax rates and do not reflect the impact of state and local taxes. Actual after-tax returns depend on an investor's tax situation and may differ from those shown. After-tax returns shown are not relevant to investors who hold their Fund shares through tax-deferred arrangements, such as 401(k) plans or individual retirement accounts.
- 2 The Bloomberg U.S. Aggregate Bond Index is an unmanaged index comprised of U.S. investment grade, fixed rate bond market securities, including government, government agency, corporate and mortgage-backed securities between one and ten years. Investors cannot invest directly in an index.
- 3 The SG Trend Index represents the total returns of a collection of Commodity Trading Advisors (CTAs) that trade a variety of asset classes such as bonds, stocks, currencies and commodities using strategies that track trends. The index is frequently used to assess the profitability and effectiveness of trend-following tactics in the financial markets.

Investment Advisor

AXS Investments LLC (the "Advisor") is the Fund's investment advisor.

Sub-Advisor

Chesapeake Capital Corporation is the Fund's sub-advisor.

Portfolio Managers

The Sub-Advisor's portfolio management team is comprised of Jerry Parker, Chairman of the Board of Directors and Chief Executive Officer of Chesapeake, and Michael L. Ivie, Director of Research. Mr. Parker and Mr. Ivie have been responsible for the daily management of the Fund's portfolio since November 2019 and the Predecessor Fund's portfolio since 2017.

Purchase and Sale of Fund Shares

To purchase shares of the Fund, you must invest at least the minimum amount.

Minimum Investments	To Open Your Account	To Add to Your Account
Class I Shares		
All Accounts	\$5,000	None

Fund shares are redeemable on any business day the New York Stock Exchange (the "NYSE") is open for business, by written request or by telephone.

Tax Information

The Fund's distributions are generally taxable, and will ordinarily be taxed as ordinary income, qualified dividend income or capital gains, unless you are investing through a tax-advantaged arrangement, such as a 401(k) plan or an individual retirement account. Shareholders investing through such tax-advantaged arrangements may be taxed later upon withdrawal of monies from those arrangements.

Payments to Broker-Dealers and Other Financial Intermediaries

If you purchase shares of the Fund through a broker-dealer or other financial intermediary (such as a bank), the Fund and its related companies may pay the intermediary for the sale of Fund shares and related services. These payments may create a conflict of interest by influencing the broker-dealer or other intermediary and your salesperson to recommend the Fund over another investment. Ask your salesperson or visit your financial intermediary's website for more information.

Investment Objective

The investment objective of the AXS Dynamic Opportunity Fund (the "Fund") is to seek long-term capital appreciation with a short-term focus on capital preservation.

Fees and Expenses of the Fund

This table describes the fees and expenses that you may pay if you buy, hold, and sell shares of the Fund. You may pay other fees, such as brokerage commissions and other fees to financial intermediaries, which are not reflected in the table and example below.

	Class I
	Shares
Shareholder Fees	
(fees paid directly from your investment)	
Maximum sales charge (load) imposed on purchases (as a percentage of offering price)	None
Redemption fee if redeemed within 30 days of purchase (as a percentage of amount redeemed)	1.00%
Wire fee	\$20
Overnight check delivery fee	\$25
Retirement account fees (annual maintenance fee)	\$15
Annual Fund Operating Expenses	
(expenses that you pay each year as a percentage of the value of your investment)	
Management fees	1.25%
Distribution and service (Rule 12b-1) fees	None
Other expenses	0.62%
Acquired fund fees and expenses ¹	0.17%
Total annual fund operating expenses ²	2.04%
Fees waived and/or expenses reimbursed ³	(0.08)%
Total annual fund operating expenses after waiving fees and/or reimbursing expenses ²	1.96%

- 1 The total annual fund operating expenses and net operating expenses after fee waiver and/or expense reimbursements do not correlate to the ratio of expenses to average net assets appearing in the financial highlights table, which reflects only the operating expenses of the Fund and does not include acquired fund fees and expenses.
- 2 The Fund's advisor has contractually agreed to waive its fees and/or pay for operating expenses of the Fund to ensure that total annual fund operating expenses (excluding any taxes, leverage interest, brokerage commissions, dividend and interest expenses on short sales, acquired fund fees and expenses (as determined in accordance with SEC Form N-1A), expenses incurred in connection with any merger or reorganization, and extraordinary expenses such as litigation expenses) do not exceed 2.15% of the average daily net assets of Class I shares of the Fund. This agreement is in effect through January 31, 2026, and it may be terminated before that date only by the Trust's Board of Trustees. The Fund's advisor is permitted to seek reimbursement from the Fund, subject to certain limitations, of fees waived or payments made by the advisor to the Fund for a period ending three years after the date of the waiver or payment. Such reimbursement may be requested from the Fund if the reimbursement will not cause the Fund's annual expense ratio to exceed the lesser of (a) the expense limitation in effect at the time of the reimbursement. Reimbursements of fees waived or payments made, or (b) the expense limitation in effect at the time of the reimbursement. Reimbursements of fees waived or payments made will be made on a "first in, first out" basis so that the oldest fees waived or payments are satisfied first.
- 3 In addition, the advisor has voluntarily agreed to waive its advisory fee payable by the Dynamic Opportunity Fund equal to the amount of the advisory fee payable on the Fund's assets invested in the Adaptive Plus Fund and Tradr 2X Long Triple Q Monthly ETF. For the year ended September 30, 2024, the amount of advisory fee waived is reported under "Affiliated fund fee waived" on the Statements of Operations.

Example

This example is intended to help you compare the cost of investing in the Fund with the cost of investing in other mutual funds. The example assumes that you invest \$10,000 Class I shares of the Fund for the time periods indicated and then redeem all of your shares at the end of those periods. The example also assumes that your investment has a 5% return each year and that the Fund's operating expenses remain the same.

Although your actual costs may be higher or lower, based on these assumptions your costs would be:

	One Year	Three Years	Five Years	Ten Years
Class I Shares	\$199	\$632	\$1,091	\$2,363

Portfolio Turnover

The Fund pays transaction costs, such as commissions, when it buys and sells securities (or "turns over" its portfolio). A higher portfolio turnover may indicate higher transaction costs and may result in higher taxes when Fund shares are held in a taxable account. These costs, which are not reflected in annual fund operating expenses or in the example, affect the Fund's performance. During the most recent fiscal year, the Fund's portfolio turnover rate was 577% of the average value of its portfolio.

Principal Investment Strategies

Under normal market conditions, the Fund seeks to achieve its investment objective by investing in domestic and foreign (including emerging markets) equity securities of any market capitalization. The Fund may also take long or short positions in index exchange traded funds ("ETFs") to hedge the Fund's equity portfolio.

The Fund's advisor, AXS Investments, LLC (the "Advisor"), selects equity securities for the Fund that are experiencing meaningful breakouts. A "breakout" is a significant movement that involves a combination of price and trading volume in a given security. The Advisor further screens these breakout candidates to ensure they meet certain fundamental and technical criteria as determined by the Advisor such as earnings per share growth, revenue growth, and upward revisions of estimates and profitability of the issuers of the securities. The Advisor intends to sell a security when its price drops a certain percentage from its purchase price ("stop-loss"), or if the price drops below a key technical level (such as the 50-day moving price average for the security) in combination with a rise in trading volume. The Fund has no set holding period for any security and actively trades its portfolio investments, which may result in a high portfolio turnover rate.

The Fund's investment strategies for short positions can include: (1) selling short an ETF or other security that tracks a broad or narrow market index, in hopes of buying the security at a future date at a lower price; (2) selling short common stocks; (3) buying a put option on an ETF or other security that tracks a broad or narrow market index; (4) buying an ETF or other security that is designed to appreciate in value when the value of a broad or narrow market index declines; (5) selling a covered call option on a security that the Fund owns for the duration of the option period; and (6) holding a short position in an ETF or other security that tracks a broad or narrow market index and adding to the Fund's long positions in particular stocks by a corresponding amount.

The use of short positions or "hedges" is designed to adjust the overall net exposure of the portfolio to limit the Fund's downside exposure to declines in the overall market. A fund's net exposure is the percentage of assets invested in long positions minus the percentage of assets invested in short positions ("hedges"). The net long exposure of the Fund can fluctuate anywhere between 0% long and 100% long. For example, if the Fund is 50% invested in long positions while simultaneously being 50% invested in hedges, the net long exposure would equal zero percent. The Advisor monitors numerous broad market indexes and several key moving averages and intends to close short positions as select market indexes rise above certain moving averages as identified by the Advisor.

Principal Risks of Investing

Risk is inherent in all investing and you could lose money by investing in the Fund. A summary description of certain principal risks of investing in the Fund is set forth below. Before you decide whether to invest in the Fund, carefully consider these risk factors associated with investing in the Fund, which may cause investors to lose money. There can be no assurance that the Fund will achieve its investment objective.

Market Risk. The market price of a security or instrument may decline, sometimes rapidly or unpredictably, due to general market conditions that are not specifically related to a particular company, such as real or perceived adverse economic, political or geopolitical conditions throughout the world, changes in the general outlook for corporate earnings, changes in interest or currency rates, or adverse investor sentiment generally. The market value of a security or instrument also may decline because of factors that affect a particular industry or industries, such as tariffs, labor shortages or increased production costs and competitive conditions within an industry. In addition, local, regional or global events such as war, acts of terrorism, international conflicts, trade disputes, supply chain disruptions, cybersecurity events, the spread of infectious illness or other public health issues, natural disasters or climate events or other events could have a significant impact on a security or instrument. The increasing interconnectivity between global economies and financial markets increases the likelihood that events or conditions in one region or financial market may adversely impact issuers in a different country, region or financial market.

Equity Risk. The value of the equity securities held by the Fund may fall due to general market and economic conditions, perceptions regarding the industries in which the issuers of securities held by the Fund participate, or factors relating to specific companies in which the Fund invests.

ETF Risk. Investing in an ETF will provide the Fund with exposure to the securities comprising the index on which the ETF is based and will expose the Fund to risks similar to those of investing directly in those securities. Shares of ETFs typically trade on securities exchanges and may at times trade at a premium or discount to their net asset values. In addition, an ETF may not replicate exactly the performance of the benchmark index it seeks to track for a number of reasons, including transaction costs incurred by the ETF, the temporary unavailability of certain index securities in the secondary market or discrepancies between the ETF and the index with respect to the weighting of securities or the number of securities held. Investing in ETFs, which are investment companies, involves duplication of advisory fees and certain other expenses. The Fund will pay brokerage commissions in connection with the purchase and sale of shares of ETFs.

Foreign Investment Risk. The prices of foreign securities may be more volatile than the prices of securities of U.S. issuers because of economic and social conditions abroad, political developments, and changes in the regulatory environments of foreign countries. Changes in exchange rates and interest rates, and the imposition of sanctions, confiscations, trade restrictions (including tariffs) and other government restrictions by the United States and/or other governments may adversely affect the values of the Fund's foreign investments. Foreign companies are generally subject to different legal and accounting standards than U.S. companies, and foreign financial intermediaries may be subject to less supervision and regulation than U.S. financial firms.

Emerging Markets Risk. Many of the risks with respect to foreign investments are more pronounced for investments in issuers in developing or emerging market countries. Emerging market countries tend to have more government exchange controls, more volatile interest and currency exchange rates, less market regulation, and less developed and less stable economic, political and legal systems than those of more developed countries. There may be less publicly available and reliable information about issuers in emerging markets than is available about issuers in more developed markets. In addition, emerging market countries may experience high levels of inflation and may have less liquid securities markets and less efficient trading and settlement systems.

Currency Risk. If the Fund invests in securities that trade in, and receive revenues in, foreign currencies, it will be subject to the risk that those currencies will decline in value relative to the U.S. dollar, or, in the case of hedging positions, that the U.S. dollar will decline in value relative to the currency being hedged. As a result, the Fund's investments in foreign currency-denominated securities may reduce the Fund's returns.

Derivatives Risk. Derivatives include instruments and contracts that are based on and valued in relation to one or more underlying securities, financial benchmarks, indices, or other reference obligations or measures of value. Using derivatives, such as options, exposes the Fund to additional or heightened risks, including leverage risk, liquidity risk, valuation risk, market risk, counterparty risk, and credit risk. Derivatives transactions can be highly illiquid and difficult to unwind or value, they can increase Fund volatility, and changes in the value of a derivative held by the Fund may not correlate with the value of the underlying instrument or the Fund's other investments. Many of the risks applicable to trading the instruments underlying derivatives are also applicable to derivatives trading. However, derivatives are subject to additional risks such as operational risk, including settlement issues, and legal risk, including that underlying documentation is incomplete or ambiguous. For derivatives that are required to be cleared by a regulated clearinghouse, other risks may arise from the Fund's relationship with a brokerage firm through which it submits derivatives trades for clearing, including in some cases from other clearing customers of the brokerage firm.

Options Risk. Purchasing and writing put and call options are highly specialized activities and entail greater than ordinary investment risks. The Fund may not fully benefit from or may lose money on an option if changes in its value do not correspond as anticipated to changes in the value of the underlying securities. If the Fund is not able to sell an option held in its portfolio, it would have to exercise the option to realize any profit and would incur transaction costs upon the purchase or sale of the underlying securities. Ownership of options involves the payment of premiums, which may adversely affect the Fund's performance. To the extent that the Fund invests in over-the-counter options, the Fund may be exposed to counterparty risk.

Short Sales Risk. In connection with a short sale of a security or other instrument, the Fund is subject to the risk that instead of declining, the price of the security or other instrument sold short will rise. If the price of the security or other instrument sold short increases between the date of the short sale and the date on which the Fund replaces the security or other instrument borrowed to make the short sale, the Fund will experience a loss, which is theoretically unlimited since there is a theoretically unlimited potential for the market price of a security or other instrument sold short to increase.

Large-Cap Company Risk. Larger, more established companies may be unable to attain the high growth rates of successful, smaller companies during periods of economic expansion.

Small-Cap and Mid-Cap Company Risk. The securities of small-capitalization and mid-capitalization companies may be subject to more abrupt or erratic market movements and may have lower trading volumes or more erratic trading than securities of larger, more established companies or market averages in general. In addition, such companies typically are more likely to be adversely affected than large capitalization companies by changes in earning results, business prospects, investor expectations or poor economic or market conditions.

Issuer-Specific Risk. The value of a specific security can be more volatile than the market as a whole and may perform worse than the market as a whole.

Management and Strategy Risk. The value of your investment depends on the judgment of the Fund's advisor about the quality, relative yield, value or market trends affecting a particular security, industry, sector or region, which may prove to be incorrect.

Portfolio Turnover Risk. Active and frequent trading of the Fund's portfolio securities may lead to higher transaction costs and may result in a greater number of taxable transactions than would otherwise be the case, which could negatively affect the Fund's performance. A high rate of portfolio turnover is 100% or more.

Cybersecurity Risk. Cybersecurity incidents may allow an unauthorized party to gain access to Fund assets, customer data (including private shareholder information), or proprietary information, or cause the Fund, the Advisor, and/or other service providers (including custodians, sub-custodians, transfer agents and financial intermediaries) to suffer data breaches, data corruption or loss of operational functionality. In an extreme case, a shareholder's ability to exchange or redeem Fund shares may be affected. Issuers of securities in which the Fund invests are also subject to cybersecurity risks, and the value of those securities could decline if the issuers experience cybersecurity incidents.

Recent Market Events. Periods of market volatility may occur in response to market events, public health emergencies, natural disasters or climate events, and other economic, political, and global macro factors. For example, in recent years the large expansion of government deficits and debt as a result of government actions to mitigate the effects of the COVID-19 pandemic and inflation have resulted in extreme volatility in the global economy and in global financial markets. In addition, military conflicts and wars, such as Russia's invasion of Ukraine and the war among Israel, Hamas and other militant groups in the Middle East, have increased tensions in Europe and the Middle East and have caused and could continue to cause market disruptions in the regions and globally. These and other similar events could be prolonged and could adversely affect the value and liquidity of the Fund's investments, impair the Fund's ability to satisfy redemption requests, and negatively impact the Fund's performance.

Performance

The bar chart and table below provide some indication of the risks of investing in the Fund by showing changes in the Fund's performance from year to year for Class I shares and by showing how the average annual total returns of each class of the Fund compare with the average annual total returns of the S&P 500 Total Return Index, a broad-based market index, and additional indices. Updated performance information is available at the Fund's website, www.axsinvestments.com or by calling the Fund at 1-833-AXS-ALTS (1-833-297-2587). The Fund's past performance, before and after taxes, is not necessarily an indication of how the Fund will perform in the future.

The Fund acquired the assets and liabilities of the ACM Dynamic Opportunity Fund, a series of Northern Lights Fund Trust III (the "Predecessor Fund"), following the reorganization of the Predecessor Fund on April 28, 2023. As a result of the reorganization, the Fund is the accounting successor of the Predecessor Fund. Performance results shown in the bar chart and performance table below for the periods prior to the reorganization reflect the performance of the Predecessor Fund prior to the commencement of the Fund's operations.



Calendar-Year Total Return (before taxes) for Class I Shares

For each calendar year at NAV

Class I Shares		
Highest Calendar Quarter Return at NAV	11.98%	Quarter Ended 3/31/2024
Lowest Calendar Quarter Return at NAV	(8.66)%	Quarter Ended 12/31/2018

Average Annual Total Returns			Since Inception
(for periods ended December 31, 2024)	One Year	Five Years	(1/20/2015)
Class I Shares – Return Before Taxes	20.56%	6.76%	5.29%
Class I Shares – Return After Taxes on Distributions ¹	13.71%	4.63%	4.20%
Class I Shares – Return After Taxes on Distributions and Sale of Fund			
Shares ¹	14.19%	4.72%	3.92%
S&P 500 Total Return Index ² (reflects no deduction for fees, expenses			
or taxes)	23.31%	12.73%	11.33%
Wilshire Liquid Alternative Global Macro Index ^{SM 3} (reflects no			
deduction for fees, expenses or taxes)	25.02%	14.53%	13.37%
S&P 500 (Price) Index ⁴ (reflects no deduction for fees, expenses or			
taxes) ³	2.41%	3.18%	1.20%

1 After-tax returns are calculated using the historical highest individual federal marginal income tax rates and do not reflect the impact of state and local taxes. Actual after-tax returns depend on an investor's tax situation and may differ from those shown. After-tax returns shown are not relevant to investors who hold their Fund shares through tax-deferred arrangements, such as 401(k) plans or individual retirement accounts.

- 2 The S&P 500 Total Return Index is a market capitalization-weighted index of 500 widely held common stocks. Investors cannot invest directly in an index.
- 3 The Wilshire Liquid Alternative IndexSM measures the collective performance of the five Wilshire Liquid Alternative strategies that make up the Wilshire Liquid Alternative Universe. Created in 2014, with a set of time series of data beginning on December 31, 1999, the Wilshire Liquid Alternative Index (WLIQA) is designed to provide a broad measure of the liquid alternative market by combining the performance of the Wilshire Liquid Alternative Equity Hedge Index (WLIQAEH), Wilshire Liquid Alternative Global Macro Index (WLIQAGM), Wilshire Liquid Alternative Relative Value Index (WLIQARV), Wilshire Liquid Alternative Multi-Strategy Index (WLIQAMS), and Wilshire Liquid Alternative Event Driven Index (WLIQAED).
- 4 The S&P 500 Price Index is a stock market index that measures the stock performance of 500 large companies listed on the stock exchange. Investors cannot invest directly in an index.

Investment Advisor

AXS Investments LLC is the Fund's investment advisor.

Portfolio Managers

Parker Binion, Portfolio Manager, Chief of Compliance and Head of Investments of the Advisor, has served as portfolio manager of the Fund since the Fund's inception following the reorganization of the Predecessor Fund in April 2023. Travis Trampe, Portfolio Manager of the Advisor, has served as portfolio manager of the Fund since May 2024. Messrs. Binion and Trampe are jointly and primarily responsible for the day-to-day management of the Fund's portfolio.

Purchase and Sale of Fund Shares

To purchase shares of the Fund, you must invest at least the minimum amount.

Minimum Investments	To Open Your Account	To Add to Your Account
Class I Shares		
All Accounts	\$5,000	None

Fund shares are redeemable on any business day the New York Stock Exchange (the "NYSE") is open for business, by written request or by telephone.

Tax Information

The Fund's distributions are generally taxable, and will ordinarily be taxed as ordinary income, qualified dividend income or capital gains, unless you are investing through a tax-advantaged arrangement, such as a 401(k) plan or an individual retirement account. Shareholders investing through such tax-advantaged arrangements may be taxed later upon withdrawal of monies from those arrangements.

Payments to Broker-Dealers and Other Financial Intermediaries

If you purchase shares of the Fund through a broker-dealer or other financial intermediary (such as a bank), the Fund and its related companies may pay the intermediary for the sale of Fund shares and related services. These payments may create a conflict of interest by influencing the broker-dealer or other intermediary and your salesperson to recommend the Fund over another investment. Ask your salesperson or visit your financial intermediary's website for more information.

Investment Objectives

The **AXS Income Opportunities Fund** (the "Fund") seeks to maximize current income with potential for modest growth of capital.

Fees and Expenses of the Fund

This table describes the fees and expenses that you may pay if you buy, hold and sell shares of the Fund. You may pay other fees, such as brokerage commissions and other fees to financial intermediaries, which are not reflected in the table and example below.

	Class D	Class I
	Shares	Shares
Shareholder Fees		
(fees paid directly from your investment)		
Maximum sales charge (load) imposed on purchases (as a percentage of		
offering price)	None	None
Wire fee	\$20	\$20
Overnight check delivery fee	\$25	\$25
Retirement account fees (annual maintenance fee)	\$15	\$15
Annual Fund Operating Expenses		
(expenses that you pay each year as a percentage of the value of your investment)		
Management fees	1.00%	1.00%
Distribution (Rule 12b-1) fee	1.00%	None
Other expenses ¹	1.81%	1.81%
Dividend and interest expenses on short sales	1.12%	1.12%
All other expenses	0.69%	0.69%
Total annual fund operating expenses ¹	3.81%	2.81%
Fees waived and/or expenses reimbursed	(0.29)%	(0.29)%
Total annual fund operating expenses after waiving fees and/or reimbursing		
expenses	3.52%	2.52%

1 The Fund's advisor has contractually agreed to waive its fees and/or pay for operating expenses of the Fund to ensure that total annual fund operating expenses (excluding any taxes, leverage interest, brokerage commissions, dividend and interest expenses on short sales, acquired fund fees and expenses (as determined in accordance with SEC Form N-1A), expenses incurred in connection with any merger or reorganization, and extraordinary expenses such as litigation expenses) do not exceed 2.40% and 1.40% of the average daily net assets of Class D shares and Class I shares of the Fund, respectively. This agreement is in effect through January 31, 2026, and it may be terminated before that date only by the Trust's Board of Trustees. The Fund's advisor is permitted to seek reimbursement from the Fund, subject to certain limitations, of fees waived or payments made to the Fund for a period ending three years from the date of the waiver or payment. Any such reimbursement may be requested from the Fund if the reimbursement will not cause the Fund's annual expense ratio to exceed the lesser of (a) the expense limitation in effect at the time such fees were waived or payments made, or (b) the expense limitation in effect at the time of the reimbursement.

Example

This example is intended to help you compare the cost of investing in the Fund with the cost of investing in other mutual funds. The example assumes that you invest \$10,000 in the Fund for the time periods indicated and then redeem all of your shares at the end of those periods. The example also assumes that your investment has a 5% return each year and that the Fund's operating expenses remain the same. The example reflects the Fund's contractual fee waiver and/or expense reimbursement only for the term of the contractual fee waiver and/or expense reimbursement.

Although your actual costs may be higher or lower, based on these assumptions your costs would be:

	One Year	Three Years	Five Years	Ten Years
Class D Shares	\$355	\$1,137	\$1,938	\$4,026
Class I Shares	\$255	\$844	\$1,458	\$3,117

Portfolio Turnover

The Fund pays transaction costs, such as commissions, when it buys and sells securities (or "turns over" its portfolio). A higher portfolio turnover may indicate higher transaction costs and may result in higher taxes when Fund shares are held in a taxable account. These costs, which are not reflected in annual fund operating expenses or in the example, affect the Fund's performance. During the most recent fiscal year, the Fund's portfolio turnover rate was 63% of the average value of its portfolio.

Principal Investment Strategies

Under normal market conditions, the Fund seeks to achieve its investment objectives by investing in U.S. and non-U.S. securities and investment instruments including, but not limited to, equity securities, debt securities, and derivatives. The Fund's allocation to these various security types and asset classes will vary over time in response to changing market opportunities with the goal of maximizing current income. The Fund may invest without limit in foreign securities, and up to 50% of the Fund's net assets may be invested in the securities of issuers located in emerging markets.

Emerging markets are those countries that are considered to be emerging markets or developing economies by the World Bank or the International Finance Corporation or are included in any of Morgan Stanley Capital International (MSCI) emerging market indices.

The Fund may invest without limit in equity securities of issuers of any market capitalization, and the Fund will generally invest in the equity securities of real estate investment trusts ("REITs") and registered investment companies, including exchange-traded funds ("ETFs"). The Fund may also invest in the equity securities of master limited partnerships ("MLPs"). The types of equity securities in which the Fund will generally invest include common stock, preferred stock, rights, warrants, and depositary receipts. The Fund's investments in depositary receipts may include American Depositary Receipts ("ADRs"), European Depositary Receipts ("EDRs") and Global Depositary Receipts ("GDRs"). The Fund generally invests in dividend paying stocks. The Fund may invest up to 25% of its net assets in initial public offerings ("IPOs").

The Fund generally invests at least 50% of its net assets in REITs. As a result of its investments in REITs, the Fund is concentrated in the real estate industry.

The Fund may invest without limit in debt securities, provided that no more than 30% of its net assets are invested in debt securities rated below investment grade (known as "junk bonds"). The types of debt securities in which the Fund may invest generally include instruments and obligations of U.S. and non-U.S. corporate and other non-governmental entities, those of U.S. and non-U.S. governmental entities, mortgage-related or mortgage-backed securities (including "sub-prime" mortgages), asset-backed securities, exchange-traded notes ("ETNs"), floating rate loans, convertible securities, inflation-linked debt securities and subordinated debt securities. The Fund invests in debt securities of any duration and with a broad range of maturities, and the Fund's investments may have fixed or variable principal payments. The Fund may also invest in "Rule 144A" securities, which are privately placed, restricted securities that may only be resold under certain circumstances to other qualified institutional buyers.

The Fund may invest up to 85% of its net assets in derivatives, including options, futures (such as bond, index, interest rate and currency futures, but excluding commodities futures) and swaps (such as credit-default swaps, interest rate swaps and total return swaps). These derivative instruments may be used for investment purposes; to modify or hedge the Fund's exposure to a particular investment or market related risk; to manage the volatility of the Fund; to hedge against adverse changes in the market price of securities, interest rates or currency exchange rates; and as a substitute for purchasing or selling securities.

The Fund may utilize leverage (by borrowing against a line of credit for investment purposes) equal to up to one-third of the value of its assets as part of the portfolio management process. The Fund may also sell securities short with respect to 100% of its net assets and may lend its portfolio securities to generate additional income. A short sale is the sale by the Fund of a security that it does not own in anticipation of purchasing the same security in the future at a lower price to close the short position.

From time to time, the Fund may have a significant portion of its assets in one or more market sectors. In pursuing its investment objectives, the Fund may engage in frequent trading.

The Advisor may sell all or a portion of a position in the Fund's portfolio when, in its opinion, one or more of the following occurs, among other reasons: (1) the security or instrument has achieved its investment expectations; (2) the Advisor identifies more attractive investment opportunities for the Fund; or (3) the Fund requires cash to meet redemption requests.

Principal Risks of Investing

Risk is inherent in all investing and you could lose money by investing in the Fund. A summary description of certain principal risks of investing in the Fund is set forth below. Before you decide whether to invest in the Fund, carefully consider these risk factors associated with investing in the Fund, which may cause investors to lose money. There can be no assurance that the Fund will achieve its investment objectives.

Market Risk. The market price of a security or instrument may decline, sometimes rapidly or unpredictably, due to general market conditions that are not specifically related to a particular company, such as real or perceived adverse economic, political or geopolitical conditions throughout the world, changes in the general outlook for corporate earnings, changes in interest or currency rates, or adverse investor sentiment generally. The market value of a security or instrument also may decline because of factors that affect a particular industry or industries, such as tariffs, labor shortages or increased production costs and competitive conditions within an industry. In addition, local, regional or global events such as war, acts of terrorism, international conflicts, trade disputes, supply chain disruptions, cybersecurity events, the spread of infectious illness or other public health issues, natural disasters or climate events, or other events could have a significant impact on a security or instrument. The increasing interconnectivity between global economies and financial markets increases the likelihood that events or conditions in one region or financial market may adversely impact issuers in a different country, region or financial market.

Equity Risk. The value of the equity securities held by the Fund may fall due to general market and economic conditions, perceptions regarding the industries in which the issuers of securities held by the Fund participate, or factors relating to specific companies in which the Fund invests.

Real Estate Industry Risk. Because the Fund concentrates its net assets in the real estate industry (by investing in REITs and other companies that invest in real estate assets), it is particularly vulnerable to the risks of the real estate industry. Declines in real estate values, changes in interest rates, economic downturns, overbuilding and changes in zoning laws and government regulations can have a significant negative effect on companies in the real estate industry. The Fund's investments in non-U.S. REITs are subject to the risks associated with foreign investments and emerging markets generally including different legal and accounting standards than U.S. companies, less regulations, less liquid securities markets, and volatility in the prices of securities due to economic and social conditions abroad, political developments, and changes in the regulatory environments of foreign countries.

Real Estate Investment Trust (REIT) Risk. In addition to the risks associated with securities of companies participating in the real estate industry, such as declines in the value of real estate, risks related to general and local economic conditions, decreases in property revenues, and increases in prevailing interest rates, property taxes and operating expenses, REITs are subject to certain other risks related to their structure and focus. REITs are dependent upon management skills and generally may not be diversified. REITs are also subject to heavy cash flow dependency, defaults by borrowers and self-liquidation. A REIT could possibly fail to qualify for favorable U.S. federal income tax treatment and so become subject to additional income tax liability that could cause to liquidate investments, borrow funds under adverse conditions or fail, or to maintain its exemption from registration under the Investment Company Act of 1940 ("1940 Act"). Various factors including the above may also adversely affect a borrower's or a lessee's ability to meet its obligations to the REIT. In addition, the REIT may experience delays in enforcing its rights as a lessor and may incur substantial costs associated with protecting its investments. By investing in REITs indirectly through the Fund, in addition to bearing a proportionate share of the expenses of the Fund, shareholders of the Fund will also indirectly bear similar expenses of the REITs in which the Fund invests.

Derivatives Risk. Derivatives include instruments and contracts that are based on and valued in relation to one or more underlying securities, financial benchmarks, indices, or other reference obligations or measures of value. Major types of derivatives include futures, options, swaps and forward contracts. Using derivatives exposes the Fund to additional or heightened risks, including leverage risk, liquidity risk, valuation risk, market risk, counterparty risk, and credit risk. Derivatives transactions can be highly illiquid and difficult to unwind or value, they can increase Fund volatility, and changes in the value of a derivative held by the Fund may not correlate with the value of the underlying instrument or the Fund's other investments. Many of the risks applicable to trading the instruments underlying derivatives are also applicable to derivatives trading. However, derivatives are subject to additional risks such as operational risk, including settlement issues, and legal risk, including that underlying documentation is incomplete or ambiguous. For derivatives that are required to be cleared by a regulated clearinghouse, other risks may arise from the Fund's relationship with a brokerage firm through which it submits derivatives trades for clearing, including in some cases from other clearing customers of the brokerage firm.

Foreign Investment Risk. The prices of foreign securities may be more volatile than the prices of securities of U.S. issuers because of economic and social conditions abroad, political developments, and changes in the regulatory environments of foreign countries. Changes in exchange rates and interest rates, and the imposition of sanctions, confiscations, trade restrictions (including tariffs) and other government restrictions by the United States and/or other governments may adversely affect the values of the Fund's foreign investments. Foreign companies are generally subject to different legal and accounting standards than U.S. companies, and foreign financial intermediaries may be subject to less supervision and regulation than U.S. financial firms. Foreign securities include ADRs and Global Depositary Receipts ("GDRs"). Unsponsored ADRs and GDRs are organized independently and without the cooperation of the foreign issuer of the underlying securities, and involve additional risks because U.S. reporting requirements do not apply. In addition, the issuing bank may deduct shareholder distribution, custody, foreign currency exchange, and other fees from the payment of dividends.

Emerging Markets Risk. Many of the risks with respect to foreign investments are more pronounced for investments in issuers in developing or emerging market countries. Emerging market countries tend to have more government exchange controls, more volatile interest and currency exchange rates, less market regulation, and less developed and less stable economic, political and legal systems than those of more developed countries. There may be less publicly available and reliable information about issuers in emerging markets than is available about issuers in more developed markets. In addition, emerging market countries may experience high levels of inflation and may have less liquid securities markets and less efficient trading and settlement systems.

IPO Risk. The market value of IPO shares will fluctuate considerably due to factors such as the absence of a prior public market, unseasoned trading, the small number of shares available for trading and limited information about the issuer. The purchase of IPO shares may involve high transaction costs. IPO shares are subject to market risk and liquidity risk.

Fixed Income Securities Risk. The prices of fixed income securities respond to economic developments, particularly interest rate changes, as well as to changes in an issuer's credit rating or market perceptions about the creditworthiness of an issuer. Generally fixed income securities decrease in value if interest rates rise and increase in value if interest rates fall, and longer-term and lower rated securities are more volatile than shorter-term and higher rated securities.

Interest Rate Risk. Generally fixed income securities decrease in value if interest rates rise and increase in value if interest rates fall, with longer-term securities being more sensitive than shorter-term securities. For example, the price of a security with a three-year duration would be expected to drop by approximately 3% in response to a 1% increase in interest rates. Generally, the longer the maturity and duration of a bond or fixed rate loan, the more sensitive it is to this risk. Falling interest rates also create the potential for a decline in the Fund's income. Changes in governmental policy, rising inflation rates, and general economic developments, among other factors, could cause interest rates to increase and could have a substantial and immediate effect on the values of the Fund's investments. In addition, a potential rise in interest rates may result in periods of volatility and increased redemptions that might require the Fund to liquidate portfolio securities at disadvantageous prices and times.

High Yield ("Junk") Bond Risk. High yield bonds are debt securities rated below investment grade (often called "junk bonds"). Junk bonds are speculative, involve greater risks of default, downgrade, or price declines and are more volatile and tend to be less liquid than investment-grade securities. Companies issuing high yield bonds are less financially strong, are more likely to encounter financial difficulties, and are more vulnerable to adverse market events and negative sentiments than companies with higher credit ratings.

Leveraging Risk. Certain Fund transactions, such as entering into futures contracts, options, and short sales, may give rise to a form of leverage. Leverage can magnify the effects of changes in the value of the Fund's investments and make the Fund more volatile. Leverage creates a risk of loss of value on a larger pool of assets than the Fund would otherwise have had, potentially resulting in the loss of all assets. The Fund may also have to sell assets at inopportune times to satisfy its obligations in connection with such transactions.

Credit Risk. If an issuer or guarantor of a debt security held by the Fund or a counterparty to a financial contract with the Fund defaults or is downgraded or is perceived to be less creditworthy, or if the value of the assets underlying a security declines, the value of the Fund's portfolio will typically decline. Subordinated securities are more likely to suffer a credit loss than non-subordinated securities of the same issuer and will be disproportionately affected by a default, downgrade or perceived decline in creditworthiness.

Private Placements and Restricted Securities Risk. Private placement securities are securities that have been privately placed and are not registered under the Securities Act of 1933, as amended (the "Securities Act"). They are eligible for sale only to certain eligible investors. Private placements often may offer attractive opportunities for investment not otherwise available on the open market. Private placement and other "restricted" securities often cannot be sold to the public without registration under the Securities Act or an exemption from registration (such as Rules 144 or 144A). Private placements and other restricted securities may be considered illiquid securities.

Master Limited Partnership Risk. Investment in securities of an MLP involves risks that differ from investments in common stock, including risks related to limited control and limited rights to vote on matters affecting the MLP, risks related to potential conflicts of interest between the MLP and the MLP's general partner, cash flow risks, dilution risks and risks related to the general partner's right to require unit-holders to sell their common units at an undesirable time or price. Certain MLP securities may trade in low volumes due to their small capitalizations. Accordingly, those MLPs may be subject to more abrupt or erratic price movements and may lack sufficient market liquidity to enable the Fund to effect sales at an advantageous time or without a substantial drop in price. MLPs are generally considered interest-rate sensitive investments. During periods of interest rate volatility, these investments may not provide attractive returns. MLPs generally own and operate assets that are used in the energy sector, and they are therefore subject to risks impacting that sector, including, among others, fluctuations in commodity prices and/or interest rates, increased governmental or environmental regulation, reduced availability of commodities, declines in production, extreme weather and other natural disasters, and threats of terrorist attacks on energy assets. MLPs may incur environmental costs and liabilities due to the nature of their businesses and the substances they handle. Changes in existing laws, regulations or enforcement policies governing the energy sector could

significantly increase the compliance costs of MLPs. The Fund will select its investments in MLPs from the current small pool of issuers. Demand for investment opportunities in MLPs that operate energy-related businesses may exceed supply, which could make it difficult to operate the Fund.

MLP Tax Risk. MLPs are generally treated as partnerships for U.S. federal income tax purposes. A U.S. entity that is treated as a partnership for federal income tax purposes is not itself subject to federal income tax. Instead, the entity's partners are required to report on their federal income tax returns their shares of each item of the entity's income, gain, loss and deduction for each taxable year of the entity ending with or within the partner's taxable year. A cash distribution from a partnership is not itself taxable to the extent it does not exceed the distribute partner's basis in its partnership interest, and is generally treated as capital gain to the extent any cash distributed to a partner exceeds the partner's basis in the partnership. If the Fund invests in the equity securities of an MLP, the Fund will be a partner in that MLP. Thus, the Fund will be required to take into account the Fund's allocable share of the income, gains, losses, deductions, expenses and credits recognized by each such MLP, regardless of whether the MLP distributes cash to the Fund. The cash distributions that the Fund may receive with respect to its investments in equity securities of MLPs may exceed the net taxable income allocated to the Fund from such MLPs because of tax deductions such as depreciation, amortization and depletion that will be allocated to the Fund from the MLPs. Depreciation or other cost recovery deductions passed through to the Fund from investments in MLPs in a given year will generally reduce the Fund's taxable income, but those deductions may be recaptured in the Fund's income in one or more subsequent years. When recognized and distributed, recapture income will generally be taxable to shareholders at the time of the distribution at ordinary income tax rates, even though those shareholders might not have held shares in the Fund at the time the deductions were taken by the Fund, and even though those shareholders will not have corresponding economic gain on their shares at the time of the recapture. In order to distribute recapture income or to fund redemption requests, the Fund may need to liquidate investments, which may lead to additional recapture income. A change in current tax law, or a change in the business of an MLP, could result in an MLP being treated as a corporation or other form of taxable entity for U.S. federal income tax purposes, which could result in the MLP being required to pay U.S. federal income tax, excise tax or another form of tax on its taxable income. The classification of an MLP as a corporation or other form of taxable entity for U.S. federal income tax purposes could reduce the amount of cash available for distribution by the MLP and could cause any such distributions received by the Fund to be treated as dividend income, return of capital, or capital gain. Therefore, if any MLPs owned by the Fund were treated as corporations or other forms of taxable entities for U.S. federal income tax purposes, the after-tax return to the Fund with respect to its investment in such MLPs could be materially reduced, which could cause a material decrease in the net asset value per share ("NAV") of the Fund's shares.

Mortgage-Backed and Asset-Backed Securities Risk. Mortgage-backed and asset-backed securities represent interests in "pools" of mortgages or other assets, including consumer loans or receivables held in trust. Mortgage-backed securities are subject to "prepayment risk" (the risk that borrowers will repay a loan more quickly in periods of falling interest rates) and "extension risk" (the risk that borrowers will repay a loan more slowly in periods of rising interest rates). If the Fund invests in mortgage-backed or asset-backed securities that are subordinated to other interests in the same pool, the Fund may only receive payments after the pool's obligations to other investors have been satisfied. An unexpectedly high rate of defaults on the assets held by a pool may limit substantially the pool's ability to make payments of principal or interest to the Fund, reducing the values of those securities are subject to risks similar to those associated with mortgage-backed securities, as well as additional risks associated with the nature of the assets and the servicing of those assets.

Short Sales Risk. In connection with a short sale of a security or other instrument, the Fund is subject to the risk that instead of declining, the price of the security or other instrument sold short will rise. If the price of the security or other instrument sold short increases between the date of the short sale and the date on which the Fund replaces the security or other instrument borrowed to make the short sale, the Fund will experience a loss, which is theoretically unlimited since there is a theoretically unlimited potential for the market price of a security or other instrument sold short to increase. Shorting options or futures may have an imperfect correlation to the assets held by the Fund and may not adequately protect against losses in or may result in greater losses for the Fund's portfolio.

Convertible Securities Risk. Convertible securities are subject to market and interest rate risk and credit risk. When the market price of the equity security underlying a convertible security decreases the convertible security tends to trade on the basis of its yield and other fixed income characteristics, and is more susceptible to credit and interest rate risks. When the market price of such equity security rises, the convertible security tends to trade on the basis of its equity conversion features and be more exposed to market risk. Convertible securities are typically issued by smaller capitalized companies with stock prices that may be more volatile than those of other companies.

Preferred Stock Risk. Preferred stock represents an equity interest in a company that generally entitles the holder to receive, in preference to the holders of other stocks such as common stock, dividends and a fixed share of the proceeds resulting from a liquidation of the company. The market value of preferred stock is subject to company-specific and market risks applicable generally to equity securities and is also sensitive to changes in the company's creditworthiness, the ability of the company to make payments on the preferred stock, and changes in interest rates, typically declining in value if interest rates rise.

ETF and Mutual Fund Risk. Investing in ETFs or mutual funds will provide the fund with exposure to the risks of owning the underlying securities the ETFs or mutual funds hold. Shares of ETFs typically trade on securities exchanges and may at times trade at a premium or discount to their net asset values. In addition, an ETF or a mutual fund, if the mutual fund is an index fund, may not replicate exactly the performance of the benchmark index it seeks to track for a number of reasons, including transaction costs incurred by the ETF or mutual fund, the temporary unavailability of certain index securities in the secondary market, or discrepancies between the ETF or mutual fund and the index with respect to the weighting of securities or the number of securities held. It may be more expensive for the Fund to invest in an ETF or mutual funds, which are investment companies, involves duplication of advisory fees and certain other expenses. The Fund will pay brokerage commissions in connection with the purchase and sale of shares of ETFs. In addition, the Fund may invest in underlying funds which invest a larger portion of their assets in one or more sectors than many other mutual funds, and thus will be more susceptible to negative events affecting those sectors.

ETN Risk. ETNs are debt securities that combine certain aspects of ETFs and bonds. ETNs are not investment companies and thus are not regulated under the 1940 Act. ETNs, like ETFs, are traded on stock exchanges and generally track specified market indices, and their value depends on the performance of the underlying index and the credit rating of the issuer. ETNs may be held to maturity, but unlike bonds there are no periodic interest payments and principal is not protected.

Warrants and Rights Risk. Warrants and rights may lack a liquid secondary market for resale. The prices of warrants and rights may fluctuate as a result of speculation or other factors. Warrants and rights can provide a greater potential for profit or loss than an equivalent investment in the underlying security. Prices of warrants and rights do not necessarily move in tandem with the prices of their underlying securities and are highly volatile and speculative investments. If a warrant or right expires without being exercised, the Fund will lose any amount paid for the warrant or right.

Currency Risk. The values of investments in securities denominated in foreign currencies increase or decrease as the rates of exchange between those currencies and the U.S. dollar change. Currency conversion costs and currency fluctuations could erase investment gains or add to investment losses. Currency exchange rates can be volatile and are affected by factors such as general economic conditions, the actions of the United States and foreign governments or central banks, the imposition of currency controls, and speculation.

Market Capitalization Risk. Larger, more established companies may be unable to attain the high growth rates of successful, smaller companies during periods of economic expansion. The securities of small-capitalization and mid-capitalization companies may be subject to more abrupt or erratic market movements and may have lower trading volumes or more erratic trading than securities of larger, more established companies or market averages in general. In addition, such companies typically are more likely to be adversely affected than large capitalization companies by changes in earning results, business prospects, investor expectations or poor economic or market conditions.

Asset Coverage Risk. As a series of an investment company registered with the SEC, the Fund must engage in certain measures to "cover" open positions with respect to certain kinds of derivatives and short sales. The Fund may incur losses on derivatives and other leveraged investments (including the entire amount of the Fund's investment in such investments) even if they are covered. The Fund, at its discretion, may forgo asset coverage in favor of implementing the SEC's new and more comprehensive requirements under Rule 18f-4 of the 1940 Act, including value-at-risk ("VaR") limitations on the Fund's leverage risk.

Government-Sponsored Entities Risk. The Fund's investment in U.S. government obligations may include securities issued or guaranteed as to principal and interest by the U.S. government, or its agencies or instrumentalities. There can be no assurance that the U.S. government would provide financial support to its agencies or instrumentalities (including government-sponsored enterprises) when it is not obligated to do so.

Management and Strategy Risk. The value of your investment depends on the judgment of the Fund's Advisor about the quality, relative yield, value or market trends affecting a particular security, industry, sector or region, which may prove to be incorrect.

Cybersecurity Risk. Cybersecurity incidents may allow an unauthorized party to gain access to Fund assets, customer data (including private shareholder information), or proprietary information, or cause the Fund, the Advisor, and/or other service providers (including custodians, sub-custodians, transfer agents and financial intermediaries) to suffer data breaches, data corruption or loss of operational functionality. In an extreme case, a shareholder's ability to exchange or redeem Fund shares may be affected. Issuers of securities in which the Fund invests are also subject to cybersecurity risks, and the value of those securities could decline if the issuers experience cybersecurity incidents.

Recent Market Events. Periods of market volatility may occur in response to market events, public health emergencies, natural disasters or climate events, and other economic, political, and global macro factors. For example, in recent years the large expansion of government deficits and debt as a result of government actions to mitigate the effects of the COVID-19 pandemic and inflation have resulted in extreme volatility in the global economy and in global financial markets. In addition, military conflicts and wars, such as Russia's invasion of Ukraine and the war among Israel, Hamas and other militant groups in the Middle East, have increased tensions in Europe and the Middle East and have caused and could continue to cause market disruptions in the regions and globally. These and other similar events could be prolonged and could adversely affect the value and liquidity of the Fund's investments, impair the Fund's ability to satisfy redemption requests, and negatively impact the Fund's performance.

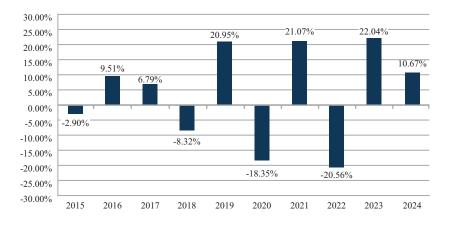
Performance

The bar chart and table below provide some indication of the risks of investing in the Fund by showing changes in the Fund's performance from year to year for Class I shares and by showing how the average annual total returns of each class of the Fund compare with the average annual total returns of the Bloomberg U.S. Aggregate Bond Index, a broad-based market index. Performance for classes other than those shown may vary from the performance shown to the extent the expenses for those classes differ. Updated performance information is available at the Fund's website, www.axsinvestments.com or by calling the Fund at 1-833-AXS-ALTS (1-833-297-2587). The Fund's past performance, before and after taxes, is not necessarily an indication of how the Fund will perform in the future. Sales loads are not reflected in the bar chart, and if those charges were included, returns would be less than those shown.

The Fund acquired the assets and liabilities of the Orinda Income Opportunities Fund, a series of The RBB Fund, Inc., (the "Predecessor Fund"), following the reorganization of the Predecessor Fund on May 13, 2022. As a result of the reorganization, the Fund is the accounting successor of the Predecessor Fund. Performance results shown in the bar chart and the performance table below for periods prior to the reorganization, reflect the performance of the Predecessor Fund. The information between May 14, 2022 and April 27, 2017, reflects the performance of the Orinda Income Opportunities Fund, a series of Advisors Series Trust, which was reorganized into the Predecessor Fund on April 28, 2017; the performance shown in the bar chart prior to that date reflects the performance of the Orinda Income Opportunities Fund.

Calendar-Year Total Return (before taxes) for Class I Shares

For each calendar year at NAV



Class I Shares

Chass I Ghares		
Highest Calendar Quarter Return at NAV	16.91%	Quarter Ended 6/30/2020
Lowest Calendar Quarter Return at NAV	(40.84)%	Quarter Ended 3/31/2020

Average Annual Total Returns			
(for Periods Ended December 31, 2024)	One Year	Five Years	Ten Years
Class I Shares ¹ – Return Before Taxes	10.67%	1.18%	2.93%
Class I Shares – Return After Taxes on Distributions ³	9.28%	(0.75)%	0.96%
Class I Shares – Return After Taxes on Distributions and Sale of			
Fund Shares ³	7.24%	0.15%	1.49%
Class D Shares ² – Return Before Taxes	9.59%	0.18%	1.93%
Bloomberg U.S. Aggregate Bond Index (reflects no deductions for fees,			
expenses or taxes) ⁴	1.25%	(0.33)%	1.35%

- 1 The Class I shares commenced operations on June 28, 2013.
- 2 The Class D shares commenced operations on September 27, 2013.
- 3 After-tax returns are calculated using the historical highest individual federal marginal income tax rates and do not reflect the impact of state and local taxes. Actual after-tax returns depend on an investor's tax situation and may differ from those shown. After-tax returns shown are not relevant to investors who hold their Fund shares through tax-deferred arrangements, such as 401(k) plans or individual retirement accounts. After-tax returns are shown for Class I shares only and after-tax returns for classes other than Class I shares will vary from returns shown for Class I shares.
- 4 The Bloomberg U.S. Aggregate Bond Index is an unmanaged index comprised of U.S. investment grade, fixed rate bond market securities, including government, government agency, corporate and mortgage-backed securities between one and ten years. Investors cannot invest directly in an index.

Investment Advisor

AXS Investments LLC (the "Advisor") is the Fund's investment advisor.

Portfolio Manager

The Fund's portfolio is managed on a day-to-day basis by Parker Binion and has served as the portfolio manager of the Fund since February 2025.

Purchase and Sale of Fund Shares

To purchase shares of the Fund, you must invest at least the minimum amount.

	To Open	To Add to
Minimum Investments	Your Account	Your Account
Class D Shares		
Direct Regular Accounts	\$2,500	\$500
Direct Retirement Accounts	\$2,500	\$500
Automatic Investment Plan	\$2,500	\$100
Gift Account For Minors	\$2,500	\$500
Class I Shares		
All Accounts	\$5,000	None

Fund shares are redeemable on any business day the New York Stock Exchange (the "NYSE") is open for business, by written request or by telephone.

Tax Information

The Fund's distributions are generally taxable, and will ordinarily be taxed as ordinary income, qualified dividend income or capital gains, unless you are investing through a tax-advantaged arrangement, such as a 401(k) plan or an individual retirement account. Shareholders investing through such tax-advantaged arrangements may be taxed later upon withdrawal of monies from those arrangements.

Payments to Broker-Dealers and Other Financial Intermediaries

If you purchase shares of the Fund through a broker-dealer or other financial intermediary (such as a bank), the Fund and its related companies may pay the intermediary for the sale of Fund shares and related services. These payments may create a conflict of interest by influencing the broker-dealer or other intermediary and your salesperson to recommend the Fund over another investment. Ask your salesperson or visit your financial intermediary's website for more information.

Investment Objective

The AXS Market Neutral Fund (the "Fund") seeks long-term growth of capital independent of stock market direction.

Fees and Expenses of the Fund

This table describes the fees and expenses that you may pay if you buy, hold and sell shares of the Fund. You may pay other fees, such as brokerage commissions and other fees to financial intermediaries, which are not reflected in the table and example below.

	Class I
	Shares
Shareholder Fees	
(fees paid directly from your investment)	
Maximum sales charge (load) imposed on purchases (as a percentage of offering price)	None
Redemption fee if redeemed within 30 days of purchase (as a percentage of amount redeemed)	1.00%
Wire fee	\$20
Overnight check delivery fee	\$25
Retirement account fees (annual maintenance fee)	\$15
Annual Fund Operating Expenses	
(expenses that you pay each year as a percentage of the value of your investment)	
Management fees	1.40%
Distribution (Rule 12b-1) fees	None
Other expenses	1.06%
Acquired fund fees and expenses ^{2,3}	0.89%
Total annual fund operating expenses ¹	3.35%
Fee Waivers and Expense Reimbursement ³	(1.01)%
Total annual fund operating expenses after fee waivers and expense reimbursement ⁴	2.34%

1 Annual Fund Operating Expenses have been restated to reflect current fees, as of December 19, 2024.

- 2 Acquired fund fees and expenses are based on estimated amounts for the current fiscal year.
- 3 The total annual fund operating expenses and net operating expenses after fee waiver and/or expense reimbursements do not correlate to the ratio of expenses to average net assets appearing in the financial highlights table, which reflects only the operating expenses of the Fund and does not include acquired fund fees and expenses.
- 4 The Fund's advisor has contractually agreed to waive its fees and/or pay for operating expenses of the Fund to ensure that total annual fund operating expenses (excluding any taxes, leverage interest, brokerage commissions, dividend and interest expenses on short sales, acquired fund fees and expenses (as determined in accordance with SEC Form N-1A), expenses incurred in connection with any merger or reorganization, and extraordinary expenses such as litigation expenses) do not exceed 1.45% of the average daily net assets of the Class I shares of the Fund. This agreement is in effect through January 31, 2026, and it may be terminated before that date only by the Trust's Board of Trustees. The Fund's advisor is permitted to seek reimbursement from the Fund, subject to certain limitations, of fees waived or payments made to the Fund for a period ending three years from the date of the waiver or payment. Such reimbursement may be requested from the Fund if the reimbursement will not cause the Fund's annual expense ratio to exceed the lesser of (a) the expense limitation in effect at the time such fees were waived or payments made, or (b) the expense limitation in effect at the time of the reimbursement. Reimbursements of fees waived or payments made will be made on a "first in, first out" basis so that the oldest fees waived or payments are satisfied first.

Example

This example is intended to help you compare the cost of investing in the Fund with the cost of investing in other mutual funds. The example assumes that you invest \$10,000 in the Fund for the time periods indicated and then redeem all of your shares at the end of those periods. The example also assumes that your investment has a 5% return each year and that the Fund's operating expenses remain the same. The example reflects the Fund's contractual fee waiver and/or expense reimbursement only for the term of the contractual fee waiver and/or expense reimbursement.

Although your actual costs may be higher or lower, based on these assumptions your costs would be:

	One Year	Three Years	Five Years	Ten Years
Class I Shares	\$237	\$936	\$1,659	\$3,572

Portfolio Turnover

The Fund pays transaction costs, such as commissions, when it buys and sells securities (or "turns over" its portfolio). A higher portfolio turnover may indicate higher transaction costs and may result in higher taxes when Fund shares are held in a taxable account. These costs, which are not reflected in annual fund operating expenses or in the example, affect the Fund's performance. During the most recent fiscal year, the Fund's portfolio turnover rate was 30% of the average value of its portfolio.

Principal Investment Strategies

The Fund seeks to achieve its investment objective by balancing "long" and "short" positions. To do this, the Fund will invest in pairs of equity securities, such as leveraged and inverse exchange-traded funds ("ETFs") as well as equities of U.S. companies, in equalized long and short exposures for which AXS Investments LLC, the Fund's investment advisor (the "Advisor"), believes that the long position of the pairing will outperform the short position over a longer-term basis (at least one-year). Leveraged ETFs are designed to produce returns that are a multiple of the index or security to which they are linked. Inverse ETFs are constructed by using various derivatives for the purpose of profiting from a decline in the value of underlying index or underlying security. The Fund may invest in the securities of issuers of any size.

When the Fund takes a long position, it purchases shares of a stock or ETF outright. The Fund increases in value when the market price of the stock or ETF exceeds the cost per share to acquire the stock or ETF. In addition, the Fund will earn dividend income when dividends are paid on stocks and ETFs owned by the Fund. When the Fund takes a short position, it either: (1) sells at the current market price a stock it does not own but has borrowed, or (2) buys an inverse ETF in anticipation that the market price of the stock or inverse ETF's underlying index or underlying security will decline or underperform the corresponding long positions in the Fund's portfolio. To complete, or close out, a short sale transaction, the Fund buys the same stock in the market at a later date and returns it to the lender. To complete or close out an inverse ETF position, the Fund will sell its shares. In a short sale transaction, the Fund will make money if the market price of the borrowed stock goes down further than the borrowing costs, including dividend expenses when stocks held short pay dividends, and the Fund is able to replace the borrowed stock. While it is not guaranteed, the Advisor expects that dividend income will exceed dividend expense on an annual basis. Alternatively, if the price of the stock goes up after the short sale and before the short position is closed, the Fund will lose money on that position because it will have to pay more to replace the borrowed stock than the Fund received when the Fund sold the stock short.

Under normal circumstances, the Fund intends to generally remain "market neutral" on an "exposure-adjusted basis." As used here, "exposure-adjusted" means that the Fund will periodically equalize the leverage exposure used by the long position in each pair with the short or inverse position of that pair. For example, when the leverage of the short positions is higher than the leverage of the long positions, fewer dollars of short positions are needed to offset the leverage of the long positions. In this case, the Fund will be "net long" on a dollar basis (i.e., more dollars invested in the long positions than in the short positions), but will still be "market neutral" on an exposure-adjusted basis. An "exposure-adjusted market neutral" strategy typically seeks to derive total returns strictly from stock picking Alpha, with none of the return over time coming from the general up and down movement of the broader stock market (described further below). Over time, since the Fund is exposure-adjusted market neutral, the Fund's total return is expected to be largely independent of the positive or negative total returns of the broad stock market.

An actively managed stock portfolio's gross investment return is generally driven by three factors: (i) the overall stock market's return (i.e., in the Fund's case, the overall stock market's return is measured using the S&P 500® Total Return Index, the Fund's benchmark); (ii) the sensitivity of the portfolio to changes in prices in the overall stock market (i.e., the portfolio's Beta relative to the stock market); and (iii) the Advisor's ability to do better or worse than what would be predicted by multiplying the market's return by the portfolio's Beta (i.e., (i) times (ii) above). This last component (iii) is called Alpha and is the risk-adjusted outperformance or underperformance of the portfolio relative to the stock market. Since the Fund has generally attempted to hedge all of the overall market's returns on an exposure-adjusted basis through its short positions, all of the Fund's net return is expected to be solely the Alpha generated by the Advisor, less all of the Fund's fees and expenses.

By employing this long/short exposure-adjusted market neutral investment strategy, the Fund seeks to limit its volatility relative to movements in the overall stock market and limit downside risk during market declines. The Fund may achieve a gain if the securities in its long portfolio outperform the securities in its short portfolio, each taken as a whole, even if the short positions generate a loss, as long as the loss in the short portfolio outperform the securities in its short portfolio outperform the securities in its short portfolio. Conversely, the Fund may incur a loss if the securities in its short portfolio outperform the securities in its long portfolio. The Advisor attempts to achieve returns for the Fund that at least exceed the return on short-term fixed-income securities, with the broader goal of generating attractive risk-adjusted total returns compared to the S&P 500® Total Return Index.

The Fund may use borrowings or short sales for investment purposes (i.e., leverage). The Fund's use of short positions will add financial leverage that is similar to borrowing money for investment purposes. In determining when and to what extent to employ leverage, the Advisor will consider factors such as the relative risks and returns expected from the portfolio as a whole and the costs of such transactions. Borrowings may be structured as secured or unsecured loans and may have fixed or variable interest rates. The Fund may borrow or use short sales (i.e., leverage) to the maximum extent permitted by the Investment Company Act of 1940, as amended (the "1940 Act"). The Fund will use leverage when the Advisor believes the return from the additional investments will be greater than the costs associated with the borrowing. The Fund may at times hold long and short positions that in the aggregate exceed the value of its net assets (i.e., so that the Fund is effectively leveraged).

The Advisor selects securities for purchase or short sale based on the Advisor's volatility expectations, in an effort to capture spreads between certain securities. Spreads can occur as a result of the compounding of returns. Accordingly, the Fund may invest in leveraged ETFs that track a multiple of the quarterly or monthly returns of the underlying security or index, and short sell leveraged ETFs that track a multiple of the inverse daily returns of the underlying security or index. In addition, the Fund may hold long or short positions in stocks of U.S. companies and long positions in leveraged inverse ETFs of those companies.

The Advisor will periodically reconstitute and rebalance the Fund's portfolio, which may result in significant portfolio turnover. A higher rate of portfolio turnover increases transaction expenses, which may negatively affect the Fund's performance. High portfolio turnover also may result in the realization of substantial net short-term capital gains, which, when distributed, are taxable to shareholders as ordinary income.

Principal Risks of Investing

Risk is inherent in all investing and you could lose money by investing in the Fund. A summary description of certain principal risks of investing in the Fund is set forth below. Before you decide whether to invest in the Fund, carefully consider these risk factors associated with investing in the Fund, which may cause investors to lose money. There can be no assurance that the Fund will achieve its investment objective.

Market Risk. The market price of a security or instrument may decline, sometimes rapidly or unpredictably, due to general market conditions that are not specifically related to a particular company, such as real or perceived adverse economic, political or geopolitical conditions throughout the world, changes in the general outlook for corporate earnings, changes in interest or currency rates or adverse investor sentiment generally. The market value of a security or instrument also may decline because of factors that affect a particular industry or industries, such as tariffs, labor shortages or increased production costs and competitive conditions within an industry. In addition, local, regional or global events such as war, acts of terrorism, international conflicts, trade disputes, supply chain disruptions, cybersecurity events the spread of infectious illness or other public health issues, natural disasters

or climate events, or other events could have a significant impact on a security or instrument. The increasing interconnectivity between global economies and financial markets increases the likelihood that events or conditions in one region or financial market may adversely impact issuers in a different country, region or financial market.

ETF Risk. Investing in an ETF will provide the Fund with exposure to the securities comprising the index on which the ETF is based and will expose the Fund to risks similar to those of investing directly in those securities. Shares of ETFs typically trade on securities exchanges and may at times trade at a premium or discount to their net asset values. In addition, an ETF may not replicate exactly the performance of the benchmark index it seeks to track for a number of reasons, including transaction costs incurred by the ETF, the temporary unavailability of certain index securities in the secondary market or discrepancies between the ETF and the index with respect to the weighting of securities or the number of securities held. Investing in ETFs, which are investment companies, involves duplication of advisory fees and certain other expenses. The Fund will pay brokerage commissions in connection with the purchase and sale of shares of ETFs.

Leveraged and Inverse Leveraged ETF Risk. When the Fund invests in ETFs that seek to provide investment results that are the inverse leveraged multiple of the performance of an underlying index or security, the Fund will indirectly be subject to the risk that the performance of such ETF will fall as the performance of the ETF's index or security rises — a result that is the opposite from traditional ETFs. The ETFs held by the Fund will utilize leverage (i.e., borrowing) to acquire their underlying portfolio investments. The use of leverage may exaggerate changes in an ETF's share price and the return on its investments. Accordingly, the value of the Fund's investments in ETFs may be more volatile and all other risks, including the risk of loss of an investment, tend to be compounded or magnified. Any losses suffered by an ETF as a result of the use of leverage could adversely affect the Fund's NAV and an investor could incur a loss in their investment in the Fund. Leveraged and inverse leveraged ETFs are designed to achieve their objectives for the specific periods referred to in their stated investment objectives. If the Fund purchases shares of a leveraged or inverse leveraged ETF on a day other than the last business day of a calendar week, calendar month, or calendar quarter, as applicable, the Fund will generally receive more, or less, than the leveraged or inverse leveraged exposures to the underlying index or security from that point until the end of the week, month, or quarter, as applicable. If such an ETF's shares are held for a period other than the period referred to in the ETF's investment objective, the ETF's performance is likely to deviate from the respective leveraged or inverse leveraged multiple exposure of the underlying index or security's performance for the period the Fund is held. During periods of high volatility, an ETF may not perform as expected and may have losses when an investor may have expected gains if the ETF is held for a period that is different than that referred to in the ETF's stated investment objective.

Equity Risk. The value of the equity securities held by the Fund may fall due to general market and economic conditions, perceptions regarding the industries in which the issuers of securities held by the Fund participate, or factors relating to specific companies in which the Fund invests.

Stock Market Risk. The value of the Fund's assets will fluctuate as the equity market fluctuates, although the Beta-adjusted market neutral focus of the Fund should reduce the effect of general market fluctuations on the valuation of the Fund as a whole. The value of the Fund's long and short investments each may decline, and each may decline in value at the same time, sometimes rapidly and unpredictably, simply because of economic changes or other events that affect large portions of the market.

Large-Cap Company Risk. Larger, more established companies may be unable to attain the high growth rates of successful, smaller companies during periods of economic expansion.

Borrowing Risk. Borrowing money for investment purposes involves certain risks to the Fund's shareholders, including potential for higher volatility of the net asset value of the Fund's shares and the relatively greater effect of portfolio holdings on the net asset value of the shares. In addition, interest costs on borrowings may fluctuate with changing market interest rates and may partially offset or exceed the return earned on the borrowed funds. Also, during times of borrowing under adverse market conditions, the Fund might have to sell portfolio securities to meet interest or principal payments at a time when fundamental investment considerations would not favor such sales. Unless profits on assets acquired with borrowed funds exceed the costs of borrowing, the use of borrowing will diminish the investment performance of the Fund compared with what it would have been without borrowing.

Short Sales Risk. In connection with a short sale of a security or other instrument, the Fund is subject to the risk that instead of declining, the price of the security or other instrument sold short will rise. If the price of the security or other instrument sold short increases between the date of the short sale and the date on which the Fund replaces the security or other instrument borrowed to make the short sale, the Fund will experience a loss, which is theoretically unlimited since there is a theoretically unlimited potential for the market price of a security or other instrument sold short to increase.

Leveraging Risk. Certain Fund transactions, such as entering into futures contracts, options and short sales, may give rise to a form of leverage. Leverage can magnify the effects of changes in the value of the Fund's investments and make the Fund more volatile. Leverage creates a risk of loss of value on a larger pool of assets than the Fund would otherwise have had, potentially resulting in the loss of all assets. The Fund may also have to sell assets at inopportune times to satisfy its obligations in connection with such transactions.

Management and Strategy Risk. The value of your investment depends on the judgment of the Sub-Advisor about the quality, relative yield, value or market trends affecting a particular security, industry, sector or region, which may prove to be incorrect.

Sector Focus Risk. The Fund may invest a larger portion of its assets in one or more sectors than many other mutual funds, and thus will be more susceptible to negative events affecting those sectors.

Portfolio Turnover Risk. Active and frequent trading of the Fund's portfolio securities may lead to higher transaction costs and may result in a greater number of taxable transactions than would otherwise be the case, which could negatively affect the Fund's performance. A high rate of portfolio turnover is 100% or more.

Cybersecurity Risk. Cybersecurity incidents may allow an unauthorized party to gain access to Fund assets, customer data (including private shareholder information), or proprietary information, or cause the Fund, the Advisor, the Sub-Advisor, and/or other service providers (including custodians, sub-custodians, transfer agents and financial intermediaries) to suffer data breaches, data corruption or loss of operational functionality. In an extreme case, a shareholder's ability to exchange or redeem Fund shares may be affected. Issuers of securities in which the Fund invests are also subject to cybersecurity risks, and the value of those securities could decline if the issuers experience cybersecurity incidents.

Recent Market Events. Periods of market volatility may occur in response to market events, public health emergencies, natural disasters or climate events, and other economic, political, and global macro factors. For example, in recent years the large expansion of government deficits and debt as a result of government actions to mitigate the effects of the COVID-19 pandemic and inflation have resulted in extreme volatility in the global economy and in global financial markets. In addition, military conflicts and wars, such as Russia's invasion of Ukraine and the war among Israel, Hamas and other militant groups in the Middle East, have increased tensions in Europe and the Middle East and have caused and could continue to cause market disruptions in the regions and globally. These and other similar events could be prolonged and could adversely affect the value and liquidity of the Fund's investments, impair the Fund's ability to satisfy redemption requests, and negatively impact the Fund's performance.

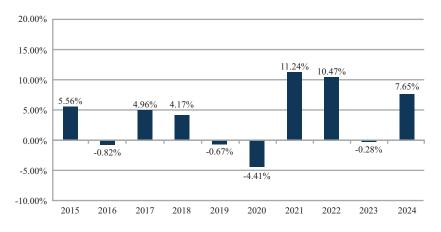
Performance

The bar chart and table below provide some indication of the risks of investing in the Fund by showing changes in the Fund's performance from year to year for Class I shares and by showing how the average annual total returns of each class of the Fund compare with the average annual total returns of the S&P 500® Total Return Index, a broad-based market index, and an additional index. Updated performance information is available at the Fund's website, www.axsinvestments.com or by calling the Fund at 1-833-AXS-ALTS (1-833-297-2587). The Fund's past performance, before and after taxes, is not necessarily an indication of how the Fund will perform in the future.

The Fund acquired the assets and liabilities of the AXS Market Neutral Fund (formerly, the Cognios Market Neutral Large Cap Fund), a series of M3Sixty Funds Trust (the "Predecessor Fund"), following the reorganization of the Predecessor Fund on March 5, 2021. As a result of the reorganization, the Fund is the accounting successor of the Predecessor Fund. Performance results shown in the bar chart and the performance table below for the periods prior to the reorganization reflect the performance of the Predecessor Fund prior to the commencement of the Fund's operations.

Calendar-Year Total Return (before taxes) for Class I Shares

For each calendar year at NAV



Class I Shares		
Highest Calendar Quarter Return at NAV	9.16%	Quarter Ended 12/31/2021
Lowest Calendar Quarter Return at NAV	(5.02)%	Quarter Ended 09/30/2016

Average Annual Total Returns			
(for periods ended December 31, 2024)	One Year	Five Years	Ten Years
Class I Shares – Return Before Taxes	7.65%	4.75%	3.75%
Class I Shares – Return After Taxes on Distributions ¹	6.70%	4.49%	3.57%
Class I Shares – Return After Taxes on Distributions and Sale of Fund Shares ¹	5.21%	3.69%	2.95%
S&P 500® Total Return Index ² (reflects no deductions for fees, expenses			
or taxes)	1.25%	(0.33)%	1.35%
Bloomberg U.S. Aggregate Bond Index ³ (reflects no deductions for fees,			
expenses or taxes)	25.02%	14.53%	13.10%

- 1 After-tax returns are calculated using the historical highest individual federal marginal income tax rates and do not reflect the impact of state and local taxes. Actual after-tax returns depend on an investor's tax situation and may differ from those shown. After-tax returns shown are not relevant to investors who hold their Fund shares through tax-deferred arrangements, such as 401(k) plans or individual retirement accounts.
- 2 The S&P 500® Total Return Index is a broad unmanaged index of 500 stocks, which is widely recognized as representative of the equity market in general. It is a market-value weighted index. Please note that indices do not take into account any fees and expenses of investing in the individual securities that they track and individuals cannot invest directly in any index.
- 3 The Bloomberg U.S. Aggregate Bond Index is an unmanaged index comprised of U.S. investment grade, fixed rate bond market securities, including government, government agency, corporate and mortgage-backed securities between one and ten years. Investors cannot invest directly in an index.

Investment Advisor

AXS Investments LLC is the Fund's investment advisor.

Portfolio Managers

Parker Binion, Portfolio Manager, Chief of Compliance and Head of Investments of the Advisor, and Steven Vannelli, Portfolio Manager of the Advisor, have served as portfolio managers of the Fund since October 2024. Messrs. Parker and Vannelli are jointly and primarily responsible for the day-to-day management of the Fund's portfolio.

Purchase and Sale of Fund Shares

To purchase shares of the Fund, you must invest at least the minimum amount.

Minimum Investments	To Open Your Account	To Add to Your Account
Class I Shares		
All Accounts	\$5,000	None

Fund shares are redeemable on any business day the New York Stock Exchange (the "NYSE") is open for business, by written request or by telephone.

Tax Information

The Fund's distributions are generally taxable, and will ordinarily be taxed as ordinary income, qualified dividend income or capital gains, unless you are investing through a tax-advantaged arrangement, such as a 401(k) plan or an individual retirement account. Shareholders investing through such tax-advantaged arrangements may be taxed later upon withdrawal of monies from those arrangements.

Payments to Broker-Dealers and Other Financial Intermediaries

If you purchase shares of the Fund through a broker-dealer or other financial intermediary (such as a bank), the Fund and its related companies may pay the intermediary for the sale of Fund shares and related services. These payments may create a conflict of interest by influencing the broker-dealer or other intermediary and your salesperson to recommend the Fund over another investment. Ask your salesperson or visit your financial intermediary's website for more information.

Investment Objectives

The investment objectives of the AXS Tactical Income Fund (the "Fund") is to seek to generate income, with capital preservation as a secondary objective.

Fees and Expenses of the Fund

This table describes the fees and expenses that you may pay if you buy, hold, and sell shares of the Fund. You may pay other fees, such as brokerage commissions and other fees to financial intermediaries, which are not reflected in the table and example below.

	Class I
	Shares
Shareholder Fees	
(fees paid directly from your investment)	
Maximum sales charge (load) imposed on purchases (as a percentage of offering price)	None
Redemption fee if redeemed within 30 days of purchase (as a percentage of	
amount redeemed)	1.00%
Wire fee	\$20
Overnight check delivery fee	\$25
Retirement account fees (annual maintenance fee)	\$15
Annual Fund Operating Expenses	
(expenses that you pay each year as a percentage of the value of your investment)	
Management fees	1.00%
Distribution and service (Rule 12b-1) fees	None
Other expenses	0.76%
Acquired fund fees and expenses ¹	0.35%
Total annual fund operating expenses ²	2.11%

1 The total annual fund operating expenses and net operating expenses after fee waiver and/or expense reimbursements do not correlate to the ratio of expenses to average net assets appearing in the financial highlights table, which reflects only the operating expenses of the Fund and does not include acquired fund fees and expenses.

2 The Fund's advisor has contractually agreed to waive its fees and/or pay for operating expenses of the Fund to ensure that total annual fund operating expenses (excluding any taxes, leverage interest, brokerage commissions, dividend and interest expenses on short sales, acquired fund fees and expenses (as determined in accordance with SEC Form N-1A), expenses incurred in connection with any merger or reorganization, and extraordinary expenses such as litigation expenses) do not exceed 2.00% of the average daily net assets of Class I shares of the Fund. This agreement is in effect through January 31, 2026, and it may be terminated before that date only by the Trust's Board of Trustees. The Fund's advisor is permitted to seek reimbursement from the Fund, subject to certain limitations, of fees waived or payments made by the advisor to the Fund for a period ending three years from the date of the waiver or payment. Such reimbursement may be requested from the Fund if the reimbursement will not cause the Fund's annual expense ratio to exceed the lesser of (a) the expense limitation in effect at the time such fees were waived or payments made, or (b) the expense limitation in effect at the time of the reimbursement. Reimbursements of fees waived or payments made will be made on a "first in, first out" basis so that the oldest fees waived or payments are satisfied first.

Example

This example is intended to help you compare the cost of investing in the Fund with the cost of investing in other mutual funds. The example assumes that you invest \$10,000 in Class I shares of the Fund for the time periods indicated and then redeem all of your shares at the end of those periods. The example also assumes that your investment has a 5% return each year and that the Fund's operating expenses remain the same.

Although your actual costs may be higher or lower, based on these assumptions your costs would be:

	One Year	Three Years	Five Years	Ten Years
Class I Shares	\$214	\$661	\$1,134	\$2,441

Portfolio Turnover

The Fund pays transaction costs, such as commissions, when it buys and sells securities (or "turns over" its portfolio). A higher portfolio turnover may indicate higher transaction costs and may result in higher taxes when Fund shares are held in a taxable account. These costs, which are not reflected in annual fund operating expenses or in the example, affect the Fund's performance. During the most recent fiscal year, the Fund's portfolio turnover rate was 406% of the average value of its portfolio.

Principal Investment Strategies

Under normal market conditions, the Fund seeks to achieve its investment objectives by investing in income-oriented exchange traded funds ("ETFs") that invest in (i) bonds, bank loans, floating rate bonds and debt and municipal debt issued by domestic, foreign and emerging market issuers; (ii) obligations issued or guaranteed by the United States government, its agencies or instrumentalities, including U.S. treasuries (with an average duration of 1-20 years); and (iii) cash and cash equivalents (including money market funds). The ETFs' investments can include high-yield instruments ("junk bonds"). The Fund may also invest in these types of securities directly. The Fund considers emerging market issues to be those of countries represented in the MSCI Emerging Markets Index.

The Fund's advisor, AXS Investments LLC (the "Advisor"), uses a proprietary tactical allocation model to invest the Fund's assets in cash investments when market conditions become unfavorable. The Fund invests directly or indirectly in securities of any maturity, duration or credit quality when the model determines that the market for those securities is stable or trending upwards and either Treasuries or cash and cash equivalents when the model determines that the market for those securities is trending downwards. By tactically allocating its investments among the securities described above, the Fund seeks to reduce its exposure to declines in the market, thereby potentially limiting portfolio volatility in down-trending markets. Duration is a measure used to determine the sensitivity of a security's price to changes in interest rates. The longer a security's duration, the more sensitive it will be to changes in interest rates. For example, if a bond has a duration of five years, a 1% rise in rates would result in a 5% decline in share price. If a bond has a duration of ten years, a 1% rise in interest rates would result in a shareholder. For example, if a security is the date on which a stock issuer must repay the original principal borrowed from a shareholder. For example, if a security has a maturity of five years, the issuer will pay the investor the face value of the security five years after its purchase.

The Advisor's model considers macro market data and other market-based inputs and metrics to identify market trends. When making investment decisions for the Fund, the portfolio managers consider both the outputs of the model as well as an assessment of current market conditions, the average credit quality of the portfolio, the average duration of the portfolio and other factors. When the Fund is invested in high yield instruments, the portfolio managers consider the net returns of those high yield instruments relative to the risk they pose.

The Fund may also use options such as covered calls or protective puts on positions to reduce risk.

Principal Risks of Investing

Risk is inherent in all investing and you could lose money by investing in the Fund. A summary description of certain principal risks of investing in the Fund is set forth below. Before you decide whether to invest in the Fund, carefully consider these risk factors associated with investing in the Fund, which may cause investors to lose money. There can be no assurance that the Fund will achieve its investment objectives.

Market Risk. The market price of a security or instrument may decline, sometimes rapidly or unpredictably, due to general market conditions that are not specifically related to a particular company, such as real or perceived adverse economic, political or geopolitical conditions throughout the world, changes in the general outlook for corporate earnings, changes in interest or currency rates, or adverse investor sentiment generally. The market value of a security or instrument also may decline because of factors that affect a particular industry or industries, such as tariffs, labor shortages or increased production costs and competitive conditions within an industry. In addition, local, regional or global events such as war, acts of terrorism, trade disputes, supply chain disruptions, cybersecurity events, the spread of infectious illness or other public health issues, natural disasters or climate events, or other events could have a significant impact on a security or instrument. The increasing interconnectivity between global economies and financial markets increases the likelihood that events or conditions in one region or financial market may adversely impact issuers in a different country, region or financial market.

ETF Risk. Investing in an ETF will provide the Fund with exposure to the securities comprising the index on which the ETF is based and will expose the Fund to risks similar to those of investing directly in those securities. Shares of ETFs typically trade on securities exchanges and may at times trade at a premium or discount to their net asset values. In addition, an ETF may not replicate exactly the performance of the benchmark index it seeks to track for a number of reasons, including transaction costs incurred by the ETF, the temporary unavailability of certain index securities in the secondary market or discrepancies between the ETF and the index with respect to the weighting of securities or the number of securities held. Investing in ETFs, which are investment companies, involves duplication of advisory fees and certain other expenses. The Fund will pay brokerage commissions in connection with the purchase and sale of shares of ETFs.

Fixed Income Securities Risk. The prices of fixed income securities respond to economic developments, particularly interest rate changes, as well as to changes in an issuer's credit rating or market perceptions about the creditworthiness of an issuer. Generally fixed income securities decrease in value if interest rates rise and increase in value if interest rates fall, and longer-term and lower rated securities are more volatile than shorter-term and higher rated securities.

Bank Loan Risk. The market for bank loans may not be highly liquid and the Fund may have difficulty selling them. These investments expose the Fund to the credit risk of both the financial institution and the underlying borrower.

Cash and Cash Equivalents Risk. When the Fund is out of the market and invests in cash and cash equivalents, there is a risk that the market will begin to rise rapidly, and the Fund will not be able to reinvest its cash positions into areas of the advancing market quickly enough to capture the initial returns of changing market conditions.

Credit Risk. If an issuer or guarantor of a debt security held by the Fund or a counterparty to a financial contract with the Fund defaults or is downgraded or is perceived to be less creditworthy, or if the value of the assets underlying a security declines, the value of the Fund's portfolio will typically decline.

High Yield ("Junk") Bond Risk. High yield bonds are debt securities rated below investment grade (often called "junk bonds"). Junk bonds are speculative, involve greater risks of default, downgrade, or price declines and are more volatile and tend to be less liquid than investment-grade securities. Companies issuing high yield bonds are less financially strong, are more likely to encounter financial difficulties, and are more vulnerable to adverse market events and negative sentiments than companies with higher credit ratings.

Floating Rate Risk. Changes in short-term market interest rates will directly affect the yield on Fund shares whose investments are normally invested in floating rate debt. If short-term market interest rates fall, the yield on the Fund's shares will also fall. Conversely, when short-term market interest rates rise, because of the lag between changes in such short-term rates and the resetting of the floating rates on the floating rate debt in the Fund's portfolio, the impact of rising rates will be delayed to the extent of such lag.

Municipal Bond Risk. The value of municipal bonds that depend on a specific revenue source or general revenue source to fund their payment obligations may fluctuate as a result of changes in the cash flows generated by the revenue source(s) or changes in the priority of the municipal obligation to receive the cash flows generated by the revenue source(s). In addition, changes in federal tax laws or the activity of an issuer may adversely affect the tax-exempt status of municipal bonds. There is no guarantee that a municipality will pay interests or repay principal.

Foreign Investment Risk. The prices of foreign securities may be more volatile than the prices of securities of U.S. issuers because of economic and social conditions abroad, political developments, and changes in the regulatory environments of foreign countries. Changes in exchange rates and interest rates, and the imposition of sanctions, confiscations, trade restrictions (including tariffs) and other government restrictions by the United States and/or other governments may adversely affect the values of the Fund's foreign investments. Foreign companies are generally subject to different legal and accounting standards than U.S. companies, and foreign financial intermediaries may be subject to less supervision and regulation than U.S. financial firms.

Emerging Markets Risk. Many of the risks with respect to foreign investments are more pronounced for investments in issuers in developing or emerging market countries. Emerging market countries tend to have more government exchange controls, more volatile interest and currency exchange rates, less market regulation, and less developed and less stable economic, political and legal systems than those of more developed countries. There may be less publicly available and reliable information about issuers in emerging markets than is available about issuers in more developed markets. In addition, emerging market countries may experience high levels of inflation and may have less liquid securities markets and less efficient trading and settlement systems.

Currency Risk. If the Fund invests in securities that trade in, and receive revenues in, foreign currencies, it will be subject to the risk that those currencies will decline in value relative to the U.S. dollar, or, in the case of hedging positions, that the U.S. dollar will decline in value relative to the currency being hedged. As a result, the Fund's investments in foreign currency-denominated securities may reduce the Fund's returns.

Derivatives Risk. Derivatives include instruments and contracts that are based on and valued in relation to one or more underlying securities, financial benchmarks, indices, or other reference obligations or measures of value. Using derivatives, such as options, exposes the Fund to additional or heightened risks, including leverage risk, liquidity risk, valuation risk, market risk, counterparty risk, and credit risk. Derivatives transactions can be highly illiquid and difficult to unwind or value, they can increase Fund volatility, and changes in the value of a derivative held by the Fund may not correlate with the value of the underlying instrument or the Fund's other investments. Many of the risks applicable to trading the instruments underlying derivatives are also applicable to derivatives trading. However, derivatives are subject to additional risks such as operational risk, including settlement issues, and legal risk, including that underlying documentation is incomplete or ambiguous. For derivatives that are required to be cleared by a regulated clearinghouse, other risks may arise from the Fund's relationship with a brokerage firm through which it submits derivatives trades for clearing, including in some cases from other clearing customers of the brokerage firm.

Options Risk. Purchasing put and call options are highly specialized activities and entail greater than ordinary investment risks. The Fund may not fully benefit from or may lose money on an option if changes in its value do not correspond as anticipated to changes in the value of the underlying securities. If the Fund is not able to sell an option held in its portfolio, it would have to exercise the option to realize any profit and would incur transaction costs upon the purchase or sale of the underlying securities. Ownership of options involves the payment of premiums, which may adversely affect the Fund's performance. To the extent that the Fund invests in over-the-counter options, the Fund may be exposed to counterparty risk.

Government-Sponsored Entities Risk. The Fund's investment in U.S. government obligations may include securities issued or guaranteed as to principal and interest by the U.S. government, or its agencies or instrumentalities. There can be no assurance that the U.S. government would provide financial support to its agencies or instrumentalities (including government-sponsored enterprises) when it is not obligated to do so.

Model Risk. Like all quantitative analysis, the Advisor's investment model carries a risk that the mathematical model used might be based on one or more incorrect assumptions. Rapidly changing and unforeseen market dynamics could also lead to a decrease in short term effectiveness of the Advisor's algorithmic model. No assurance can be given that the Fund will be successful under all or any market conditions.

Portfolio Turnover Risk. Active and frequent trading of the Fund's portfolio securities may lead to higher transaction costs and may result in a greater number of taxable transactions than would otherwise be the case, which could negatively affect the Fund's performance. A high rate of portfolio turnover is 100% or more.

Management and Strategy Risk. The value of your investment depends on the judgment of the Fund's advisor about the quality, relative yield, value or market trends affecting a particular security, industry, sector or region, which may prove to be incorrect.

Cybersecurity Risk. Cybersecurity incidents may allow an unauthorized party to gain access to Fund assets, customer data (including private shareholder information), or proprietary information, or cause the Fund, the Advisor, and/or other service providers (including custodians, sub-custodians, transfer agents and financial intermediaries) to suffer data breaches, data corruption or loss of operational functionality. In an extreme case, a shareholder's ability to exchange or redeem Fund shares may be affected. Issuers of securities in which the Fund invests are also subject to cybersecurity risks, and the value of those securities could decline if the issuers experience cybersecurity incidents.

Recent Market Events. Periods of market volatility may occur in response to market events, public health emergencies, natural disasters or climate events, and other economic, political, and global macro factors. For example, in recent years the large expansion of government deficits and debt as a result of government actions to mitigate the effects of the COVID-19 pandemic and inflation have resulted in extreme volatility in the global economy and in global financial markets. In addition, military conflicts and wars, such as Russia's invasion of Ukraine and the war among Israel, Hamas and other militant groups in the Middle East, have increased tensions in Europe and the Middle East and have caused and could continue to cause market disruptions in the regions and globally. These and other similar events could be prolonged and could adversely affect the value and liquidity of the Fund's investments, impair the Fund's ability to satisfy redemption requests, and negatively impact the Fund's performance.

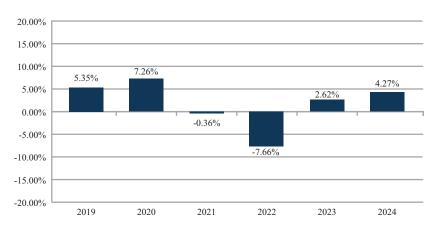
Performance

The bar chart and table below provide some indication of the risks of investing in the Fund by showing changes in the Fund's performance from year to year for Class I shares and by showing how the average annual total returns of each class of the Fund compare with the average annual total returns of the Bloomberg U.S. Aggregate Bond Index, a broad-based market index. Updated performance information is available at the Fund's website, www.axsinvestments.com or by calling the Fund at 1-833-AXS-ALTS (1-833-297-2587). The Fund's past performance, before and after taxes, is not necessarily an indication of how the Fund will perform in the future.

The Fund acquired the assets and liabilities of the ACM Tactical Income Fund, a series of Northern Lights Fund Trust III (the "Predecessor Fund"), following the reorganization of the Predecessor Fund on April 28, 2023. As a result of the reorganization, the Fund is the accounting successor of the Predecessor Fund. Performance results shown in the bar chart and performance table below for the periods prior to the reorganization reflect the performance of the Predecessor Fund prior to the commencement of the Fund's operations.

Calendar-Year Total Return (before taxes) for Fund Class I Shares

For each calendar year at NAV



Highest Calendar Quarter Return at NAV	4.18%	Quarter Ended 6/30/2020
Lowest Calendar Quarter Return at NAV	(2.93)%	Quarter Ended 6/30/2022

Average Annual Total Returns			Since Inception
(for periods ended December 31, 2024)	One Year	Five Years	(12/31/2018)
Class I Shares – Return Before Taxes	4.27%	1.09%	1.79%
Class I Shares – Return After Taxes on Distributions*	2.27%	(0.50)%	0.19%
Class I Shares – Return After Taxes on Distributions and Sale of Fund			
Shares*	2.56%	0.19%	0.73%
Bloomberg U.S. Aggregate Bond Index** (reflects no deduction for fees,			
expenses or taxes)	1.25%	(0.33)%	1.13%

* After-tax returns are calculated using the historical highest individual federal marginal income tax rates and do not reflect the impact of state and local taxes. Actual after-tax returns depend on an investor's tax situation and may differ from those shown. After-tax returns shown are not relevant to investors who hold their Fund shares through tax-deferred arrangements, such as 401(k) plans or individual retirement accounts.

** The Bloomberg U.S. Aggregate Bond Index is an unmanaged index comprised of U.S. investment grade, fixed rate bond market securities, including government, government agency, corporate and mortgage-backed securities between one and ten years. Investors cannot invest directly in an index.

Investment Advisor

AXS Investments LLC is the Fund's investment advisor.

Portfolio Manager

Parker Binion, Portfolio Manager, Chief of Compliance and Head of Investments of the Advisor, has served as portfolio manager of the Fund since the Fund's inception following the reorganization of the Predecessor Fund. Travis Trampe, Portfolio Manager of the Advisor, has served as portfolio manager of the Fund since May 2024. Messrs. Binion and Trampe are jointly and primarily responsible for the day-to-day management of the Fund's portfolio.

Purchase and Sale of Fund Shares

To purchase shares of the Fund, you must invest at least the minimum amount.

Minimum Investments	To Open Your Account	To Add to Your Account
Class I Shares		
All Accounts	\$5,000	None

Fund shares are redeemable on any business day the New York Stock Exchange (the "NYSE") is open for business, by written request or by telephone.

Tax Information

The Fund's distributions are generally taxable, and will ordinarily be taxed as ordinary income, qualified dividend income or capital gains, unless you are investing through a tax-advantaged arrangement, such as a 401(k) plan or an individual retirement account. Shareholders investing through such tax-advantaged arrangements may be taxed later upon withdrawal of monies from those arrangements.

Payments to Broker-Dealers and Other Financial Intermediaries

If you purchase shares of the Fund through a broker-dealer or other financial intermediary (such as a bank), the Fund and its related companies may pay the intermediary for the sale of Fund shares and related services. These payments may create a conflict of interest by influencing the broker-dealer or other intermediary and your salesperson to recommend the Fund over another investment. Ask your salesperson or visit your financial intermediary's website for more information.

SUMMARY SECTION — AXS FTSE VENTURE CAPITAL RETURN TRACKER FUND

Investment Objectives

The investment objective of the AXS FTSE Venture Capital Return Tracker Fund (the "Fund") is to provide investment results that, before fees and expenses, correspond generally to the price performance of a specific benchmark designed to track the aggregate performance of U.S. venture capital-backed companies. The Fund's current benchmark is the FTSE Venture Capital Index (the "Underlying Index").

Fees and Expenses of the Fund

This table describes the fees and expenses that you may pay if you buy, hold, and sell shares of the Fund. You may pay other fees, such as brokerage commissions and other fees to financial intermediaries, which are not reflected in the table and example below.

You may qualify for sales charge discounts if you and your family invest, or agree to invest in the future, at least \$25,000 in Class A shares of the Fund. More information about these and other discounts is available from your financial professional and in the section titled "YOUR ACCOUNT WITH THE FUNDS — Purchase of Shares/Class A Shares Purchase Program" on page 98, "YOUR ACCOUNT WITH THE FUNDS — Purchase of Shares/Class C Shares Purchase Programs" on page 100, and in "APPENDIX A — Waivers and Discounts Available from Intermediaries" on page 124 of the Prospectus.

	Class A Shares	Class C Shares	Class I Shares
Shareholder Fees			
(fees paid directly from your investment)			
Maximum sales charge (load) imposed on purchases			
(as a percentage of offering price)	5.75%	None	None
Maximum deferred sales charge (load) (as a percentage of the			
lesser of the value redeemed or the amount invested)	None	$1.00\%^{1}$	None
Redemption fee if redeemed within 30 days of purchase			
(as a percentage of amount redeemed)	1.00%	1.00%	1.00%
Wire fee	\$20	\$20	\$20
Overnight check delivery fee	\$25	\$25	\$25
Retirement account fees (annual maintenance fee)	\$15	\$15	\$15
Annual Fund Operating Expenses			
(expenses that you pay each year as a percentage of the value of your			
investment)			
Management fees	1.25%	1.25%	1.25%
Distribution and service (Rule 12b-1) fees	0.25%	1.00%	None
Other expenses	0.47%	0.47%	0.47%
Total annual fund operating expenses	1.97%	2.72%	1.72%
Fees waived and/or expenses reimbursed ²	(0.22)%	(0.22)%	(0.22)%
Total annual fund operating expenses after waiving fees			
and/or reimbursing expenses ²	1.75%	2.50%	1.50%

1 Class C Shares are subject to a CDSC of 1.00% on any shares sold within 12 months of the date of purchase.

2 The Fund's advisor has contractually agreed to waive its fees and/or pay for operating expenses of the Fund to ensure that total annual fund operating expenses (excluding, as applicable, taxes, leverage interest, brokerage commissions, dividend and interest expenses on short sales, acquired fund fees and expenses (as determined in accordance with Form N-1A), expenses incurred in connection with any merger or reorganization, and extraordinary expenses (such as litigation expenses) do not exceed 1.75%, 2.50% and 1.50% of the average daily net assets of Class A shares, Class C shares, and Class I shares of the Fund, respectively. This agreement is effective through January 31, 2026, and it may be terminated before that date only by Trust's Board of Trustees. The advisor is permitted to seek reimbursement from the Fund, subject to certain limitations, of fees waived or payments made by the Advisor to the Fund for a period ending three years from the date of the waiver or payment. Such reimbursement may be requested from the Fund if the reimbursement will not cause the Fund's annual expense ratio to exceed the lesser of (a) the expense limitation in effect at the time such fees were waived or payments made, or (b) the expense limitation in effect at the time of the reimbursement. Reimbursements of fees waived or payments made will be made on a "first in, first out" basis so that the oldest fees waived or payments are satisfied first.

Example

This example is intended to help you compare the cost of investing in the Fund with the cost of investing in other mutual funds. The example assumes that you invest \$10,000 in the Fund for the time periods indicated and then redeem all of your shares at the end of those periods. The example also assumes that your investment has a 5% return each year and that the Fund's operating expenses remain the same. The example reflects the Fund's contractual fee waiver and/or expense reimbursement only for the term of the contractual fee waiver and/or expense reimbursement.

Although your actual costs may be higher or lower, based on these assumptions your costs would be:

	One Year	Three Years	Five Years	Ten Years
Class A Share	\$743	\$1,138	\$1,557	\$2,722
Class C Shares	\$353	\$824	\$1,420	\$3,035
Class I Shares	\$153	\$520	\$913	\$2,012

You would pay the following expenses if you did not redeem your shares:

	One Year	Three Years	Five Years	Ten Years
Class C Shares	\$253	\$824	\$1,420	\$3,035

Portfolio Turnover

The Fund pays transaction costs, such as commissions, when it buys and sells securities (or "turns over" its portfolio). A higher portfolio turnover may indicate higher transaction costs and may result in higher taxes when Fund shares are held in a taxable account. These costs, which are not reflected in annual fund operating expenses or in the example, affect the Fund's performance. During the Fund's most recent fiscal year, the portfolio turnover rate was 29% of the average value of its portfolio.

Principal Investment Strategies

The Fund seeks to provide investment results that, before fees and expenses, correspond generally to the price performance of the FTSE Venture Capital Index (the "Underlying Index"). The Underlying Index seeks to replicate the aggregate gross performance of U.S. venture capital-backed companies by exclusively holding publicly listed assets. These publicly listed assets may be companies of any market capitalization; however, it generally focuses on companies with large capitalizations. **The Fund does not invest in venture capital funds or start-up companies**.

In seeking to track the Underlying Index, the Fund invests in publicly-traded equity securities that are either components of the Underlying Index or are determined by the Fund's investment advisor to have substantially similar risk and return characteristics, in the aggregate, as the Underlying Index. Under normal circumstances, the Fund will invest at least 80% of its net assets, plus any borrowings for investment purposes, in the component publicly listed assets included in the Underlying Index. This policy is not fundamental and may be changed by the Board of Trustees upon 60 days' written notice to shareholders.

The Fund also invests in total return swaps designed to provide exposure to the characteristics of venture capital-backed companies. Swaps, which are a type of derivative, will create economic leverage in the Fund's portfolio. Leverage may magnify, sometimes significantly, the Fund's exposure to any increase or decrease in prices associated with the assets held by the Fund resulting in increased volatility in the value of the Fund's portfolio. The Fund's investments in swaps

are subject to limits on leverage imposed by the Investment Company Act of 1940, as amended (the "1940 Act") Act and related guidance from the Securities and Exchange Commission ("SEC"). To comply with SEC guidance, the Fund generally will be required to segregate or earmark liquid assets or enter into offsetting positions to cover its current obligation with respect to any swap. The Fund also may invest in other investment companies, including ETFs, to gain exposure to the returns of the Underlying Index.

To the extent the Underlying Index is concentrated in a particular industry, the Fund's investment exposure will necessarily be concentrated in that industry. Currently, the Underlying Index has significant exposure to industries within the technology sector.

The Fund is a "commodity pool" under the Commodity Exchange Act ("CEA"), and the Advisor is a "commodity pool operator" registered with and regulated by the Commodities Futures Trading Commission ("CFTC"). As a result, additional CFTC-mandated disclosure, reporting and recordkeeping obligations apply with respect to the Fund under CFTC and SEC harmonized regulations.

The Fund's investment strategy typically results in an annual portfolio turnover rate in excess of 100% of the average value of the Fund's portfolio.

Principal Risks of Investing

Risk is inherent in all investing and you could lose money by investing in the Fund. A summary description of certain principal risks of investing in the Fund is set forth below. Before you decide whether to invest in the Fund, carefully consider these risk factors associated with investing in the Fund, which may cause investors to lose money. There can be no assurance that the Fund will achieve its investment objective.

Market Risk. The market price of a security or instrument may decline, sometimes rapidly or unpredictably, due to general market conditions that are not specifically related to a particular company, such as real or perceived adverse economic, political or geopolitical conditions throughout the world, changes in the general outlook for corporate earnings, changes in interest or currency rates, or adverse investor sentiment generally. The market value of a security or instrument also may decline because of factors that affect a particular industry or industries, such as tariffs, labor shortages or increased production costs and competitive conditions within an industry. In addition, local, regional or global events such as war, acts of terrorism, international conflicts, trade disputes, supply chain disruptions, cybersecurity events, the spread of infectious illness or other public health issues, natural disasters or climate events, or other events could have a significant impact on a security or instrument. The increasing interconnectivity between global economies and financial markets increases the likelihood that events or conditions in one region or financial market may adversely impact issuers in a different country, region or financial market.

Equity Risk. The value of the equity securities held by the Fund may fall due to general market and economic conditions, perceptions regarding the industries in which the issuers of securities held by the Fund participate, or factors relating to specific companies in which the Fund invests.

Market Capitalization Risk. Larger, more established companies may be unable to attain the high growth rates of successful, smaller companies during periods of economic expansion. The securities of small-capitalization and mid-capitalization companies may be subject to more abrupt or erratic market movements and may have lower trading volumes or more erratic trading than securities of larger, more established companies or market averages in general. In addition, such companies typically are more likely to be adversely affected than large capitalization companies by changes in earning results, business prospects, investor expectations or poor economic or market conditions.

Venture Capital Investing Risk. Although the Fund's Underlying Index does not include securities of venture capital funds or companies funded by venture capital funds, it does seek to mimic the risk and return characteristics of U.S. venture capital-backed companies The Fund obtains exposures substantially similar to those of its Underlying Index and, therefore, is subject to the risks associated with venture-capital-backed companies. Venture capital is a type of equity financing that addresses the funding needs of entrepreneurial companies that for reasons of size, assets, and stage of development cannot seek capital from more traditional sources, such as public markets

and banks. Because investing in new or very early companies inherently carries a degree of risk, including the risk that a company will fail, the returns of the venture capital backed companies may be subject to greater volatility than the returns of more established publicly traded companies. As a result, the Fund's returns also may experience greater volatility than a direct or indirect investment in more established public companies.

Tracking Error Risk. The Fund's return may not match or achieve a high degree of correlation with the return of the Underlying Index. The Underlying Index's return may not match or achieve a high degree of correlation with the return of U.S. venture capital backed companies.

Licensing Risk. The Fund relies on licenses that permit the Fund to use the Underlying Index and associated trade names, trademarks, and service market (the "Intellectual Property") in connection with the name and investment strategies of the Fund. Such licenses may be terminated by the licensor and, as a result, the Fund may lose its ability to use the Intellectual Property. There is also no guarantee that the applicable licensor has all rights to license the Intellectual Property for use by the Fund. Accordingly, in the event a license is terminated or a licensor does not have rights to license the Intellectual Property, it may have a significant effect on the operation of the Fund and may result in a change in the investment policy or closure of the Fund.

Index Provider Risk. There is no assurance that the Index provider, or any agents that act on its behalf, will compile the Index accurately, or that the Index will be determined, maintained, constructed, reconstituted, rebalanced, composed, calculated or disseminated accurately. The Index provider relies on an independent calculation agent to calculate and disseminate the Index accurately. Any losses or costs associated with errors made by the Index provider or its agents generally will be borne by the Fund and its shareholders.

Third Party Data Risk. The composition of the index is heavily dependent on proprietary information and data supplied by a third party ("Third Party Data"). When Third Party Data prove to be incorrect or incomplete, any decisions made in reliance thereon may lead to the inclusion or exclusion of securities from the index that would have been excluded or included had the Third Party Data been correct and complete. If the composition of the Index reflects such errors, the Fund's portfolio can be expected to reflect the errors, too.

Concentration Risk. The Fund may concentrate its investments in a particular industry or group of industries to the extent that the Underlying Index concentrates in an industry or group of industries. To the extent that the Fund's investments are concentrated in or significantly exposed to a particular industry or sector, the Fund will be susceptible to loss due to adverse occurrences affecting that industry or sector. The Fund will be subject to the risk that economic, political or other conditions that have a negative effect on that industry or sector may adversely affect the Fund to a greater extent than if the Fund's assets were invested in a wider variety of industries or sectors. The Fund's concentration in certain industries or sectors will vary depending on the composition of the Underlying Index. Currently, the Underlying Index has significantly affected by intense competition, consumer preferences, problems with product compatibility and government regulation.

Derivatives Risk. Derivatives include instruments and contracts that are based on and valued in relation to one or more underlying securities, financial benchmarks, indices, or other reference obligations or measures of value. Major types of derivatives include futures, options, swaps and forward contracts. Using derivatives exposes the Fund to additional or heightened risks, including leverage risk, liquidity risk, valuation risk, market risk, counterparty risk, and credit risk. Derivatives transactions can be highly illiquid and difficult to unwind or value, they can increase Fund volatility, and changes in the value of a derivative held by the Fund may not correlate with the value of the underlying instrument or the Fund's other investments. Many of the risks applicable to trading the instruments underlying derivatives are also applicable to derivatives trading. However, derivatives are subject to additional risks such as operational risk, including settlement issues, and legal risk, including that underlying documentation is incomplete or ambiguous. For derivatives that are required to be cleared by a regulated clearinghouse, other risks may arise from the Fund's relationship with a brokerage firm through which it submits derivatives trades for clearing, including in some cases from other clearing customers of the brokerage firm.

Counterparty Risk. The derivative contracts entered into by the Fund may be privately negotiated in the over-the-counter market. These contracts also involve exposure to credit risk, since contract performance depends in part on the financial condition of the counterparty. Relying on a counterparty exposes the Fund to the risk that a counterparty will not settle a transaction in accordance with its terms and conditions because of a dispute over the terms of the contract (whether or not bona fide) or because of a credit or liquidity problem, which could cause the Fund to suffer a loss. If a counterparty defaults on its payment obligations to the Fund, this default could cause the value of an investment in the Fund to decrease. In addition, to the extent the Fund deals with a limited number of counterparties, it will be more susceptible to the credit risks associated with those counterparties. The Fund is neither restricted from dealing with any particular counterparty nor from concentrating any or all of its transactions with one counterparty. The ability of the Fund to transact business with any one or number of counterparties and the absence of a regulated market to facilitate settlement may increase the potential for losses by the Fund.

Credit Risk. If an issuer or guarantor of a debt security held by the Fund or a counterparty to a financial contract with the Fund defaults or is downgraded or is perceived to be less creditworthy, or if the value of the assets underlying a security declines, the value of the Fund's portfolio will typically decline.

Leveraging Risk. Certain Fund transactions, such as entering into derivatives, may give rise to a form of leverage. Leverage can magnify the effects of changes in the value of the Fund's investments and make the Fund more volatile. Leverage creates a risk of loss of value on a larger pool of assets than the Fund would otherwise have had, potentially resulting in the loss of all assets. The Fund may also have to sell assets at inopportune times to satisfy its obligations in connection with such transactions.

Liquidity Risk. The Fund may not be able to sell some or all of the investments that it holds due to a lack of demand in the marketplace or other factors such as market turmoil, or if the Fund is forced to sell an illiquid asset to meet redemption requests or other cash needs it may only be able to sell those investments at a loss. The Fund intends to invest in swaps, and it may be difficult or impossible for the Fund to liquidate such investments. Illiquid assets may also be difficult to value.

Management and Strategy Risk. The value of your investment depends on the judgment of the Fund's advisor about the quality, relative yield, value or market trends affecting a particular security, industry, sector or region, which may prove to be incorrect.

ETF and Mutual Fund Risk. Investing in ETFs or mutual funds (including other funds managed by the Fund's advisor) will provide the fund with exposure to the risks of owning the underlying securities the ETFs or mutual funds hold. Shares of ETFs typically trade on securities exchanges and may at times trade at a premium or discount to their net asset values. In addition, an ETF or a mutual fund, if the mutual fund is an index fund, may not replicate exactly the performance of the benchmark index it seeks to track for a number of reasons, including transaction costs incurred by the ETF or mutual fund, the temporary unavailability of certain index securities in the secondary market, or discrepancies between the ETF or mutual fund and the index with respect to the weighting of securities or the number of securities held. It may be more expensive for the Fund to invest in an ETF or mutual funds, which are investment companies, involves duplication of advisory fees and certain other expenses. The Fund will pay brokerage commissions in connection with the purchase and sale of shares of ETFs. In addition, the Fund may invest in underlying funds which invest a larger portion of their assets in one or more sectors than many other mutual funds, and thus will be more susceptible to negative events affecting those sectors.

Sector Focus Risk. The Fund may invest a larger portion of its assets in one or more sectors than many other mutual funds, and thus will be more susceptible to negative events affecting those sectors. For example, as of September 30, 2024, 28.9% of the Fund's assets were invest in the information technology sector. Companies in the information technology sector can be significantly affected by intense competition, consumer preferences, problems with product compatibility and government regulation.

Government Intervention and Regulatory Changes Risk. In response to the global financial crisis that began in 2007, which caused a significant decline in the value and liquidity of many securities and unprecedented volatility in the markets, the U.S. government and the Federal Reserve, as well as certain foreign governments and their central banks took steps to support financial markets, including by keeping interest rates low. Similar steps were taken again in 2020 in an effort to support the economy during the coronavirus pandemic. In 2022, the Federal Reserve began to unwind its balance sheet by not replacing existing bond holdings as they mature ("Quantitative Tightening"). Also in 2022, the Federal Reserve began raising the federal funds rate in an effort to fight inflation. Government interventions such as those described above may not work as intended, particularly if the efforts are perceived by investors as being unlikely to achieve the desired results. In addition, legal and regulatory changes could occur that may adversely affect the Fund, its investments, and its ability to pursue its investment strategies and/or increase the costs of implementing such strategies. For example, the regulation of derivatives markets has increased over the past several years, and additional future regulation of the derivatives markets may make derivatives more costly, may limit the availability or reduce the liquidity of derivatives, or may otherwise adversely affect the value or performance of derivatives. Any such adverse future developments could impair the effectiveness or raise the costs of the Fund's derivative transactions, impede the employment of the Fund's derivatives strategies, or adversely affect the Fund's performance. The Fund also may be adversely affected by changes in the enforcement or interpretation of existing statutes and rules by governmental regulatory authorities or self-regulatory organizations.

Cybersecurity Risk. Cybersecurity incidents may allow an unauthorized party to gain access to Fund assets, customer data (including private shareholder information), or proprietary information, or cause the Fund, the Advisor, and/or other service providers (including custodians, sub-custodians, transfer agents and financial intermediaries) to suffer data breaches, data corruption or loss of operational functionality. In an extreme case, a shareholder's ability to exchange or redeem Fund shares may be affected. Issuers of securities in which the Fund invests are also subject to cybersecurity risks, and the value of those securities could decline if the issuers experience cybersecurity incidents.

Recent Market Events. Periods of market volatility may occur in response to market events, public health emergencies, natural disasters or climate events, and other economic, political, and global macro factors. For example, in recent years the large expansion of government deficits and debt as a result of government actions to mitigate the effects of the COVID-19 pandemic and inflation have resulted in extreme volatility in the global economy and in global financial markets. In addition, military conflicts and wars, such as Russia's invasion of Ukraine and the war among Israel, Hamas and other militant groups in the Middle East, have increased tensions in Europe and the Middle East and have caused and could continue to cause market disruptions in the regions and globally. These and other similar events could be prolonged and could adversely affect the value and liquidity of the Fund's investments, impair the Fund's ability to satisfy redemption requests, and negatively impact the Fund's performance.

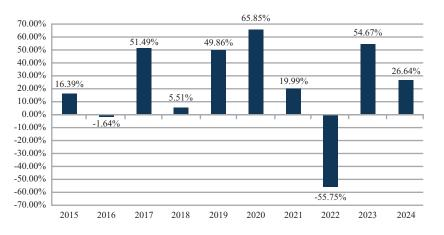
Performance

The bar chart and table below provide some indication of the risks of investing in the Fund by showing changes in the Fund's performance from year to year for Class I shares and by showing how the average annual total returns of each class of the Fund compare with the average annual total returns of the NASDAQ OTC Composite Index, a broad-based market index. Performance for classes other than those shown may vary from the performance shown to the extent the expenses for those classes differ. Updated performance information is available at the Fund's website, www.axsinvestments.com or by calling the Fund at 1-833-AXS-ALTS (1-833-297-2587). The Fund's past performance, before and after taxes, is not necessarily an indication of how the Fund will perform in the future. Sales loads are not reflected in the bar chart, and if those charges were included, returns would be less than those shown.

The Fund acquired the assets and liabilities of the Leland Thomson Reuters Venture Capital Index Fund, a series of Northern Lights Fund Trust III (the "Predecessor Fund"), following the reorganization of the Predecessor Fund on November 20, 2020. As a result of the reorganization, the Fund is the accounting successor of the Predecessor Fund. Performance results shown in the bar chart and the performance table below for the periods prior to the reorganization reflect the performance of the Predecessor Fund prior to commencement of the Fund's operations.

Calendar-Year Total Return (before taxes) for Class I Shares

For each calendar year at NAV



Class I Shares		
Highest Calendar Quarter Return at NAV	42.87%	Quarter Ended 06/30/2020
Lowest Calendar Quarter Return at NAV	(36.91)%	Quarter Ended 06/30/2022

Average Annual Total Returns			
(for periods ended December 31, 2024)	One Year	Five Years	Ten Years
Class I Shares – Return Before Taxes	26.64%	11.52%	16.81%
Class I Shares – Return After Taxes on Distributions ¹	26.64%	8.71%	13.92%
Class I Shares – Return After Taxes on Distributions and Sale of Fund Shares ¹	15.77%	8.29%	12.78%
Class A Shares – Return Before Taxes	19.02%	9.94%	15.94%
Class C Shares – Return Before Taxes	24.38%	10.41%	
NASDAQ OTC Composite Index ² (reflects no deductions for fees,			
expenses or taxes)	29.57%	17.49%	16.20%

- 1 After-tax returns are calculated using the historical highest individual federal marginal income tax rates and do not reflect the impact of state and local taxes. Actual after-tax returns depend on an investor's tax situation and may differ from those shown. After-tax returns shown are not relevant to investors who hold their Fund shares through tax-deferred arrangements, such as 401(k) plans or individual retirement accounts. After-tax returns are shown for Class I Shares only and after-tax returns for classes other than Class I will vary from returns shown for Class I Shares.
- 2 The NASDAQ OTC Composite Index a market capitalization-weighted index of more than 2,500 stocks listed on the NASDAQ stock exchange. It is a broad index that is heavily weighted toward the important technology sector. The index is composed of both domestic and international companies.

Investment Advisor

AXS Investments LLC (the "Advisor") is the Fund's investment advisor.

Portfolio Managers

Parker Binion, Portfolio Manager, Chief of Compliance and Head of Investments of the Advisor, has served as portfolio managers of the Fund since January 2022, and Travis Trampe, Portfolio Manager of the Advisor, has served as a portfolio manager of the Fund since November 2022. Messrs. Binion and Trampe are jointly and primarily responsible for the day-to-day management of the Fund's portfolio.

Purchase and Sale of Fund Shares

To purchase shares of the Fund, you must invest at least the minimum amount.

	To Open	To Add to
Minimum Investments	Your Account	Your Account
Class A and C Shares		
Direct Regular Accounts	\$2,500	\$500
Direct Retirement Accounts	\$2,500	\$500
Automatic Investment Plan	\$2,500	\$100
Gift Account For Minors	\$2,500	\$500
Class I Shares		
All Accounts	\$5,000	None

Fund shares are redeemable on any business day the New York Stock Exchange (the "NYSE") is open for business, by written request or by telephone.

Tax Information

The Fund's distributions are generally taxable, and will ordinarily be taxed as ordinary income, qualified dividend income or capital gains, unless you are investing through a tax-advantaged arrangement, such as a 401(k) plan or an individual retirement account. Shareholders investing through such tax-advantaged arrangements may be taxed later upon withdrawal of monies from those arrangements.

Payments to Broker-Dealers and Other Financial Intermediaries

If you purchase shares of the Fund through a broker-dealer or other financial intermediary (such as a bank), the Fund and its related companies may pay the intermediary for the sale of Fund shares and related services. These payments may create a conflict of interest by influencing the broker-dealer or other intermediary and your salesperson to recommend the Fund over another investment. Ask your salesperson or visit your financial intermediary's website for more information.

AXS Adaptive Plus Fund

Investment Objective

The Fund's investment objective is to seek capital appreciation in rising and falling U.S. equity markets. There is no assurance that the Fund will achieve its investment objective.

The Fund's investment objective is not fundamental and may be changed by the Board of Trustees without shareholder approval, upon at least 60 days' prior written notice to shareholders. The Fund's investment strategies and policies may be changed from time to time without shareholder approval or prior written notice, unless specifically stated otherwise in this Prospectus or the SAI.

An investment in the Fund should not be considered a complete investment program. Whether the Fund is an appropriate investment for an investor will depend largely on his or her financial resources and individual investment goals and objectives. Investors who engage in short-term trading or other speculative strategies and styles may not find the Fund to be an appropriate investment vehicle if they want to invest in the Fund for a short period of time.

Principal Investment Strategies

The Fund's primary investment strategies described in this prospectus are the strategies that the Advisor believes are most likely to be important in trying to achieve the Fund's investment objective. You should note, however, that the Fund may use other non-principal strategies and invest in other securities not described in this prospectus, which are disclosed in detail in the Fund's SAI. For a copy of the SAI please call toll free at 1-833-AXS-ALTS (1-833-297-2587) or visit the Fund's website at www.axsinvestments.com.

Under normal market conditions, the Fund seeks to achieve its investment objective by investing in equity-linked call options or swaps that provide exposure to the ProfitScore Capital Management, Inc. ("ProfitScore") trading program (the "Trading Program"), which is designed to produce the returns of the ProfitScore Regime-Adaptive Equity Index (the "Index"). The Index provides varying long and short exposure to U.S. equities and cash equivalents, in an effort to offer risk-adjusted performance greater than that of a portfolio equally distributed across U.S. equities and cash equivalents. Determining Index exposure and allocation is performed in two steps: first, determination of the market environment for U.S. equities (i.e., low volatility or high volatility), and second, capturing the short-term price changes (up and/or down) observed in the respective asset classes (i.e., U.S. equities and cash equivalents) that the Index tracks. Because the Fund cannot invest in the Index directly, the Fund utilizes options and/or swaps to generate returns that correspond directly to the returns of the Trading Program and, indirectly, the Index.

The Trading Program's (and therefore the Index's) investment strategy is based on the concept that equity market efficiency is negatively correlated with volatility. When volatility increases, market efficiency declines, and vice versa. The volatility state of the market determines alpha/beta opportunities. Historically, U.S. equity markets experience low levels of volatility approximately 55% of the time. Low volatility periods are commonly known as bull markets, when longer-term uptrends and the majority of market gains occur. The Index's U.S. equity exposure will attempt to systematically capture beta, which is the return generated from a portfolio that can be attributable to the overall market returns, during low volatility regimes. When volatility is elevated, the Index will adjust its U.S. equity exposure in an attempt to generate alpha, which is a measure of the amount that an investment has returned in comparison to the market or benchmark. The overall goal of the Index is to minimize the effect of U.S. equity volatility on the Index while generating gains in bull or bear markets.

The options and swaps in which the Fund intends to invest are designed to produce returns similar to the Index. The Fund does not invest more than 25% of its net assets with any one option counterparty or swap contract counterparty, subject to compliance with rules under the 1940 Act.

The Advisor allocates the Fund's assets not invested in options or swaps or used as collateral for such investments in U.S. Government securities, such as bills, notes and bonds issued by the U.S. Treasury, and/or other fixed income securities that are rated investment grade by S&P or Moody's, or are of comparable quality at time or purchase, to generate income. Investment grade securities are those rated in the Baa3 or higher categories by Moody's, or in the BBB- or higher categories by S&P, or, if unrated by S&P, or Moody's determined by the Fund's Advisor to be of comparable credit quality. The Fund may invest directly or indirectly in fixed income securities of any maturity. The Fund may also invest in ETFs or money market funds in order to generate income.

The Advisor may sell all or a portion of a position in the Fund's portfolio when, in its opinion, one or more of the following occurs, among other reasons: (1) the security or instrument has achieved its investment expectations; (2) the Advisor identifies more attractive investment opportunities for the Fund; or (3) the Fund requires cash to meet redemption requests.

The Fund is "non-diversified" under the 1940 Act, which means that it may invest more of its assets in fewer issuers than "diversified" mutual funds.

When the Advisor believes that current market, economic, political or other conditions are unsuitable and would impair the pursuit of the Fund's investment objective, the Fund may invest some or all of its assets in cash or cash equivalents, including but not limited to obligations of the U.S. government, money market fund shares, commercial paper, certificates of deposit and/or bankers' acceptances, as well as other interest bearing or discount obligations or debt instruments that carry an investment grade rating by a national rating agency. When the Fund takes a temporary defensive position, the Fund may not achieve its investment objective.

AXS Chesapeake Strategy Fund

Investment Objective

The Fund's investment objective is long-term capital appreciation. There is no assurance that the Fund will achieve its investment objective.

The Fund's investment objective is not fundamental and may be changed by the Board of Trustees without shareholder approval, upon at least 60 days' prior written notice to shareholders. The Fund's investment strategies and policies may be changed from time to time without shareholder approval or prior written notice, unless specifically stated otherwise in this Prospectus or the SAI.

An investment in the Fund should not be considered a complete investment program. Whether the Fund is an appropriate investment for an investor will depend largely on his or her financial resources and individual investment goals and objectives. Investors who engage in short-term trading or other speculative strategies and styles may not find the Fund to be an appropriate investment vehicle if they want to invest in the Fund for a short period of time.

Principal Investment Strategies

The Fund's primary investment strategies described in this prospectus are the strategies that the Advisor believes are most likely to be important in trying to achieve the Fund's investment objective. You should note, however, that the Fund may use other non-principal strategies and invest in other securities not described in this prospectus, which are disclosed in detail in the Fund's SAI. For a copy of the SAI please call toll free at 1-833-AXS-ALTS (1-833-297-2587) or visit the Fund's website at www.axsinvestments.com.

The Fund's principal investment strategies are discussed in the "Fund Summary" section. This section provides more information about these strategies, as well as information about some additional strategies that the Fund's Sub-Advisor uses, or may use, to seek to achieve the Fund's objective.

Additional Information Relating to the Chesapeake Program

The Chesapeake Program is a long-term trend following program that utilizes robust trading systems across a broadly diversified set of markets with a systematic investment approach, focusing on capital preservation while attempting to provide positive annual returns. By engaging a diversified set of markets and robust trading systems, the Sub-Advisor seeks to maximize the profit in each trade by following its trading models generally without human intervention and regardless of market conditions.

The Sub-Advisor analyzes markets, including price movement, market volatility, open interest, and volume, as a means of predicting buy and sell opportunities and discovering any repeating patterns in past historical prices. The Sub-Advisor analyzes a large number of statistical and mathematical formulas and techniques (based on an extensive proprietary and confidential database of market statistics) to search for patterns in data and to develop, use and monitor trading strategies. The Sub-Advisor places primary emphasis on technical analysis (a method of evaluating an investment opportunity by using charts or computer programs to identify patterns in market data, such as price change, rates of change, and changes in volume of trading, open interest and other statistical indicators, in order to project the direction that a market or the price of an investment will move) in assessing buy and sell opportunities.

Trading decisions implemented in accordance with the Chesapeake Program are based on a combination of the Sub-Advisor's trading systems, techniques used to predict market directions, trading discretion, judgment and experience and on market opportunities. The Sub-Advisor's trading methodology is both systematic and strategic. Trading decisions require the exercise of strategic judgment by the Sub-Advisor in evaluating its trading methods that use technical analysis, in their possible modification from time to time, and in their implementation. The Sub-Advisor retains the right to develop and make changes to the Chesapeake Program at its sole discretion. Any such changes will not be deemed to constitute a material change in the Investment Objective or Investment Policy of the relevant Chesapeake Program and may be made without notification to the Fund or the Advisor.

The Fund's return will be derived principally from changes in the value of securities and derivatives of securities held in the Fund's portfolio (including its investment in the Subsidiary), and the Fund's assets consist principally of securities.

The Sub-Advisor may engage in frequent buying and selling of portfolio holdings to achieve the Fund's investment objective.

The Fund invests directly or indirectly through the Subsidiary in the global derivatives markets through its exposure to futures contracts, forward contracts and other derivatives to provide exposure to a variety of global markets for currencies, interest rates, stock market indices, energy resources, metals and agricultural products.

Because the Fund may invest a substantial portion of its assets in the Subsidiary, which may hold some of the investments described in this Prospectus, the Fund may be considered to be investing indirectly in some of those investments through its Subsidiary. For that reason, references to the Fund may also include the Subsidiary.

To the extent the Fund itself owns futures contracts, forward contracts and derivatives, these instruments will have the economic effect of financial leverage. Financial leverage magnifies exposure to the swings in prices of an asset class underlying an investment and results in increased volatility, which means the Fund will have the potential for greater gains, as well as the potential for greater losses, than if the Fund did not employ leverage in its investment activity. Leveraging tends to magnify, sometimes significantly, the effect of any increase or decrease in the Fund's exposure to an asset class and may cause the Fund's NAV to be volatile. For example, if the Sub-Advisor seeks to gain enhanced exposure to a specific asset class through a direct or indirect investment providing leveraged exposure to the class and that investment increases in value, the gain to the Fund will be magnified; however, if that investment decreases in value, the loss to the Fund will be magnified. There is no assurance that the Fund's leveraged exposure to certain investments will enable the Fund to achieve its investment objective.

The Sub-Advisor expects the Fund's NAV over short-term periods to be volatile because of the significant use of, either directly or through its Subsidiary, investments that have a leveraging effect. Volatility is a statistical measurement of the magnitude of up and down asset price fluctuations over time. Rapid and dramatic price swings will result in high volatility. The Fund's returns are expected to be volatile; however, the actual or realized volatility level for longer or shorter periods may be materially higher or lower depending on market conditions.

Subsidiary. Investments in the Subsidiary, which has the same investment objective as the Fund, are expected to provide the Fund with exposure to futures contracts and commodities markets in a manner consistent with the limitations of the federal tax requirements that apply to the Fund to maintain its qualification as a regulated investment company ("RIC"). Applicable federal tax requirements generally limit the degree to which the Fund may invest in the Subsidiary to an amount not exceeding 25% of its total assets. Please refer to "Tax risks" below and the SAI for more information about the organization and management of the Subsidiary.

As with the Fund, the Advisor is responsible for the Subsidiary's day-to-day business pursuant to an investment advisory agreement with the Subsidiary. Under this agreement, the Advisor provides the Subsidiary with the same type of management services, under the same terms, as are provided to the Fund. The investment advisory agreement of the Subsidiary provides for automatic termination upon the termination of the investment advisory agreement with respect to the Fund. Additionally, as with the Fund, the Advisor delegates elements of the management of the Subsidiary's Futures Portfolio to the Fund's Sub-Advisor, which also serves as the Subsidiary's sub-advisor. Under the sub-advisory agreement, the Sub-Advisor provides the Subsidiary with the same type of management services, under the same terms, as are provided to the Fund. The Subsidiary has also entered into separate contracts for the provision of custody, transfer agency, and audit services with the same service providers that provide those services to the Fund. The Fund pays the Advisor a fee for its services. The Advisor has contractually agreed to waive the management fee it receives from the Fund in an amount equal to the management fee paid to the Advisor by the Subsidiary. This undertaking will continue in effect for so long as the Fund invests in the Subsidiary and may not be terminated by the Advisor unless it first obtains the prior approval of the Fund's Board of Trustees for such termination. The Advisor pays the Sub-Advisor an asset-based fee for its services. The Fund will also bear the fees and expenses incurred in connection with the custody, fund accounting, fund administration, and audit services that the Subsidiary receives. The expenses of the Subsidiary are not expected to be material in relation to the value of the Fund's assets and are consolidated into the expenses of the Fund.

To the extent they are applicable to the investment activities of the Subsidiary, the Subsidiary will be managed pursuant to compliance policies and procedures that are the same, in all material respects, as the policies and procedures adopted by the Fund. As a result, the Advisor and Sub-Advisor, in managing the Subsidiary's portfolio, are subject to the same

investment policies and restrictions that apply to the management of the Fund, and, in particular, to the requirements relating to portfolio leverage, liquidity, brokerage, and the timing and method of the valuation of the Subsidiary's portfolio investments and shares of the Subsidiary. These policies and restrictions are described in detail in the Fund's SAI. The Fund's Chief Compliance Officer oversees implementation of the Subsidiary's policies and procedures, and makes periodic reports to the Fund's Board regarding the Subsidiary's compliance with its policies and procedures.

The Fund and the Subsidiary are "commodity pools" under the U.S. Commodity Exchange Act, and the Sub-Advisor is a "commodity pool operator" registered with and regulated by the CFTC.

When the Sub-Advisor believes that current market, economic, political or other conditions are unsuitable and would impair the pursuit of the Fund's investment objective, the Fund may invest some or all of its assets in cash or cash equivalents, including but not limited to high-quality short-term debt securities and money market instruments. These short-term debt securities and money market instruments include: shares of money market mutual funds, commercial paper, certificates of deposit, bankers' acceptances, U.S. government securities and repurchase agreements that carry an investment grade rating by a national rating agency. When the Fund takes a temporary defensive position, the Fund may not achieve its investment objective. The Fund may also invest a substantial portion of its assets in such instruments at any time to maintain liquidity or pending selection of investments in accordance with its policies.

AXS Dynamic Opportunity Fund

Investment Objective

The Fund's investment objective is to seek long-term capital appreciation with a short-term focus on capital preservation. There is no assurance that the Fund will achieve its investment objective.

The Fund's investment objective is not fundamental and may be changed by the Board of Trustees without shareholder approval, upon at least 60 days' prior written notice to shareholders. The Fund's investment strategies and policies may be changed from time to time without shareholder approval or prior written notice, unless specifically stated otherwise in this Prospectus or the Statement of Additional Information ("SAI").

Principal Investment Strategies

Under normal market conditions, the Fund seeks to achieve its investment objective by investing in domestic and foreign (including emerging markets) equity securities of any market capitalization. The Fund may also take long or short positions in index ETFs to hedge the Fund's equity portfolio.

The Advisor selects equity securities for the Fund that are experiencing meaningful breakouts. A "breakout" is a significant movement that involves a combination of price and trading volume in a given security. The Advisor further screens these breakout candidates to ensure they meet certain fundamental and technical criteria as determined by the Advisor such as earnings per share growth, revenue growth, and upward revisions of estimates and profitability of the issuers of the securities. The Advisor intends to sell a security when its price drops a certain percentage from its purchase price ("stop-loss"), or if the price drops below a key technical level (such as the 50-day moving price average for the security) in combination with a rise in trading volume. The Fund has no set holding period for any security and actively trades its portfolio investments, which may result in a high portfolio turnover rate.

The Fund's investment strategies for short positions can include: (1) selling short an ETF or other security that tracks a broad or narrow market index, in hopes of buying the security at a future date at a lower price; (2) selling short common stocks; (3) buying a put option on an ETF or other security that tracks a broad or narrow market index; (4) buying an ETF or other security that is designed to appreciate in value when the value of a broad or narrow market index declines;

(5) selling a covered call option on a security that the Fund owns for the duration of the option period; and (6) holding a short position in an ETF or other security that tracks a broad or narrow market index and adding to the Fund's long positions in particular stocks by a corresponding amount.

The use of short positions or "hedges" is designed to adjust the overall net exposure of the portfolio to limit the Fund's downside exposure to declines in the overall market. A fund's net exposure is the percentage of assets invested in long positions minus the percentage of assets invested in short positions ("hedges"). The net long exposure of the Fund can fluctuate anywhere between 0% long and 100% long. For example, if the Fund is 50% invested in long positions while simultaneously being 50% invested in hedges, the net long exposure would equal zero percent. The Advisor monitors numerous broad market indexes and several key moving averages and intends to close short positions as select market indexes rise above certain moving averages as identified by the Advisor.

When the Advisor believes that current market, economic, political or other conditions are unsuitable and would impair the pursuit of the Fund's investment objective, the Advisor may invest some or all of the Fund's assets in cash or cash equivalents, including but not limited to obligations of the U.S. government, money market fund shares, commercial paper, certificates of deposit and/or bankers acceptances, as well as other interest bearing or discount obligations or debt instruments that carry an investment grade rating by a national rating agency. When the Fund takes a temporary defensive position, the Fund may not achieve its investment objective.

AXS Income Opportunities Fund

Investment Objectives

The Fund's investment objectives are to seek to maximize current income with potential for modest growth of capital. There is no assurance that the Fund will achieve its investment objectives.

The Fund's investment objective is not fundamental and may be changed by the Board of Trustees without shareholder approval, upon at least 60 days' prior written notice to shareholders. The Fund's investment strategies and policies may be changed from time to time without shareholder approval or prior written notice, unless specifically stated otherwise in this Prospectus or the SAI.

An investment in the Fund should not be considered a complete investment program. Whether the Fund is not an appropriate investment for an investor will depend largely on his or her financial resources and individual investment goals and objectives. Investors who engage in short-term trading or other speculative strategies and styles will not find the Fund to be an appropriate investment vehicle if they want to invest in the Fund for a short period of time.

Under normal market conditions, the Fund seeks to achieve its investment objectives by investing in U.S. and non-U.S. securities and investment instruments including, but not limited to, equity securities, debt securities, and derivatives. The Fund's allocation to these various security types and asset classes will vary over time in response to changing market opportunities with the goal of maximizing current income. The Fund may invest without limit in foreign securities, and up to 50% of the Fund's net assets may be invested in the securities of issuers located in emerging markets.

Emerging markets are those countries that are considered to be emerging markets or developing economies by the World Bank or the International Finance Corporation or are included in any of MSCI emerging market indices.

The Fund may invest without limit in equity securities of issuers of any market capitalization, and the Fund will generally invest in the equity securities of REITs and registered investment companies, including ETFs. The Fund may also invest in the equity securities of MLPs. The types of equity securities in which the Fund will generally invest include

common stock, preferred stock, rights, warrants, and depositary receipts. The Fund's investments in depositary receipts may include ADRs, EDRs, and GDRs. The Fund generally invests in dividend paying stocks. The Fund may invest up to 25% of its net assets in IPOs.

The Fund generally invests at least 50% of its net assets in REITs. As a result of its investments in REITs, the Fund is concentrated in the real estate industry.

The Fund may invest without limit in debt securities, provided that no more than 30% of its net assets are invested in debt securities rated below investment grade (known as "junk bonds"). The types of debt securities in which the Fund may invest generally include instruments and obligations of U.S. and non-U.S. corporate and other non-governmental entities, those of U.S. and non-U.S. governmental entities, mortgage-related or mortgage-backed securities, asset-backed securities, ETNs, floating rate loans, convertible securities, inflation-linked debt securities and subordinated debt securities. The Fund invests in debt securities of any duration and with a broad range of maturities, and the Fund's investments may have fixed or variable principal payments.

The Fund may also invest in "Rule 144A" securities, which are privately placed, restricted securities that may only be resold under certain circumstances to other qualified institutional buyers.

The Fund may invest up to 85% of its net assets in derivatives, including options, futures (such as bond, index, interest rate and currency futures, but excluding commodities futures) and swaps (such as credit-default swaps, interest rate swaps and total return swaps). These derivative instruments may be used for investment purposes; to modify or hedge the Fund's exposure to a particular investment or market related risk; to manage the volatility of the Fund; to hedge against adverse changes in the market price of securities, interest rates or currency exchange rates; and as a substitute for purchasing or selling securities.

The Fund may utilize leverage (by borrowing against a line of credit for investment purposes) equal to up to one-third of the value of its assets as part of the portfolio management process. The Fund may also sell securities short with respect to 100% of its net assets and may lend its portfolio securities to generate additional income. A short sale is the sale by the Fund of a security that it does not own in anticipation of purchasing the same security in the future at a lower price to close the short position.

The Advisor generally uses a bottom up approach when selecting equity investments, with an emphasis on dividend yield, earnings growth and valuation. The Fund invests in the equity securities of companies that the Advisor believes offer attractive yields with the potential for long-term capital appreciation. The Advisor evaluates debt securities using traditional fundamental analysis of the issuer to determine credit quality, combined with valuation metrics of the fixed income security, including spread compared to relevant government securities, and yield compared to fixed income securities with similar credit risk. Distressed and below investment grade securities analysis may also include the likelihood of capital appreciation. The Advisor evaluates derivatives based on their ability to meet the Advisor's exposure objective for the derivative. For example, the Advisor may consider the correlation of a derivative to the security or basket of securities it is intended to hedge, or the annualized yield premium on a covered call intended to increase income.

From time to time, the Fund may have a significant portion of its assets in one or more market sectors. In pursuing its investment objectives, the Fund may engage in frequent trading.

The Advisor may sell all or a portion of a position in the Fund's portfolio when, in its opinion, one or more of the following occurs, among other reasons: (1) the security or instrument has achieved its investment expectations; (2) the Advisor identifies more attractive investment opportunities for the Fund; or (3) the Fund requires cash to meet redemption requests.

When the Advisor believes that current market, economic, political or other conditions are unsuitable and would impair the pursuit of the Fund's investment objective, the Fund may invest some or all of its assets in cash or cash equivalents, including but not limited to obligations of the U.S. government, money market fund shares, commercial paper, certificates of deposit and/or bankers' acceptances, as well as other interest bearing or discount obligations or debt instruments that carry an investment grade rating by a national rating agency. When the Fund takes a temporary defensive position, the Fund may not achieve its investment objectives.

AXS Market Neutral Fund

Investment Objective

The Fund seeks long-term growth of capital independent of stock market direction. There is no assurance that the Fund will achieve its investment objective.

The Fund's investment objective is not fundamental and may be changed by the Board of Trustees without shareholder approval, upon at least 60 days' prior written notice to shareholders. The Fund's investment strategies and policies may be changed from time to time without shareholder approval or prior written notice, unless specifically stated otherwise in this Prospectus or the SAI.

An investment in the Fund should not be considered a complete investment program. Whether the Fund is an appropriate investment for an investor will depend largely on his or her financial resources and individual investment goals and objectives. Investors who engage in short-term trading or other speculative strategies and styles may not find the Fund to be an appropriate investment vehicle if they want to invest in the Fund for a short period of time.

Principal Investment Strategies

The Fund seeks to achieve its investment objective by balancing "long" and "short" positions. To do this, the Fund will invest in pairs of equity securities, such as leveraged and inverse exchange-traded funds ("ETFs") as well as equities of U.S. companies, in equalized long and short exposures for which AXS Investments LLC, the Fund's investment advisor (the "Advisor"), believes that the long position of the pairing will outperform the short position over a longer-term basis (at least one-year). Leveraged ETFs are designed to produce returns that are a multiple of the index or security to which they are linked. Inverse ETFs are constructed by using various derivatives for the purpose of profiting from a decline in the value of underlying index or underlying security. The Fund may invest in the securities of issuers of any size.

When the Fund takes a long position, it purchases shares of a stock or ETF outright. The Fund increases in value when the market price of the stock or ETF exceeds the cost per share to acquire the stock or ETF. In addition, the Fund will earn dividend income when dividends are paid on stocks and ETFs owned by the Fund. When the Fund takes a short position, it either: (1) sells at the current market price a stock it does not own but has borrowed, or (2) buys an inverse ETF in anticipation that the market price of the stock or inverse ETF's underlying index or underlying security will decline or underperform the corresponding long positions in the Fund's portfolio. To complete, or close out, a short sale transaction, the Fund buys the same stock in the market at a later date and returns it to the lender. To complete or close out an inverse ETF position, the Fund will sell its shares. In a short sale transaction, the Fund will make money if the market price of the borrowed stock goes down further than the borrowing costs, including dividend expenses when stocks held short pay dividends, and the Fund is able to replace the borrowed stock. While it is not guaranteed, the Advisor expects that dividend income will exceed dividend expense on an annual basis. Alternatively, if the price of the stock goes up after the short sale and before the short position is closed, the Fund will lose money on that position because it will have to pay more to replace the borrowed stock than the Fund received when the Fund sold the stock short. Under normal circumstances, the Fund intends to generally remain "market neutral" on an "exposure-adjusted basis." As used here, "exposure-adjusted" means that the Fund will periodically equalize the leverage exposure used by the long position in each pair with the short or inverse position of that pair. For example, when the leverage of the short positions is higher than the leverage of the long positions, fewer dollars of short positions are needed to offset the leverage of the long positions. In this case, the Fund will be "net long" on a dollar basis (i.e., more dollars invested in the long positions than in the short positions), but will still be "market neutral" on an exposure-adjusted basis. An "exposure-adjusted market neutral" strategy typically seeks to derive total returns strictly from stock picking Alpha, with none of the return over time coming from the general up and down movement of the broader stock market (described further below). Over time, since the Fund is exposure-adjusted market neutral, the Fund's total return is expected to be largely independent of the positive or negative total returns of the broad stock market.

An actively managed stock portfolio's gross investment return is generally driven by three factors: (i) the overall stock market's return (i.e., in the Fund's case, the overall stock market's return is measured using the S&P 500[®] Total Return Index, the Fund's benchmark); (ii) the sensitivity of the portfolio to changes in prices in the overall stock market (i.e., the portfolio's Beta relative to the stock market); and (iii) the Advisor's ability to do better or worse than what would be predicted by multiplying the market's return by the portfolio's Beta (i.e., (i) times (ii) above). This last component (iii) is called Alpha and is the risk-adjusted outperformance or underperformance of the portfolio relative to the stock market. Since the Fund has generally attempted to hedge all of the overall market's returns on an exposure-adjusted basis through its short positions, all of the Fund's net return is expected to be solely the Alpha generated by the Advisor, less all of the Fund's fees and expenses.

By employing this long/short exposure-adjusted market neutral investment strategy, the Fund seeks to limit its volatility relative to movements in the overall stock market and limit downside risk during market declines. The Fund may achieve a gain if the securities in its long portfolio outperform the securities in its short portfolio, each taken as a whole, even if the short positions generate a loss, as long as the loss in the short portfolio outperform the securities in its short portfolio outperform the securities in its long portfolio. Conversely, the Fund may incur a loss if the securities in its short portfolio outperform the securities in its long portfolio. The Advisor attempts to achieve returns for the Fund that at least exceed the return on short-term fixed-income securities, with the broader goal of generating attractive risk-adjusted total returns compared to the S&P 500[®] Total Return Index.

The Fund may use borrowings or short sales for investment purposes (i.e., leverage). The Fund's use of short positions will add financial leverage that is similar to borrowing money for investment purposes. In determining when and to what extent to employ leverage, the Advisor will consider factors such as the relative risks and returns expected from the portfolio as a whole and the costs of such transactions. Borrowings may be structured as secured or unsecured loans and may have fixed or variable interest rates. The Fund may borrow or use short sales (i.e., leverage) to the maximum extent permitted by the 1940 Act. The Fund will use leverage when the Advisor believes the return from the additional investments will be greater than the costs associated with the borrowing. The Fund may at times hold long and short positions that in the aggregate exceed the value of its net assets (i.e., so that the Fund is effectively leveraged).

The Advisor selects securities for purchase or short sale based on the Advisor's volatility expectations, in an effort to capture spreads between certain securities. Spreads can occur as a result of the compounding of returns. Accordingly, the Fund may invest in leveraged ETFs that track a multiple of the quarterly or monthly returns of the underlying security or index, and short sell leveraged ETFs that track a multiple of the inverse daily returns of the underlying security or index. In addition, the Fund may hold long or short positions in stocks of U.S. companies and long positions in leveraged inverse ETFs of those companies.

The Advisor will periodically reconstitute and rebalance the Fund's portfolio, which may result in significant portfolio turnover. A higher rate of portfolio turnover increases transaction expenses, which may negatively affect the Fund's performance. High portfolio turnover also may result in the realization of substantial net short-term capital gains, which, when distributed, are taxable to shareholders as ordinary income.

AXS Tactical Income Fund

Investment Objectives

The Fund's investment objectives are to seek to generate income, with capital preservation as a secondary objective. There is no assurance that the fund will achieve its investment objective.

The Fund's investment objective is not fundamental and may be changed by the Board of Trustees without shareholder approval, upon at least 60 days' prior written notice to shareholders. The Fund's investment strategies and policies may be changed from time to time without shareholder approval or prior written notice, unless specifically stated otherwise in this Prospectus or the SAI.

Principal Investment Strategies

Under normal market conditions, the Fund seeks to achieve its investment objectives by investing in income-oriented ETFs that invest in (i) bonds, bank loans, floating rate bonds and debt and municipal debt issued by domestic, foreign and emerging market issuers; (ii) obligations issued or guaranteed by the United States government, its agencies or instrumentalities, including U.S. treasuries (with an average duration of 1-20 years); and (iii) cash and cash equivalents (including money market funds). The ETFs' investments can include high-yield instruments ("junk bonds"). The Fund may also invest in these types of securities directly. The Fund considers emerging market issues to be those of countries represented in the MSCI Emerging Markets Index.

The Advisor uses a proprietary tactical allocation model to invest the Fund's assets in cash investments when market conditions become unfavorable. The Fund invests directly or indirectly in securities of any maturity, duration or credit quality when the model determines that the market for those securities is stable or trending upwards and either Treasuries or cash and cash equivalents when the model determines that the market for those securities is stable or trending downwards. By tactically allocating its investments among the securities described above, the Fund seeks to reduce its exposure to declines in the market, thereby potentially limiting portfolio volatility in down-trending markets. Duration is a measure used to determine the sensitivity of a security's price to changes in interest rates. The longer a security's duration, the more sensitive it will be to changes in interest rates. For example, if a bond has a duration of five years, a 1% rise in rates would result in a 5% decline in share price. If a bond has a duration of ten years, a 1% rise in interest rates would result in a 10% decline in share price. Maturity is the date on which a stock issuer must repay the original principal borrowed from a shareholder. For example, if a security of five years, the issuer will pay the investor the face value of the security five years after its purchase.

The Advisor's model considers macro market data and other market-based inputs and metrics to identify market trends. When making investment decisions for the Fund, the portfolio managers consider both the outputs of the model as well as an assessment of current market conditions, the average credit quality of the portfolio, the average duration of the portfolio and other factors. When the Fund is invested in high yield instruments, the portfolio managers consider the net returns of those high yield instruments relative to the risk they pose.

The Fund may also use options such as covered calls or protective puts on positions to reduce risk.

When the Advisor believes that current market, economic, political or other conditions are unsuitable and would impair the pursuit of the Fund's investment objectives, the Advisor may invest some or all of the Fund's assets in cash or cash equivalents, including but not limited to obligations of the U.S. government, money market fund shares, commercial paper, certificates of deposit and/or bankers acceptances, as well as other interest bearing or discount obligations or debt instruments that carry an investment grade rating by a national rating agency. When the Fund takes a temporary defensive position, the Fund may not achieve its investment objectives.

All AXS Actively Managed Funds

Temporary Defensive Positions

Each of the actively managed Funds (i.e., all Funds except the AXS FTSE Venture Capital Return Tracker Fund) may, from time to time, take temporary defensive positions that are inconsistent with the Fund's principal investment strategies in an attempt to respond to adverse market, economic, political or other conditions. During such an unusual set of circumstances, each Fund may hold up to 100% of its portfolio in cash or cash equivalent positions. When a Fund takes a temporary defensive position, the Fund may not be able to achieve its investment objective(s).

Cash Position

The actively managed Funds may not always stay fully invested. For example, when the Sub-Advisor believes that market conditions are unfavorable for profitable investing, or is otherwise unable to locate attractive investment opportunities, the Funds' cash or similar investments may increase. In other words, cash or similar investments generally are a residual — they represent the assets that remain after the Fund has committed available assets to desirable investment opportunities. When the Fund's investments in cash or similar investments increase, it may not participate in market advance or declines to the same extent that it would if the Fund remained more fully invested. The Funds may also maintain cash positions in order to remain in compliance with certain regulations or margin requirements.

AXS FTSE Venture Capital Return Tracker Fund

Investment Objective

The Fund's investment objective seeks to provide investment results that, before fees and expenses, correspond generally to the price performance of a specific benchmark designed to track the aggregate performance of U.S. venture capital-backed companies. The Fund's current benchmark is the FTSE Venture Capital Index ("Underlying Index"). There is no assurance that the Fund will achieve its investment objective. Price performance is a measure of market price performance, excluding dividends and interest.

The Fund's investment objective is not fundamental and may be changed by the Board of Trustees without shareholder approval, upon at least 60 days' prior written notice to shareholders. The Fund's investment strategies and policies may be changed from time to time without shareholder approval or prior written notice, unless specifically stated otherwise in this Prospectus or the SAI.

Principal Investment Strategies

In seeking to track the Underlying Index, the Fund invests in publicly-traded equity securities that are either components of the Underlying Index or are determined by the Advisor to have substantially similar risk and return characteristics, in the aggregate, as the Underlying Index. **The Fund, however, does not invest in venture capital funds or in the equity securities of start-up companies**. Under normal circumstances, the Fund will invest at least 80% of its net assets, plus any borrowings for investment purposes, in the component publicly listed assets of the Underlying Index. This policy is not fundamental and may be changed by the Board of Trustees upon 60 days' written notice to shareholders.

The Advisor continuously monitors the Fund, and makes adjustments to its portfolio, as necessary, to minimize performance differences with the Underlying Index, and to maximize liquidity. The Advisor does not engage in temporary defensive investing and keeps the Fund fully invested in all market environments.

The Fund also invests in total return swaps designed to provide exposure to the characteristics of venture capital-backed companies. Swaps, which are a type of derivative, will create economic leverage in the Fund's portfolio. Leverage may magnify, sometimes significantly, any increase or decrease in prices associated with the assets held by the Fund and result in increased volatility in the value of the Fund's portfolio. The Fund's investments in swaps are subject to limits on leverage imposed by the 1940 Act and related guidance from the SEC. To comply with the 1940 Act limits and SEC guidance, the Fund generally will be required to segregate or earmark liquid assets or enter into offsetting positions to cover its current obligation with respect to any swap. The Fund also may invest in other investment companies, including ETFs, to gain exposure to the returns of the Underlying Index.

To the extent that the Underlying Index is concentrated in a particular industry, the Fund's investment exposure will necessarily be concentrated in that industry. Currently, the Underlying Index has significant exposure to industries within the technology sector.

The Fund is a "commodity pool" under the CEA, and the Advisor is a "commodity pool operator" registered with and regulated by the CFTC. As a result, additional CFTC-mandated disclosure, reporting and recordkeeping obligations apply with respect to the Fund under CFTC and SEC harmonized regulations.

The Fund's investment strategy typically results in a portfolio turnover rate in excess of 100% of the average value of the Fund's portfolio.

More Information About the Underlying Index

The Underlying Index seeks to replicate the aggregate gross performance of U.S. venture capital-backed private companies as measured by the FTSE Venture Capital Research Index ("FTSE VC Research Index"). The Underlying Index is derived from a theoretical dynamic portfolio developed by DSC Quantitative Group, LLC ("DSC").

FTSE VC Research Index

The FTSE VC Research Index is an uninvestable index constructed from observed valuations of venture capital-backed companies at discrete points in time, such as during funding rounds, acquisitions, and exits. These observed valuations fuel a sophisticated econometric methodology that estimates the value of each venture capital-backed company every month. Aggregating this time-series of company values, the FTSE VC Research Index constructs a value-weighted index of the returns to a theoretical fully-diversified portfolio of venture capital-backed companies, capturing a high percentage of all VC-backed companies.

FTSE Venture Capital Index (Underlying Index)

The Underlying Index is an investable index comprised exclusively of publicly listed assets. It seeks to track the price movements of the FTSE VC Research Index by designing a theoretical portfolio that mirrors the economic sector weightings of the FTSE Venture Capital Research Index which is based on the weights of the venture capital-backed companies comprising each representative economic sector. The venture capital-backed companies in the FTSE VC Research Index are mapped to a sector defined by FTSE. These economic sectors are broad classifications and include the following: materials and industrials, consumer cyclical, and non-cyclical, energy and utilities, healthcare and pharmaceuticals, technology equipment, software, and telecommunications. The Underlying Index is constructed by using proprietary econometric models and seek to mimic the risks and return characteristics of venture capital-backed companies associated with each economic sector. The investments selected for the Underlying Index are those that have the greatest similarity to the risks and return characteristics of the FTSE VC Research Index. These investments can

be priced in real time, and when weighted appropriately, they seek to mimic the behavior of the TR Venture Capital Research Index. The Underlying Index return is computed as the weighted return of a theoretical portfolio of economic sectors.

The Underlying Index is rebalanced quarterly and is governed by the rules of the prevailing methodology maintained by FTSE, the index provider.

The Advisor has entered into licensing arrangements with Refinitiv and DSC. Pursuant to its licensing arrangement with Refinitiv, the Advisor has been granted an exclusive license to use the Underlying Index and its related marks in connection with the Fund in accordance with the terms of a license agreement. Pursuant to its licensing arrangement with DSC, DSC has agreed to periodically provide the Advisor with certain information about the theoretical portfolio. The Advisor is not affiliated with Refinitiv or DSC.

Principal Risks of Investing in the Funds

The Funds' principal risks are set forth below. Before you decide whether to invest in a Fund, carefully consider these risk factors and special considerations associated with investing in the Fund, which may cause you to lose money.

Market Risk (All Funds). The market price of a security or instrument may decline, sometimes rapidly or unpredictably, due to general market conditions that are not specifically related to a particular company, such as real or perceived adverse economic, political or geopolitical conditions throughout the world, changes in the general outlook for corporate earnings, changes in interest or currency rates or adverse investor sentiment generally. The market value of a security or instrument also may decline because of factors that affect a particular industry or industries, such as tariffs, labor shortages or increased production costs and competitive conditions within an industry. In addition, local, regional or global events such as war, acts of terrorism, international conflicts, trade disputes, supply chain disruptions, cybersecurity events, the spread of infectious illness or other public health issues, natural disasters or climate events, or other events could have a significant impact on a security or instrument. Such events could make identifying investment risks and opportunities especially difficult for the Advisor. In response to certain crises, the United States and other governments have taken steps to support financial markets. The withdrawal of this support or failure of efforts in response to a crisis could negatively affect financial markets generally as well as the value and liquidity of certain securities. In addition, policy and legislative changes in the United States and in other countries are changing many aspects of financial regulation. The impact of these changes on the markets, and the practical implications for market participants, may not be fully known for some time. The increasing interconnectivity between global economies and financial markets increases the likelihood that events or conditions in one region or financial market may adversely impact issuers in a different country, region or financial market.

<u>Management and Strategy Risk (All Funds</u>). The value of your investment depends on the judgment of the Advisor or Sub-Advisor, as applicable, about the quality, relative yield, value or market trends affecting a particular security, industry, sector or region, which may prove to be incorrect. Investment strategies employed by the Advisor or Sub-Advisor in selecting investments for a Fund may not result in an increase in the value of your investment or in overall performance equal to other investments.

<u>Sub-Advisor Strategy Risk (AXS Chesapeake Strategy Fund)</u>. The performance of a Fund depends primarily on the ability of the Sub-Advisor to anticipate price movements in the relevant markets and underlying derivative instruments. Such price movements may be volatile and may be influenced by, among other things:

- changes in interest rates;
- governmental, agricultural, trade, fiscal, monetary and exchange control programs and policies;

- weather and climate conditions;
- natural disasters, such as hurricanes;
- changing supply and demand relationships;
- changes in balances of payments and trade;
- U.S. and international rates of inflation and deflation;
- currency devaluations and revaluations;
- U.S. and international political and economic events; and
- changes in philosophies and emotions of various market participants.

The Sub-Advisor's investment process may not take all of these factors into account.

The successful use of futures contracts and other derivatives draws upon the Sub-Advisor's skill and experience with respect to such instruments and is subject to special risk considerations.

The trading decisions of the Sub-Advisor are based in part on mathematical models, which are implemented as automated computer algorithms that the Sub-Advisor has developed over time. The successful operation of the automated computer algorithms on which the Sub-Advisor's trading decisions are based is reliant upon the Sub-Advisor's information technology systems and its ability to ensure those systems remain operational and that appropriate disaster recovery procedures are in place. Further, as market dynamics shift over time, a previously highly successful model may become outdated, perhaps without the Sub-Advisor recognizing that fact before substantial losses are incurred. There can be no assurance that the Sub-Advisor will be successful in maintaining effective mathematical models and automated computer algorithms.

There is no assurance that the Fund's investment in a derivative instrument with leveraged exposure to certain investments and markets will enable the Fund to achieve its investment objective.

Equity Risk (AXS Adaptive Plus Fund, AXS Chesapeake Strategy Fund, AXS Dynamic Opportunity Fund, AXS Income Opportunities Fund, AXS Market Neutral Fund, AXS FTSE Venture Capital Return Tracker Fund). The value of equity securities held by the Fund may fall due to general market and economic conditions, perceptions regarding the industries in which the issuers of securities held by the Fund participate, or factors relating to specific companies in which the Fund invests. The price of common stock of an issuer in the Fund's portfolio may decline if the issuer fails to make anticipated dividend payments because, among other reasons, the financial condition of the issuer declines. Common stock is subordinated to preferred stocks, bonds and other debt instruments in a company's capital structure in terms of priority with respect to corporate income, and therefore will be subject to greater dividend risk than preferred stocks or debt instruments of such issuers. In addition, while broad market measures of common stocks have historically generated higher average returns than fixed income securities, common stocks have also experienced significantly more volatility in those returns.

Fixed Income Securities Risk (AXS Income Opportunities Fund, AXS Chesapeake Strategy Fund, AXS Tactical Income Fund). The prices of fixed income securities respond to economic developments, particularly interest rate changes, as well as to changes in an issuer's credit rating or market perceptions about the creditworthiness of an issuer. Prices of fixed income securities tend to move inversely with changes in interest rates. Generally, fixed income securities decrease in value if interest rates rise and increase in value if interest rates fall, with lower rated

securities more volatile than higher rated securities. The longer the effective maturity and duration of the Fund's portfolio, the more the Fund's share price is likely to react to changes in interest rates. (Duration is a weighted measure of the length of time required to receive the present value of future payments, both interest and principal, from a fixed income security.) Some fixed income securities give the issuer the option to call, or redeem, the securities before their maturity dates. If an issuer calls its security during a time of declining interest rates, the Fund might have to reinvest the proceeds in an investment offering a lower yield, and therefore might not benefit from any increase in value of the security as a result of declining interest rates. During periods of market illiquidity or rising interest rates, prices of callable issues are subject to increased price fluctuation. In addition, the Fund may be subject to extension risk, which occurs during a rising interest rate environment because certain obligations may be paid off by an issuer more slowly than anticipated, causing the value of those securities held by the Fund to fall.

Issuer-Specific Risk (AXS Dynamic Opportunity Fund). The value of a specific security can be more volatile than the market as a whole and can perform differently from the value of the market as a whole. The value of securities of smaller issuers can be more volatile than that of larger issuers. The value of certain types of securities can be more volatile due to increased sensitivity to adverse issuer, political, regulatory, market, or economic developments.

Foreign Investment Risk (AXS Chesapeake Strategy Fund, AXS Dynamic Opportunity Fund, AXS Income **Opportunities Fund, AXS Tactical Income Fund).** Investments in foreign securities are affected by risk factors generally not thought to be present in the United States. The prices of foreign securities may be more volatile than the prices of securities of U.S. issuers because of economic and social conditions abroad, political developments, and changes in the regulatory environments of foreign countries. Special risks associated with investments in foreign markets include less liquidity, less developed or less efficient trading markets, lack of comprehensive company information, less government supervision of exchanges, brokers and issuers, greater risks associated with counterparties and settlement, and difficulty in enforcing contractual obligations. Changes in exchange rates and interest rates, and the imposition of foreign taxes, sanctions, confiscations, trade restrictions (including tariffs) and other government restrictions by the United States and/or other governments may adversely affect the values of the Fund's foreign investments. Foreign companies are generally subject to different legal and accounting standards than U.S. companies, and foreign financial intermediaries may be subject to less supervision and regulation than U.S. financial firms. The Fund's investments in depositary receipts (including ADRs) are subject to these risks, even if denominated in U.S. dollars, because changes in currency and exchange rates affect the values of the issuers of depositary receipts. In addition, the underlying issuers of certain depositary receipts, particularly unsponsored or unregistered depositary receipts, are under no obligation to distribute shareholder communications to the holders of such receipts, or to pass through to them any voting rights with respect to the deposited securities. Many of the risks with respect to foreign investments are more pronounced for investments in developing or emerging market countries. Emerging markets tend to be more volatile than the markets of more mature economies and generally have less diverse and less mature economic structures and less stable political systems than those of developed countries.

Emerging Markets Risk (AXS Chesapeake Strategy Fund, AXS Dynamic Opportunity Fund, AXS Income Opportunities Fund, AXS Tactical Income Fund). Many of the risks with respect to foreign investments are more pronounced for investments in issuers in developing or emerging market countries. Emerging market countries tend to have more government exchange controls, more volatile interest and currency exchange rates, less market regulation, and less developed and less stable economic, political and legal systems than those of more developed countries. There may be less publicly available and reliable information about issuers in emerging markets than is available about issuers in more developed capital markets, and such issuers may not be subject to regulatory, accounting, auditing, and financial reporting and recordkeeping standards comparable to those

to which U.S. companies are subject. The Public Company Accounting Oversight Board ("PCAOB"), which regulates auditors of U.S. public companies, for example, may be unable to inspect audit work and practices in certain countries. If the PCAOB is unable to oversee the operations of accounting forms in such countries, inaccurate or incomplete financial records of an issuer's operations may be not detected, which could negatively impact the Fund's investment in such company. In addition, emerging market countries may experience high levels of inflation and may have less liquid securities markets and less efficient trading and settlement systems. Their economies also depend heavily upon international trade and may be adversely affected by protective trade barriers and the economic conditions of their trading partners. Emerging market countries may have fixed or managed currencies that are not free-floating against the U.S. dollar and may not be traded internationally. Some countries with emerging securities markets have experienced high rates of inflation for many years. Inflation and rapid fluctuations in inflation rates have had and may continue to have negative effects on the economies and securities markets of certain countries. Emerging markets typically have substantially less volume than U.S. markets, securities in these markets are less liquid, and their prices often are more volatile than those of comparable U.S. companies. Securities markets in emerging markets may also be susceptible to manipulation or other fraudulent trade practices, which could disrupt the functioning of these markets or adversely affect the value of investments traded in these markets, including investments of a Fund. A Fund's rights with respect to its investments in emerging markets, if any, will generally be governed by local law, which may make it difficult or impossible for the Fund to pursue legal remedies or to obtain and enforce judgments in local courts. Delays may occur in settling securities transactions in emerging market countries, which could adversely affect a Fund's ability to make or liquidate investments in those markets in a timely fashion. In addition, it may not be possible for a Fund to find satisfactory custodial services in an emerging market country, which could increase the Fund's costs and cause delays in the transportation and custody of its investments. There may also be restrictions on imports from certain countries, such as Russia, and dealings with certain state-sponsored entities. For example, following Russia's large-scale invasion of Ukraine, the President of the United States signed an Executive Order in February 2022 prohibiting U.S. persons from entering into transactions with the Central Bank of Russia, and Executive Orders in March 2022 prohibiting U.S. persons from importing oil and gas from Russia as well as other popular Russian exports, such as diamonds, seafood and vodka. There may also be restrictions on imports from certain countries, such as Russia, and dealings and transactions with certain Russian companies, officials, individuals, and state-sponsored entities. Further, there may be restrictions on investments in companies domiciled in certain countries, such as China and Russia. Such restrictions can change from time to time, and as a result of forced selling or an inability to participate in an investment the Advisor otherwise believes is attractive, a Fund may incur losses. Any of these factors may adversely affect a Fund's performance or the Fund's ability to pursue its investment objective(s).

Market Capitalization Risk (AXS Income Opportunities Fund, AXS FTSE Venture Capital Return Tracker Fund). Larger, more established companies may be unable to attain the high growth rates of successful, smaller companies during periods of economic expansion. In addition, large-capitalization companies may be unable to respond quickly to new competitive challenges, such as changes in technology and consumer tastes, and may be more prone to global economic risks. Investing in small-capitalization and mid-capitalization companies generally involves greater risks than investing in large-capitalization companies. Small- or mid-cap companies may have limited product lines, markets or financial resources or may depend on the expertise of a few people and may be subject to more abrupt or erratic market movements than securities of larger, more established companies or market averages in general. Many small capitalization companies may be in the early stages of development. Since equity securities of smaller companies may lack sufficient market liquidity and may not be regularly traded, it may be difficult or impossible to sell securities at an advantageous time or a desirable price.

Small-Cap and Mid-Cap Company Risk (AXS Dynamic Opportunity Fund). Investing in small-capitalization and mid-capitalization companies generally involves greater risks than investing in large-capitalization companies. Small- or mid-cap companies may have limited product lines, markets or financial resources or may depend on

the expertise of a few people and may be subject to more abrupt or erratic market movements than securities of larger, more established companies or market averages in general. Many small capitalization companies may be in the early stages of development. Since equity securities of smaller companies may lack sufficient market liquidity and may not be regularly traded, it may be difficult or impossible to sell securities at an advantageous time or a desirable price.

Large-Cap Company Risk (AXS Dynamic Opportunity Fund, AXS Market Neutral Fund). Larger, more established companies may be unable to attain the high growth rates of successful, smaller companies during periods of economic expansion. In addition, large-capitalization companies may be unable to respond quickly to new competitive challenges, such as changes in technology and consumer tastes, and may be more prone to global economic risks.

Venture Capital Investing Risk (AXS FTSE Venture Capital Return Tracker Fund). Although the Fund's Underlying Index does not invest in venture capital funds or companies funded by venture capital funds, it does seek to mimic the risk and return characteristics of U.S. venture capital-backed companies The Fund obtains exposures substantially similar to those of its Underlying Index and, therefore, is subject to the risks associated with venture-capital-backed companies. Venture capital is a type of equity financing that addresses the funding needs of entrepreneurial companies that for reasons of size, assets, and stage of development cannot seek capital from more traditional sources, such as public markets and banks. Because investing in new or very early companies inherently carries a degree of risk, including the risk that a company will fail, the returns of the venture capital backed companies. As a result, the Fund's returns also may experience greater volatility than a direct or indirect investment in more established public companies.

Tracking Error Risk (AXS FTSE Venture Capital Return Tracker Fund). Tracking error refers to the risk that the Fund's performance may not match or correlate to that of the Underlying Index, either on a daily or aggregate basis. The Underlying Index's return may not match or achieve a high degree of correlation with the return of U.S. venture capital-backed companies (for the AXS FTSE Venture Capital Return Tracker Fund). There are a number of factors that may contribute to the Fund's tracking error, such as fund expenses, imperfect correlation between the Fund's investments and those of the Underlying Index, regulatory policies, and high portfolio turnover rate. In addition, mathematical compounding may prevent the Fund from correlating with the monthly, quarterly, annual or other period of performance of the Underlying Index. Tracking error may cause the Fund's performance to be less than expected.

Licensing Risk (AXS FTSE Venture Capital Return Tracker Fund). The Fund relies on licenses that permit the Fund to use the Underlying Index and associated trade names, trademarks, and service markets in connection with the name and investment strategies of the Fund. Such licenses may be terminated by the licensor and, as a result, the Fund may lose its ability to use the Intellectual Property. There is also no guarantee that the applicable licensor has all rights to license the Intellectual Property for use by the Fund. Accordingly, in the event a license is terminated or a licensor does not have rights to license the Intellectual Property, it may have a significant effect on the operation of the Fund and may result in a change in the investment policy or closure of the Fund.

Index Provider Risk (AXS FTSE Venture Capital Return Tracker Fund). There is no assurance that the Index provider, or any agents that act on its behalf, will compile the Index accurately, or that the Index will be determined, maintained, constructed, reconstituted, rebalanced, composed, calculated or disseminated accurately. The Index provider and its agents do not provide any representation or warranty in relation to the quality, accuracy or completeness of data in the Index, and do not guarantee that the Index will be calculated in accordance with its stated methodology. The Advisor's mandate as described in this prospectus is to manage the Fund consistently with

the Index provided by the Index provider. The Advisor relies upon the Index provider and its agents to accurately compile, maintain, construct, reconstitute, rebalance, compose, calculate and disseminate the Index accurately. Therefore, losses or costs associated with any Index provider or agent errors generally will be borne by the Fund and its shareholders. To correct any such error, the Index provider or its agents may carry out an unscheduled rebalance of the Index or other modification of Index constituents or weightings. When the Fund in turn rebalances its portfolio, any transaction costs and market exposure arising from such portfolio rebalancing will be borne by the Fund and its shareholders. Unscheduled rebalances also expose the Fund to additional tracking error risk. Errors in respect of the quality, accuracy and completeness of the data used to compile the Index may occur from time to time and may not be identified and corrected by the Index provider for a period of time or at all, particularly where the Index is less commonly used as a benchmark by funds or advisors. For example, during a period where the Index contains incorrect constituents, the Fund tracking the Index would have market exposure to such constituents and would be underexposed to the Index's other constituents. Such errors may negatively impact the Fund and its shareholders. The Index provider and its agents rely on various sources of information to assess the criteria of issuers included in the Index, including information that may be based on assumptions and estimates. Neither the Fund nor the Advisor can offer assurances that the Index's calculation methodology or sources of information will provide an accurate assessment of included issuers. Unusual market conditions may cause the Index provider to postpone a scheduled rebalance, which could cause the Index to vary from its normal or expected composition. The postponement of a scheduled rebalance in a time of market volatility could mean that constituents that would otherwise be removed at rebalance due to changes in market capitalizations, issuer credit ratings, or other reasons may remain, causing the performance and constituents of the Index to vary from those expected under normal conditions. Apart from scheduled rebalances, the Index provider or its agents may carry out additional ad hoc rebalances to the Index due to unusual market conditions or in order, for example, to correct an error in the selection of index constituents.

Third Party Data Risk (AXS FTSE Venture Capital Return Tracker Fund). The composition of the Index is heavily dependent on Third Party Data. When Third Party Data prove to be incorrect or incomplete, any decisions made in reliance thereon may lead to the inclusion or exclusion of securities from the Index that would have been excluded or included had the Third Party Data been correct and complete. If the composition of the Index reflects such errors, the Fund's portfolio can be expected to reflect the errors, too.

Concentration Risk (AXS FTSE Venture Capital Return Tracker Fund). The Fund may concentrate its investments in a particular industry or group of industries to the extent that the Underlying Index concentrates in an industry or group of industries. Market conditions, interest rates, and economic, regulatory, or financial developments could significantly affect a single industry or sector, or a group of industries or sectors, and the securities of companies in that industry or sector, or group of industries or sectors could react similarly to these or other developments. The Fund's concentration in certain industries or sectors will vary depending on the composition of the Underlying Index. Currently, each Underlying Index has significantly affected by intense within the technology sector. Companies in the technology sector can be significantly affected by intense competition, consumer preferences, problems with product compatibility and government regulation.

Derivatives Risk (AXS Adaptive Plus Fund, AXS Chesapeake Strategy Fund, AXS Dynamic Opportunity Fund, AXS Income Opportunities Fund, AXS Tactical Income Fund, AXS FTSE Venture Capital Return Tracker Fund). Derivatives include instruments and contracts that are based on, and valued in relation to, one or more underlying securities, financial benchmarks, indices, or other reference obligations or measures of value. Major types of derivatives include futures, options, swaps and forward contracts. Depending on how the Fund uses derivatives and the relationship between the market value of the derivative and the underlying instrument, the use of derivatives could increase or decrease the Fund's exposure to the risks of the underlying instrument. Using derivatives exposes the Fund to additional or heightened risks, including leverage risk, liquidity risk, valuation risk, market risk, counterparty risk, and credit risk. A small investment in derivatives could have a potentially large impact on the Fund's performance. Derivatives transactions can be highly illiquid and difficult to unwind or value, they can increase Fund volatility, and changes in the value of a derivative held by the Fund may not correlate with the value of the underlying instrument or the Fund's other investments. Many of the risks applicable to trading the instruments underlying derivatives are also applicable to derivatives trading. However, derivatives are subject to additional risks such as operational risk (such as documentation issues and settlement issues) and legal risk (such as insufficient documentation, insufficient capacity or authority of a counterparty, and issues with the legality or enforceability of a contract). For derivatives that are required to be cleared by a regulated clearinghouse, other risks may arise from the Fund's relationship with a brokerage firm through which it submits derivatives trades for clearing, including in some cases from other clearing customers of the brokerage firm. The Fund would also be exposed to counterparty risk with respect to the clearinghouse. Financial reform laws have changed many aspects of financial regulation applicable to derivatives. Once implemented, new regulations, including margin, clearing, and trade execution requirements, may make investment in derivatives more costly, may limit their availability, may present different risks or may otherwise adversely affect the value or performance of these instruments. The extent and impact of these regulations are not yet fully known and may not be known for some time.

In October 2020, the SEC adopted Rule 18f-4 under the 1940 Act (the "Derivatives Rule"), which provides a comprehensive regulatory framework for the use of derivatives by registered investment companies, such as the Fund, and sets an outer limit on leverage based on value-at-risk (or "VaR"). The effect of the Derivatives Rule could, among other things, make investment in derivatives more costly, limit the availability or reduce the liquidity of derivatives, or otherwise adversely affect the value or performance of derivatives. Any such adverse future developments could impair the effectiveness or raise the costs of the Fund's derivative transactions, impede the employment of the Fund's derivatives strategies, or adversely affect the Fund's performance.

Certain risks relating to various types of derivatives in which the Fund may invest are described below.

Hedging Transactions. The Fund may employ hedging techniques that involve a variety of derivative transactions, including futures contracts, swaps, exchange-listed and over-the-counter put and call options on securities or on financial indices, and various interest rate and foreign-exchange transactions (collectively, "Hedging Instruments"). Hedging techniques involve risks different than those of underlying investments. In particular, the variable degree of correlation between price movements of Hedging Instruments and price movements in the position being hedged means that losses on the hedge may be greater than gains in the value of the Fund's positions, or that there may be losses on both parts of a transaction. In addition, certain Hedging Instruments and markets may not be liquid in all circumstances. As a result, in volatile markets, the Fund may not be able to close out a transaction in certain of these instruments without incurring losses. The Advisor or Sub-Advisor may use Hedging Instruments to minimize the risk of total loss to the Fund by offsetting an investment in one security with a comparable investment in a contrasting security. However, such use may limit any potential gain that might result from an increase in the value of the hedged position. Whether the Fund hedges successfully will depend on the Advisor's or Sub-Advisor's ability to predict pertinent market movements. In addition, it is not possible to hedge fully or perfectly against currency fluctuations affecting the value of securities denominated in foreign currencies, because the value of those securities is likely to fluctuate as a result of independent factors not related to currency fluctuations. The daily variation margin requirements in futures contracts might create greater financial risk than would options transactions, where the exposure is limited to the cost of the initial premium and transaction costs paid by the Fund.

Option Contracts. The Fund may invest in options that trade on either an exchange or over-the-counter. By buying a call option on a security, the Fund has the right, in return for the premium paid, to buy the security or commodity underlying the option at the exercise price. By writing (selling) a call option and receiving a premium, the Fund becomes obligated, during the term of the option, to deliver the security or commodity underlying the option at the exercise price if the option is exercised. By buying a put option, the Fund has the right, in return for the premium, to sell the security or commodity underlying the option at the exercise price. By writing a put option and receiving a premium, the Fund becomes obligated during the term of the option to purchase the security or commodity underlying the option at the exercise price. An option on an index gives the holder the right to receive an amount of cash upon exercise of the option equal to the difference between the closing value of the index and the exercise price of the option. Receipt of this cash amount will depend upon the closing level of the index upon which the option is based being greater than (in the case of a call) or less than (in the case of put) the exercise price of the option. Some stock index options are based on a market index such as the S&P 500 Index. When the Fund purchases an option on a futures contract, it acquires the right in return for the premium it pays to assume a position in a futures contract (a long position if the option is a call and a short position if the option is a put) rather than to purchase or sell stock, at a specified exercise price at any time during the period of the option. When the Fund writes an option on a futures contract, it becomes obligated, in return for the premium received, to assume a position in the futures contract (a short position if the option is a call, a long position if the option is a put) at a specified exercise price at any time during the term of the option. If the Fund writes a call, it assumes a short futures position. If the Fund writes a put, it assumes a long futures position. Upon exercise of the option, the delivery of the futures position to the purchaser of the option will be accompanied by transfer to the purchaser of an accumulated balance representing the amount by which the market price of the futures contract exceeds, in the case of a call, or is less than, in the case of a put, the exercise price of the option on the future.

Forward Contracts. The Fund may enter into forward contracts that are not traded on exchanges and may not be regulated. There are no limitations on daily price moves of forward contracts. Banks and other dealers with which the Fund maintains accounts may require that the Fund deposit margin with respect to such trading. The Fund's counterparties are not required to continue making markets in such contracts. There have been periods during which certain counterparties have refused to continue to quote prices for forward contracts or have quoted prices with an unusually wide spread (the difference between the price at which the counterparty is prepared to buy and that at which it is prepared to sell). Arrangements to trade forward contracts may be made with only one or a few counterparties, and liquidity problems therefore might be greater than if such arrangements were made with numerous counterparties. The imposition of credit controls by governmental authorities might limit such forward trading to less than the amount that the Sub-Advisor would otherwise recommend, to the possible detriment of the Fund.

Futures Contracts. The Fund may invest in futures that trade on either an exchange or over-the-counter. A futures contract obligates the seller to deliver (and the purchaser to take delivery of) the specified security, commodity or currency underlying the contract on the expiration date of the contract at an agreed upon price. An index futures contract obligates the seller to deliver (and the purchaser to take) an amount of cash equal to a specific dollar amount multiplied by the difference between the value of a specific index at the close of the last trading day of the contract and the price at which the agreement is made. No physical delivery of the underlying securities in the index is made. Generally, these futures contracts are closed out prior to the expiration date of the contracts. The value of a futures contract may arise from an imperfect correlation between movements in the price of the instruments and the price of the underlying securities. The Fund's use of futures contracts (and related options) exposes the Fund to leverage risk because

of the small margin requirements relative to the value of the futures contract. A relatively small market movement will have a proportionately larger impact on the funds that the Fund has deposited or will have to deposit with a broker to maintain its futures position. Leverage can lead to large losses as well as gains. While futures contracts are generally liquid instruments, under certain market conditions they may become illiquid. Futures exchanges may impose daily or intraday price change limits and/or limit the volume of trading. Additionally, government regulation may further reduce liquidity through similar trading restrictions. As a result, the Fund may be unable to close out its futures contracts at a time that is advantageous. The price of futures can be highly volatile; using them could lower total return, and the potential loss from futures can exceed the Fund's initial investment in such contracts.

Foreign Futures Transactions. Foreign futures transactions involve the execution and clearing of trades on a foreign exchange. This is the case even if the foreign exchange is formally "linked" to a domestic exchange, whereby a trade executed on one exchange liquidates or establishes a position on the other exchange. No domestic organization regulates the activities of a foreign exchange, including the execution, delivery, and clearing of transactions on such an exchange, and no domestic regulator has the power to compel enforcement of the rules of the foreign exchange or the laws of the foreign country. Moreover, such laws or regulations will vary depending on the foreign country in which the transaction occurs. For these reasons, the Fund may not be afforded certain of the protections that apply to domestic exchange, certain domestic disclosure and anti-fraud provisions may apply. In addition, the price of any foreign futures or option contract may be affected by any fluctuation in the foreign exchange rate between the time the order is placed and the foreign futures contract is liquidated or the foreign option contract is liquidated or exercised.

Transactions entered into by the Fund may be executed on various U.S. and foreign exchanges, and may be cleared and settled through various clearing houses, custodians, depositories and prime brokers throughout the world. Although the Fund will attempt to execute, clear and settle the transactions through entities believed to be sound, a failure by any such entity may cause the Fund to suffer a loss.

Liquidity of Futures Contracts. In connection with the Fund's use of futures, the Advisor or Sub-Advisor, as applicable, will determine and pursue all steps that are necessary and advisable to ensure compliance with the Commodity Exchange Act and the rules and regulations promulgated thereunder. Under certain market conditions, the Fund may find it difficult or impossible to liquidate a position. Futures positions may be illiquid because certain commodity exchanges limit fluctuations in certain futures contract prices during a single day (each a "daily limit"). Under such daily limits, during a single trading day no trades may be executed at prices beyond the daily limit. Once the price of a particular futures contract has increased or decreased by an amount equal to the daily limit, positions in that contract can neither be entered into nor liquidated unless traders are willing to effect trades at or within the limit. Futures prices have occasionally moved beyond the daily limits for several consecutive days with little or no trading. Over-the-counter instruments generally are not as liquid as instruments traded on recognized exchanges. These constraints could prevent the Fund from promptly liquidating unfavorable positions, thereby subjecting the Fund to substantial losses. In addition, the CFTC and various exchanges limit the number of positions that the Fund may indirectly hold or control in particular commodities.

Swaps. The Fund may enter into swaps. A swap is a commitment between two parties to make or receive payments based on agreed upon terms, and whose value and payments are derived by changes in the value of an underlying financial instrument. Swaps can take many different forms and are known by a variety of names. Depending on their structure, swaps may increase or decrease the Fund's exposure to long-term or short-term interest rates, foreign currency values, corporate borrowing rates, or other factors such as

security prices, values of baskets of securities, or inflation rates. Interest rate swaps are contracts involving the exchange between two contracting parties of their respective commitments to pay or receive interest (e.g., an exchange of floating rate payments for fixed rate payments). Credit default swaps are contracts whereby one party makes periodic payments to a counterparty in exchange for the right to receive from the counterparty a payment equal to the par (or other agreed-upon) value of an underlying debt obligation in the event of default by the issuer of the debt security. Total return swaps are contracts in which one party agrees to make periodic payments based on the change in market value of the underlying assets, which may include a specified security, basket of securities or security indexes during the specified period, in return for periodic payments based on a fixed or variable interest rate of the total return from other underlying assets. Depending on how they are used, swaps may increase or decrease the overall volatility of the Fund's portfolio. The most significant factor in the performance of a swap is the change in the specific interest rate, currency, individual equity values or other factors that determine the amounts of payments due to and from the Fund.

Call Options. The seller (writer) of a call option which is covered (e.g., for which the writer holds the underlying security) assumes the risk of a decline in the market price of the underlying security below the purchase price of the underlying security less the premium received, and gives up the opportunity for gain on the underlying security above the exercise price of the option. The seller of an uncovered call option assumes the risk of a theoretically unlimited increase in the market price of the underlying security above the exercise price of the option. The seller of an uncovered call option assumes the risk of a theoretically unlimited increase in the market price of the underlying security above the exercise price of the option. The buyer of a call option assumes the risk of losing its entire investment in the call option. However, if the buyer of the call sells short the underlying security, the loss on the call will be offset in whole or in part by gain on the short sale of the underlying security.

Put Options. The seller (writer) of a put option which is covered (e.g., the writer holds or has a short position in the underlying security) assumes the risk of an increase in the market price of the underlying security above the exercise price of the option plus the premium received, and gives up the opportunity for gain on the underlying security above the exercise price of the option. The seller of an uncovered put option assumes the risk of an increase in the market price of the underlying security above the exercise price of the underlying security above the exercise price of the option. The seller of an uncovered put option assumes the risk of an increase in the market price of the underlying security above the exercise price of the option plus the premium received. The buyer of a put option assumes the risk of losing its entire investment in the put option.

Over-the-Counter, Non-Cleared Derivatives Transactions. The Funds may enter into derivatives that are not traded on an exchange or other organized facility or contract market. Many of these instruments are also not required to be cleared or are not cleared on a voluntary basis. The risk of nonperformance by the obligor on such an instrument may be greater than the risk associated with an instrument traded on an exchange or other organized trading facility and centrally cleared. In addition, the Fund may not be able to dispose of, or enter into a closing transaction with respect to, such an instrument as easily as in the case of an instrument traded on an exchange or other organized trading facility. Significant disparities may exist between "bid" and "asked" prices for derivative instruments that are not traded on an exchange or other organized facility. Derivatives not traded on exchanges or other organized facilities may be subject to less regulation than exchange-traded and on-facility instruments, and many of the protections afforded to participants on an exchange or other organized facility may not be available with respect to these instruments. In situations where the Fund is required to post margin or other collateral with a counterparty, the counterparty may fail to segregate the collateral or may commingle the collateral with the counterparty's own assets. As a result, in the event of the counterparty's bankruptcy or insolvency, the Fund's collateral may be subject to the conflicting claims of the counterparty's creditors and the Fund may be exposed to the risk of being treated as a general unsecured creditor of the counterparty, rather than as the owner of the collateral.

Bilateral derivatives trading has become subject to increased regulation under recent financial reform laws, and further proposed measures — such as margin requirements for non-cleared transactions — may offer market participants additional protections once implemented. Nonetheless, the Fund will not be fully protected from risks that are present in an over-the-counter, non-cleared trading environment.

Cleared Derivatives Transactions. Transactions in certain derivatives, including some classes of swaps, that are traded on exchanges or other organized regulated trading facilities must be settled ("cleared") by a regulated clearinghouse. For cleared derivatives transactions, the Fund will be subject to risks that may arise from its relationship with a brokerage firm through which it submits derivatives trades for clearing, including counterparty risk. A brokerage firm typically imposes margin requirements with respect to open derivatives positions, and it is generally able to require termination of those positions in specified circumstances. These margin requirements and termination provisions may adversely affect the Fund's ability to trade derivatives. The Fund may not be able to recover the full amount of its margin from a brokerage firm if the firm were to go into bankruptcy. The Fund would also be exposed to the credit risk of the clearinghouse. In addition, it is possible that the Fund would not be able to enter into a swap that is required to be cleared if no clearinghouse will accept the swap for clearing.

On-Facility Trading of Swaps. Swaps that are required to be cleared must be traded on a regulated swap execution facility or contract market that makes them available for trading. Other swaps may be traded through such a facility or contact market on a voluntarily basis. The transition from entering into swaps bilaterally to trading them on a facility or contract market may not result in swaps being easier to trade or value and may present certain execution risks if the facilities and contract markets do not operate properly. On-facility trading of swaps is also expected to lead to greater standardization of contract terms. It is possible that the Fund may not be able to enter into swaps that fully meet its investment or hedging needs, or that the costs of entering into customized swaps, including any applicable margin requirements, will be significant.

Illiquidity. Derivatives, especially when traded in large amounts, may not always be liquid. In such cases, in volatile markets the Funds may not be able to close out a position without incurring a loss. Daily limits on price fluctuations and speculative position limits on exchanges on which the Fund may conduct its transactions in derivatives may prevent profitable liquidation of positions, subjecting the Fund to potentially greater losses.

Counterparty Credit Risk. Many purchases, sales, financing arrangements, and derivative transactions in which the Fund may engage involve instruments that are not traded on an exchange. Rather, these instruments are traded between counterparties based on contractual relationships. As a result, the Fund is subject to the risk that a counterparty will not perform its obligations under the related contract. Although the Fund expects to enter into transactions only with counterparties believed by the Advisor or Sub-Advisor to be creditworthy, there can be no assurance that a counterparty will not default and that the Fund will not sustain a loss on a transaction as a result.

In situations where the Fund is required to post margin or other collateral with a counterparty, the counterparty may fail to segregate the collateral or may commingle the collateral with the counterparty's own assets. As a result, in the event of the counterparty's bankruptcy or insolvency, the Fund's collateral may be subject to the conflicting claims of the counterparty's creditors and the Fund may be exposed to the risk of being treated as a general unsecured creditor of the counterparty, rather than as the owner of the collateral.

The Fund is subject to the risk that issuers of the instruments in which it invests and trades may default on their obligations, and that certain events may occur that have an immediate and significant adverse effect on the value of those instruments. There can be no assurance that an issuer will not default, or that an event that has an immediate and significant adverse effect on the value of an instrument will not occur, and that the Fund will not sustain a loss on a transaction as a result.

High Yield ("Junk") Bond Risk (AXS Income Opportunities Fund, AXS Tactical Income Fund). High yield bonds (often called "junk bonds") are speculative, involve greater risks of default or downgrade and are more volatile and tend to be less liquid than investment-grade securities. High yield bonds involve a greater risk of price declines than investment-grade securities due to actual or perceived changes in an issuer's creditworthiness. Companies issuing high yield fixed-income securities are less financially strong, are more likely to encounter financial difficulties, and are more vulnerable to adverse market events and negative sentiments than companies with higher credit ratings. These factors could affect such companies' abilities to make interest and principal payments and ultimately could cause such companies to stop making interest and/or principal payments. In such cases, payments on the securities may never resume, which would result in the securities owned by the Funds becoming worthless. The market prices of junk bonds are generally less sensitive to interest rate changes than higher rated investments, but more sensitive to adverse economic or political changes or individual developments specific to the issuer.

Mortgage-Backed and Asset-Backed Securities Risk (AXS Income Opportunities Fund). Mortgage-related and asset-backed securities are subject to certain additional risks. Generally, rising interest rates tend to extend the duration of fixed rate mortgage-backed securities, making them more sensitive to changes in interest rates. As a result, in a period of rising interest rates, if the Fund holds mortgage-backed securities, it may exhibit additional volatility. This is known as "extension risk." In addition, adjustable and fixed rate mortgage-backed securities are subject to "prepayment risk." When interest rates decline, borrowers may pay off their mortgages sooner than expected. This can reduce the returns of the Fund because the Fund may have to reinvest that money at lower prevailing interest rates. The Fund's investments in other asset-backed securities are subject to risks similar to those associated with mortgage-backed securities, as well as additional risks associated with the nature of the assets and the servicing of those assets.

The Fund may invest in mortgage-backed securities issued by the U.S. government or by non-governmental issuers. To the extent that the Fund invests in mortgage-backed securities offered by non-governmental issuers, such as commercial banks, savings and loan institutions, private mortgage insurance companies, mortgage bankers and other secondary market issuers, the Fund may be subject to additional risks. Timely payment of interest and principal of non-governmental issuers are supported by various forms of private insurance or guarantees, including individual loan, title, pool and hazard insurance purchased by the issuer. There can be no assurance that the private insurers can meet their obligations under the policies. An unexpectedly high rate of defaults on the mortgages held by a mortgage pool may adversely affect the value of a mortgage-backed security and could result in losses to the Fund. The risk of such defaults is generally higher in the case of mortgage pools that include subprime mortgages. Subprime mortgages refer to loans made to borrowers with weakened credit histories or with a lower capacity to make timely payments on their mortgages.

Interest Rate Risk (AXS Adaptive Plus Fund, AXS Income Opportunities Fund). Prices of fixed income securities tend to move inversely with changes in interest rates. Generally fixed income securities decrease in value if interest rates rates rise and increase in value if interest rates fall, with longer-term securities being more sensitive than shorter-term securities. For example, the price of a security with a three-year duration would be expected to drop by approximately 3% in response to a 1% increase in interest rates. Duration is a weighted measure of the length of time required to receive the present value of future payments, both interest and principal, from a fixed

income security. Generally, the longer the maturity and duration of a bond or fixed rate loan, the more sensitive it is to this risk. Falling interest rates also create the potential for a decline in the Funds' income. Changes in governmental policy, rising inflation rates, and general economic developments, among other factors, could cause interest rates to increase and could have a substantial and immediate effect on the values of the Funds' investments. These risks are greater during periods of rising inflation. In addition, a potential rise in interest rates may result in periods of volatility and increased redemptions that might require the Funds to liquidate portfolio securities at disadvantageous prices and times.

Volatility Risk (AXS Chesapeake Strategy Fund). Derivative contracts are highly volatile and are subject to occasional rapid and substantial fluctuations. Consequently, you could lose all or substantially all of your investment in the Fund should the trading positions of the Fund suddenly turn unprofitable. The Fund may have investments that appreciate or decrease significantly in value over short periods of time. This may cause the Fund's NAV per share to experience significant increases or declines in value over short periods of time.

Commodities Risk (AXS Chesapeake Strategy Fund). Exposure to the commodities markets (including financial futures markets) may subject a Fund to greater volatility than investments in traditional securities. The values of commodities and commodity-linked investments are affected by events that might have less impact on the values of stocks and bonds and have recently experienced periods of significant volatility. Prices of commodities and related contracts may fluctuate significantly over short periods for a variety of reasons, including: changes in interest rates, supply and demand relationships and balances of payments and trade; weather and natural disasters; governmental, agricultural, trade, fiscal, monetary and exchange control programs and policies; acts of terrorism, tariffs and U.S. and international economic, political, military and regulatory developments.

The commodity markets are subject to temporary distortions or other disruptions. U.S. futures exchanges and some foreign exchanges have regulations that limit the amount of fluctuation in futures contract prices which may occur during a single business day and the size of contract positions taken. Once a limit price has been reached in a particular contract, no trades may be made at a different price. Limit prices have the effect of precluding trading in a particular contract or forcing the liquidation of contracts at disadvantageous times or prices. These circumstances could adversely affect the value of the Fund's commodity-linked investments.

Preferred Stock Risk (AXS Income Opportunities Fund,). Preferred stock represents an equity interest in a company that generally entitles the holder to receive, in preference to the holders of other stocks such as common stocks, dividends and a fixed share of the proceeds resulting from a liquidation of the company. Preferred stocks may pay fixed or adjustable rates of return. The market value of preferred stock is subject to issuer-specific and market risks applicable generally to equity securities and is sensitive to changes in the issuer's creditworthiness, the ability of the issuer to make payments on the preferred stock and changes in interest rates, typically declining in value if interest rates rise. In addition, a company's preferred stock generally pays dividends only after the company makes required payments to holders of its bonds and other debt. Therefore, the value of preferred stock will usually react more strongly than bonds and other debt to actual or perceived changes in the company's financial condition or prospects.

REIT Risk (AXS Income Opportunities Fund). The Fund's investments in REITs will subject the Fund to risks similar to those associated with direct ownership of real estate, including losses from casualty or condemnation, and changes in local and general economic conditions, supply and demand, interest rates, zoning laws, regulatory limitations on rents, property taxes and operating expenses. Investment in REITs is subject to additional risks, such as poor performance by the manager of the REIT, adverse changes to the tax laws or failure by the REIT to qualify

for favorable tax treatment generally available to REITs under the Internal Revenue Code of 1986, as amended. In addition, some REITs have limited diversification because they invest in a limited number of properties, a narrow geographic area, or a single type of property.

- Equity REITs will be affected by changes in the values of and incomes from the properties they own. REITs are subject to other risks as well, including the fact that REITs are dependent on specialized management skills which may affect their ability to generate cash flow for operating purposes and to make distributions to shareholders or unitholders. REITs may have limited diversification and are subject to the risks associated with obtaining financing for real property.
- A U.S. domestic REIT can pass its income through to shareholders or unitholders without any tax on the REIT level if it complies with various requirements under the Internal Revenue Code of 1986, as amended. There is the risk that a REIT held by the Fund will fail to qualify for this tax-free pass-through treatment of its income. Similarly, REITs formed under the laws of non-U.S. countries may fail to qualify for corporate tax benefits made available by the governments of such countries.
- By investing in REITs indirectly through the Fund, in addition to bearing a proportionate share of the expenses of the Fund, shareholders of the Fund will also indirectly bear similar expenses of the REITs in which the Fund invests.

Real Estate Industry Risk (AXS Income Opportunities Fund). Because the Fund concentrates its net assets in the real estate industry (by investing in REITs and other companies that invest in real estate assets), it is particularly vulnerable to the risks of the real estate industry. Declines in real estate values, changes in interest rates, economic downturns, overbuilding and changes in zoning laws and government regulations can have a significant negative effect on companies in the real estate industry. Extended vacancies, a decline in rental income, failure to collect rents, increased competition from other properties and poor management can also affect the value and performance of companies that invest in real estate assets. The Fund's investments in non-U.S. REITs are subject to the risks associated with foreign investments and emerging markets generally including different legal and accounting standards than U.S. companies, less regulations, less liquid securities markets, and volatility in the prices of securities due to economic and social conditions abroad, political developments, and changes in the regulatory environments of foreign countries.

MLP Risk (AXS Income Opportunities Fund). Investment in securities of an MLP involves risks that differ from investments in common stock, including risks related to limited control and limited rights to vote on matters affecting the MLP, risks related to potential conflicts of interest between the MLP and the MLP's general partner, cash flow risks, dilution risks and risks related to the general partner's right to require unit-holders to sell their common units at an undesirable time or price. Certain MLP securities may trade in lower volumes due to their smaller capitalizations. Accordingly, those MLPs may be subject to more abrupt or erratic price movements and may lack sufficient market liquidity to enable the Fund to effect sales at an advantageous time or without a substantial drop in price. MLPs are generally considered interest-rate sensitive investments. During periods of interest rate volatility, these investments may not provide attractive returns.

MLPs may incur environmental costs and liabilities due to the nature of their businesses and the substances they handle. Changes in existing laws, regulations or enforcement policies governing the energy sector could significantly increase the compliance costs of MLPs. Certain MLPs could, from time to time, be held responsible for implementing remediation measures, the cost of which may not be recoverable from insurance. The Fund will select its investments in MLPs from the current small pool of issuers. Demand for investment opportunities in MLPs that operate energy-related businesses may exceed supply, which could make it difficult to operate the Fund.

MLP Tax Risk (AXS Income Opportunities Fund). MLPs are generally treated as partnerships for U.S. federal income tax purposes. A U.S. entity that is treated as a partnership for federal income tax purposes is not itself subject to federal income tax. Instead, the entity's partners are required to report on their federal income tax returns their shares of each item of the entity's income, gain, loss and deduction for each taxable year of the entity ending with or within the partner's taxable year. A cash distribution from a partnership is not itself taxable to the extent it does not exceed the distribute partner's basis in its partnership interest, and is generally treated as capital gain to the extent any cash distributed to a partner exceeds the partner's basis in the partnership. If the Fund invests in the equity securities of an MLP, the Fund will be a partner in that MLP. Thus, the Fund will be required to take into account the Fund's allocable share of the income, gains, losses, deductions, expenses and credits recognized by each such MLP, regardless of whether the MLP distributes cash to the Fund. The cash distributions that the Fund may receive with respect to its investments in equity securities of MLPs may exceed the net taxable income allocated to the Fund from such MLPs because of tax deductions such as depreciation, amortization and depletion that will be allocated to the Fund from the MLPs. Depreciation or other cost recovery deductions passed through to the Fund from investments in MLPs in a given year will generally reduce the Fund's taxable income, but those deductions may be recaptured in the Fund's income in one or more subsequent years. When recognized and distributed, recapture income will generally be taxable to shareholders at the time of the distribution at ordinary income tax rates, even though those shareholders might not have held shares in the Fund at the time the deductions were taken by the Fund, and even though those shareholders will not have corresponding economic gain on their shares at the time of the recapture. In order to distribute recapture income or to fund redemption requests, the Fund may need to liquidate investments, which may lead to additional recapture income. A change in current tax law, or a change in the business of an MLP, could result in an MLP being treated as a corporation or other form of taxable entity for U.S. federal income tax purposes, which could result in the MLP being required to pay U.S. federal income tax, excise tax or another form of tax on its income. The classification of an MLP as a corporation or other form of taxable entity for U.S. federal income tax purposes could reduce the amount of cash available for distribution by the MLP and could cause any such distributions received by the Fund to be treated as dividend income, return of capital, or capital gain. Therefore, if any MLPs owned by the Fund were treated as corporations or other forms of taxable entity for U.S. federal income tax purposes, the after-tax return to the Fund with respect to its investment in such MLPs could be materially reduced, which could cause a material decrease in the NAV of the Fund's shares.

Non-Diversification Risk (AXS Adaptive Plus Fund). The Fund is classified as "non-diversified," which means the Fund may invest a larger percentage of its assets in the securities of a smaller number of issuers than a diversified fund. Investment in securities of a limited number of issuers exposes the Fund to greater market risk and potential losses than if its assets were diversified among the securities of a greater number of issuers.

Counterparty Risk (AXS Chesapeake Strategy Fund, AXS FTSE Venture Capital Return Tracker Fund). The derivative contracts entered into by the Fund or the Subsidiary may be privately negotiated in the over-the-counter market. These contracts also involve exposure to credit risk, since contract performance depends in part on the financial condition of the counterparty. Relying on a counterparty exposes the Fund to the risk that a counterparty will not settle a transaction in accordance with its terms and conditions because of a dispute over the terms of the contract (whether or not bona fide) or because of a credit or liquidity problem, thus causing the Fund to suffer a loss. If a counterparty defaults on its payment obligations to the Fund, this default will cause the value of an investment in the Fund to decrease. In addition, to the extent the Fund deals with a limited number of counterparties, it will be more susceptible to the credit risks associated with those counterparties. The Fund is neither restricted from dealing with any particular counterparty nor from concentrating any or all of its transactions with one counterparty. The ability of the Fund to transact business with any one or number of counterparties and the absence of a regulated market to facilitate settlement may increase the potential for losses by the Fund.

Options Risk (AXS Dynamic Opportunity Fund, AXS Tactical Income Fund). A Fund may lose the entire put option premium paid if the underlying security does not decrease in value at expiration. Put options may not be an effective hedge because they may have imperfect correlation to the value of a Fund's portfolio securities. Purchased put options may decline in value due to changes in price of the underlying security, passage of time and changes in volatility. Written call and put options may limit a Fund's participation in equity market gains and may magnify the losses if the price of the written option instrument increases in value between the date when the Fund writes the option and the date on which the Fund purchases an offsetting position. A Fund will incur a loss as a result of a written options (also known as a short position) if the price of the written option instrument increases in value between the date when the Fund writes the option and the date on which the Fund purchases an offsetting position. A Fund will incur a loss as a result of a written options (also known as a short position) if the price of the written option instrument increases in value between the date when the Fund writes the option and the date on which the Fund purchases an offsetting position. A Fund's losses are potentially large in a written put transaction and potentially unlimited in an unhedged written call transaction.

Credit Risk (AXS Adaptive Plus Fund, AXS Chesapeake Strategy Fund, AXS Income Opportunities Fund, AXS Tactical Income Fund, AXS FTSE Venture Capital Return Tracker Fund). If an obligor (such as the issuer itself or a party offering credit enhancement) for a security held by the Fund fails to pay amounts due when required by the terms of the security, otherwise defaults, is perceived to be less creditworthy, becomes insolvent or files for bankruptcy, a security's credit rating is downgraded or the credit quality or value of any underlying assets declines, the value of the Fund's investment could decline. If the Fund enters into financial contracts (such as certain derivatives, repurchase agreements, reverse repurchase agreements, and when-issued, delayed delivery and forward commitment transactions), the Fund will be subject to the credit risk presented by the counterparties. The Fund is subject to greater levels of credit risk to the extent it holds below investment grade debt securities (securities have a higher risk of issuer default because, among other reasons, issuers of junk bonds often have more debt in relation to total capitalization than issuers of investment grade securities. These securities are considered predominantly speculative, tend to be less liquid and are more difficult to value than higher rated securities and may involve major risk of exposure to adverse conditions and negative sentiments. They may be in default or in danger of default as to principal and interest.

Leveraging Risk (AXS Adaptive Plus Fund, AXS Chesapeake Strategy Fund, AXS Income Opportunities Fund, AXS Market Neutral Fund, AXS FTSE Venture Capital Return Tracker Fund). The use of leverage, such as the use of borrowing and/or entering into derivatives futures contracts, options, and short sales, may magnify the Funds' gains or losses. Because many derivatives have a leverage component, adverse changes in the value or level of the underlying instrument can result in a loss substantially greater than the amount invested in the derivative itself. Certain derivatives have the potential for unlimited loss, regardless of the size of the initial investment.

Liquidity Risk (AXS Chesapeake Strategy Fund, AXS FTSE Venture Capital Return Tracker Fund). Due to a lack of demand in the marketplace or other factors, such as market turmoil, a Fund may not be able to sell some or all of the investments that it holds, or if the Fund is forced to sell an illiquid asset to meet redemption requests or other cash needs, it may only be able to sell those investments at a loss. Liquidity risk arises, for example, from small average trading volumes, trading restrictions, or temporary suspensions of trading. In addition, when the market for certain investments is illiquid, the Fund may be unable to achieve its desired level of exposure to a certain sector. Liquid investments may become illiquid or less liquid after purchase by the Fund, particularly during periods of market turmoil. Illiquid and relatively less liquid investments may be harder to value, especially in changing markets. To the extent the Funds intend to invest in swaps, it may be difficult or impossible for the Funds to liquidate such investments. Currency Risk (AXS Chesapeake Strategy Fund, AXS Dynamic Opportunity Fund, AXS Income Opportunities Fund, AXS Tactical Income Fund). The values of investments in securities denominated in foreign currencies increase or decrease as the rates of exchange between those currencies and the U.S. dollar change. Currency conversion costs and currency fluctuations could erase investment gains or add to investment losses. Currency exchange rates can be volatile and are affected by factors such as general economic conditions, the actions of the United States and foreign governments or central banks, the imposition of currency controls, and speculation.

Short Sales Risk (AXS Chesapeake Strategy Fund, AXS Dynamic Opportunity Fund, AXS Income Opportunities Fund, AXS Market Neutral Fund,). In connection with a short sale of a security or other instrument, the Fund is subject to the risk that instead of declining, the price of the security or other instrument sold short will rise. If the price of the security or other instrument sold short increases between the date of the short sale and the date on which the Fund replaces the security or other instrument borrowed to make the short sale, the Fund will experience a loss, which is theoretically unlimited since there is a theoretically unlimited potential for the market price of a security or other instrument sold short to increase. Shorting options or futures may have an imperfect correlation to the assets held by the Fund and may not adequately protect against losses in or may result in greater losses for the Fund's portfolio. By investing the proceeds received from selling securities short, the Fund is employing leverage, which creates special risks. Furthermore, until the Fund replaces a security borrowed, or sold short, it must pay to the lender amounts equal to any dividends that accrue during the period of the short sale. In addition, the Fund will incur certain transaction fees associated with short selling.

Subsidiary Risk (AXS Chesapeake Strategy Fund). By investing in its Subsidiary, the relevant Fund will be indirectly exposed to the risks associated with the Subsidiary's investments. The Subsidiary is not registered under the 1940 Act and, unless otherwise noted in this Prospectus, is not itself subject regulation under the 1940 Act. Thus, the Fund, as an investor in the Subsidiary, will not have all of the protections offered to investors in regulated investment companies. The Fund, however, wholly owns and controls the Subsidiary. Further, the Advisor acts as the investment advisor for the Subsidiary, making it unlikely that the Subsidiary would intentionally take action contrary to the interests of the Fund and its shareholders.

Changes in the laws of the United States, the U.S. states or the Cayman Islands could prevent the Subsidiary from operating as described in this Prospectus and could negatively affect the Fund and its shareholders. In addition, the Cayman Islands currently does not impose any income, corporate, capital gain or withholding taxes on the Subsidiary. If this were to change and the Subsidiary were required to pay Cayman Islands taxes, the investment returns of the Fund would be adversely affected.

ETF Risk (AXS Adaptive Plus Fund, AXS Dynamic Opportunity Fund, AXS Tactical Income Fund). Investing in an ETF will provide the Funds with exposure to the securities comprising the index on which the ETF is based and will expose the Funds to risks similar to those of investing directly in those securities. Shares of ETFs typically trade on securities exchanges and may at times trade at a premium or discount to their net asset values. In addition, an ETF may not replicate exactly the performance of the benchmark index it seeks to track for a number of reasons, including transaction costs incurred by the ETF, the temporary unavailability of certain index securities or the number of securities between the ETF and the index with respect to the weighting of securities or the number of securities held. Investing in ETFs, which are investment companies, involves duplication of advisory fees and certain other expenses. The Funds will pay brokerage commissions in connection with the purchase and sale of shares of ETFs.

ETF and Mutual Fund Risk (AXS Income Opportunities Fund, AXS FTSE Venture Capital Return Tracker Fund). Investing in ETFs or mutual funds (including other funds managed by the Advisor or Sub-Advisor) will provide the Fund with exposure to the risks of owning the underlying securities the ETFs or mutual funds hold. Shares of ETFs typically trade on securities exchanges and may at times trade at a premium or discount to their net asset values. In addition, an ETF or a mutual fund, if the mutual fund is an index fund, may not replicate exactly the performance of the benchmark index it seeks to track for a number of reasons, including transaction costs incurred by the ETF or mutual fund, the temporary unavailability of certain index securities in the secondary market, or discrepancies between the ETF or mutual fund and the index with respect to the weighting of securities or the number of securities held. It may be more expensive for the Fund to invest in an ETF or mutual fund than to own the portfolio securities of these investment vehicles directly. Investing in ETFs and mutual funds, which are investment companies, involves duplication of advisory fees and certain other expenses. The Fund will pay brokerage commissions in connection with the purchase and sale of shares of ETFs.

ETN Risk (AXS Income Opportunities Fund). ETNs are debt securities that combine certain aspects of ETFs and bonds. ETNs are not investment companies and thus are not regulated under the 1940 Act. ETNs, like ETFs, are traded on stock exchanges and generally track specified market indices, and their value depends on the performance of the underlying index and the credit rating of the issuer. ETNs may be held to maturity, but unlike bonds there are no periodic interest payments and principal is not protected.

Tax Risk (AXS Chesapeake Strategy Fund). To qualify for the tax treatment available to regulated investment companies under the Code, the Fund must derive at least 90% of its gross income for each taxable year from sources treated as "qualifying income." Income derived from direct investments in commodities is not "qualifying income." In addition, the IRS has issued a revenue ruling concluding that income and gains from certain commodity-linked derivatives do not constitute "qualifying income." It is possible that the Fund will from time to time make investments in commodities and commodity-linked derivatives directly, rather than through its Subsidiary, and therefore it is possible that some of the Fund's income will not constitute "qualifying income." The IRS has indicated in another revenue ruling that income from certain instruments, such as certain structured notes, that create commodity exposure may constitute "qualifying income." To the extent necessary for it to qualify as a regulated investment company, the Fund generally intends to limit its investments in commodities and commodity-linked derivatives to those that it expects will generate qualifying income.

The tax treatment of the Fund's investment in commodity interests or in its Subsidiary could also be adversely affected by future legislation or Treasury regulations. If income derived by the Fund from its investments in commodity interests and in its Subsidiary does not constitute "qualifying income," the Fund may not be able to qualify as a regulated investment company under the Code; in that case, the Fund would be subject to U.S. federal income tax at the regular corporate rate on its taxable income, including its net capital gain, even if such income were distributed to its shareholders, and all distributions out of earnings and profits would be taxed to shareholders as dividend income. If future legislation, Treasury regulations or IRS guidance further limits the Fund's ability to treat its income from its investments in commodity interests or in the Subsidiary as "qualifying income," the Fund and the Advisor will consider what action to take, including potentially liquidating the Fund.

For U.S. federal income tax purposes, the Subsidiary will be treated as a corporation. As a result, the Subsidiary will be treated as conducting the activities, and recognizing the income. The Subsidiary will be subject to U.S. federal income tax, at the rate applicable to U.S. corporations, on its net income, if any, that is treated as "effectively connected" with the conduct of a trade or business in the United States ("effectively connected income"). In addition, the Subsidiary would be subject to a 30% U.S. branch profits tax in respect of its "dividend equivalent amount," as defined in Section 884 of the Code, attributable to its effectively connected income. The Fund expects that, in general, the activities of the Subsidiary will be conducted in a manner such that the Subsidiary will not be

treated as engaged in the conduct of a U.S. trade or business. In this regard, Section 864(b) of the Code provides that trading in commodities engaged in by a taxpayer for its own account does not constitute the conduct of a trade or business in the United States, provided that the commodities are of a kind customarily dealt in on an organized commodity exchange and the transaction is of a kind customarily consummated at such place. Similarly, proposed Treasury regulations provide that trading in commodity swaps generally does not constitute the conduct of a U.S. trade or business. There can be no assurance, however, that the Subsidiary will not recognize any effectively connected income. The imposition of U.S. federal tax on the Subsidiary's effectively connected income could significantly reduce the Fund's returns.

Portfolio Turnover Risk (AXS Dynamic Opportunity Fund, AXS Market Neutral Fund, AXS Tactical Income Fund). Active and frequent trading of a Fund's securities may lead to higher transaction costs and may result in a greater number of taxable transactions, which could negatively affect the Fund's performance. A high rate of portfolio turnover is 100% or more.

Stock Market Risk (AXS Market Neutral Fund). The value of the Fund's assets will fluctuate as the equity market fluctuates, although the *Beta*-adjusted market neutral focus of the Fund should reduce the effect of general market fluctuations on the valuation of the Fund as a whole. The value of the Fund's long and short investments each may decline, and each may decline in value at the same time, sometimes rapidly and unpredictably, simply because of economic changes or other events that affect large portions of the market.

Borrowing Risk (AXS Market Neutral Fund). Borrowing money for investment purposes involves certain risks to the Fund's shareholders, including potential for higher volatility of the net asset value of the Fund's shares and the relatively greater effect of portfolio holdings on the net asset value of the shares. In addition, interest costs on borrowings may fluctuate with changing market interest rates and may partially offset or exceed the return earned on the borrowed funds. Also, during times of borrowing under adverse market conditions, the Fund might have to sell portfolio securities to meet interest or principal payments at a time when fundamental investment considerations would not favor such sales. Unless profits on assets acquired with borrowed funds exceed the costs of borrowing, the use of borrowing will diminish the investment performance of the Fund compared with what it would have been without borrowing.

Sector Focus Risk (AXS Income Opportunities Fund, AXS FTSE Venture Capital Return Tracker Fund). The Fund may invest a larger portion of its assets in one or more sectors than many other mutual funds and thus will be more susceptible to negative events affecting those sectors. At times the performance of the Fund's investments may lag the performance of other sectors or the broader market as a whole. Such underperformance may continue for extended periods of time. As of September 30, 2024, 28.9% of the FTSE Venture Capital Return Tracker Fund's assets were invest in the information technology sector. Companies in the information technology sector can be significantly affected by intense competition, consumer preferences, problems with product compatibility and government regulation.

Asset Coverage Risk (AXS Income Opportunities Fund, AXS Market Neutral Fund). As a series of an investment company registered with the SEC, the Fund must engage in certain measures to "cover" open positions with respect to certain kinds of derivatives and short sales. The Fund reserves the right to modify its asset coverage policies in the future to comply with any changes in the positions from time to time articulated by the SEC or its staff regarding asset coverage. By setting aside assets equal to only its net obligations under cash-settled instruments, the Fund will have the ability to employ leverage to a greater extent than if the Fund were required to set aside assets equal to the full notional amount of the instruments. The Fund may incur losses on derivatives and other leveraged investments (including the entire amount of the Fund's investment in such investments) even if they are covered. The Fund, at its discretion, may forgo asset coverage in favor of implementing the SEC's new and

more comprehensive requirements under Rule 18f-4 of the 1940 Act, including value-at-risk ("VaR") limitations on the Fund's leverage risk. The AXS Market Neutral Fund may incur losses on derivatives and other leveraged investments (including the entire amount of the Fund's investment in such investments) even if they are covered.

Government-Sponsored Entities Risk (AXS Adaptive Plus Fund, AXS Income Opportunities Fund, AXS Tactical Income Fund). The Fund's investment in U.S. government obligations may include securities issued or guaranteed as to principal and interest by the U.S. government, or its agencies or instrumentalities. Payment of principal and interest on U.S. government obligations may be backed by the full faith and credit of the United States or may be backed solely by the issuing or guaranteeing agency or instrumentality itself. There can be no assurance that the U.S. government would provide financial support to its agencies or instrumentalities (including government-sponsored enterprises) when it is not obligated to do so.

Government Intervention and Regulatory Changes Risk (AXS Chesapeake Strategy Fund, AXS FTSE Venture Capital Return Tracker Fund). In response to the global financial crisis that began in 2007, which caused a significant decline in the value and liquidity of many securities and unprecedented volatility in the markets, the U.S. government and the Federal Reserve, as well as certain foreign governments and their central banks took steps to support financial markets, including by keeping interest rates low. Similar steps were taken again in 2020 in an effort to support the economy during the coronavirus pandemic. In 2022, the Federal Reserve began to unwind its balance sheet by not replacing existing bond holdings as they mature ("Quantitative Tightening"). Also in 2022, the Federal Reserve began raising the federal funds rate in an effort to fight inflation. Government interventions such as those described above may not work as intended, particularly if the efforts are perceived by investors as being unlikely to achieve the desired results. In addition, legal and regulatory changes could occur that may adversely affect the Fund, its investments, and its ability to pursue its investment strategies and/or increase the costs of implementing such strategies. For example, the regulation of derivatives markets has increased over the past several years, and additional future regulation of the derivatives markets may make derivatives more costly, may limit the availability or reduce the liquidity of derivatives, or may otherwise adversely affect the value or performance of derivatives. Any such adverse future developments could impair the effectiveness or raise the costs of the Fund's derivative transactions, impede the employment of the Fund's derivatives strategies, or adversely affect the Fund's performance. A Fund also may be adversely affected by changes in the enforcement or interpretation of existing statutes and rules by governmental regulatory authorities or self-regulatory organizations.

To the extent that the Advisor is registered as a commodity pool operator or a commodity trading advisor under the CEA, it is subject to a comprehensive scheme of regulations administered by the CFTC and the NFA, the self-regulatory body for futures and swaps firms, with respect to both their own operations and those of the Funds. The CFTC has determined that many of its disclosure and reporting requirements that otherwise apply to registered commodity pools will not apply with respect to commodity pools that are SEC-registered investment companies, like the Funds.

Bank Loan Risk (AXS Tactical Income Fund). The market for bank loans may not be highly liquid and the Fund may have difficulty selling them. These investments expose the Fund to the credit risk of both the financial institution and the underlying borrower.

Cash and Cash Equivalents Risk (AXS Tactical Income Fund). When the Fund is out of the market and invests in cash and cash equivalents, there is a risk that the market will begin to rise rapidly, and the Fund will not be able to reinvest its cash positions into areas of the advancing market quickly enough to capture the initial returns of changing market conditions.

Convertible Securities Risk (AXS Income Opportunities Fund). Convertible securities are securities that are convertible into or exchangeable for common or preferred stock. The values of convertible securities may be affected by changes in interest rates, the creditworthiness of their issuer, and the ability of the issuer to repay principal and to make interest payments. A convertible security tends to perform more like a stock when the underlying stock price is high and more like a debt security when the underlying stock price is low. A convertible security is not as sensitive to interest rate changes as a similar non-convertible debt security and generally has less potential for gain or loss than the underlying stock.

Floating Rate Risk (AXS Tactical Income Fund). Changes in short-term market interest rates will directly affect the yield on Fund shares whose investments are normally invested in floating rate debt. If short-term market interest rates fall, the yield on the Fund's shares will also fall. Conversely, when short-term market interest rates rise, because of the lag between changes in such short-term rates and the resetting of the floating rates on the floating rate debt in the Fund's portfolio, the impact of rising rates will be delayed to the extent of such lag.

IPO Risk (AXS Income Opportunities Fund). The market value of IPO shares will fluctuate considerably due to factors such as the absence of a prior public market, unseasoned trading, the small number of shares available for trading and limited information about the issuer. The purchase of IPO shares may involve high transaction costs. IPO shares are subject to market risk and liquidity risk.

Model Risk (AXS Tactical Income Fund). Like all quantitative analysis, the Advisor's investment model carries a risk that the mathematical model used might be based on one or more incorrect assumptions. Rapidly changing and unforeseen market dynamics could also lead to a decrease in short term effectiveness of the Advisor's algorithmic model. No assurance can be given that the Fund will be successful under all or any market conditions.

Municipal Bond Risk (AXS Tactical Income Fund). The value of municipal bonds that depend on a specific revenue source or general revenue source to fund their payment obligations may fluctuate as a result of changes in the cash flows generated by the revenue source(s) or changes in the priority of the municipal obligation to receive the cash flows generated by the revenue source(s). In addition, changes in federal tax laws or the activity of an issuer may adversely affect the tax-exempt status of municipal bonds. There is no guarantee that a municipality will pay interests or repay principal.

Private Placements and Restricted Securities Risks (AXS Income Opportunities Fund). Private placement securities are securities that have been privately placed and are not registered under the Securities Act of 1933, as amended (the "Securities Act"). They are eligible for sale only to certain eligible investors. Private placements often may offer attractive opportunities for investment not otherwise available on the open market. Private placement and other "restricted" securities often cannot be sold to the public without registration under the Securities Act or an exemption from registration (such as Rules 144 or 144A).

Investing in private placements and other restricted securities is subject to certain risks. Private placements may be considered illiquid securities. Private placements typically are subject to restrictions on resale as a matter of contract or under federal securities laws. Because there may be relatively few potential purchasers for such securities, especially under adverse market or economic conditions or in the event of adverse changes in the financial condition of the issuer, the Fund could find it more difficult to sell such securities when it may be advisable to do so or it may be able to sell such securities only at prices lower than if such securities were more widely held. At times, it also may be more difficult to determine the fair value of such securities for purposes of computing the Fund's net asset value due to the absence of a trading market. Also, the Fund may get only limited information about the issuer of a restricted security, so it may be less able to predict a loss.

Warrants and Rights Risk (AXS Income Opportunities Fund). A warrant gives the holder a right to purchase, at any time during a specified period, a predetermined number of shares of common stock at a fixed price. Rights are similar to warrants but typically have a shorter duration and are issued by a company to existing stockholders to provide those holders the right to purchase additional shares of stock at a later date. Unlike a convertible debt security or preferred stock, a warrant or right does not pay fixed dividends. A warrant or right may lack a liquid secondary market for resale. The price of a warrant or right may fluctuate as a result of speculation or other factors. In addition, the price of the underlying security may not reach, or have reasonable prospects of reaching, a level at which the warrant or right can be exercised prudently (in which case the warrant or right may expire without being exercised, resulting in a loss of the Fund's entire investment in the warrant or right). If the Fund owns common stock of a company, failing to exercise rights to purchase common stock would dilute the Fund's interest in the issuing company. The market for rights is not well developed and the Fund may not always realize full value on the sale of rights.

Cybersecurity Risk (All Funds). Cybersecurity incidents may allow an unauthorized party to gain access to Fund assets, customer data (including private shareholder information), or proprietary information, or cause a Fund, the Advisor, the Sub-Advisor and/or other service providers (including custodians, sub-custodians, transfer agents and financial intermediaries) to suffer data breaches, data corruption or loss of operational functionality. A cybersecurity incident may disrupt the processing of shareholder transactions, impact a Fund's ability to calculate its net asset value, and prevent shareholders from redeeming their shares. Issuers of securities in which the Fund invests are also subject to cybersecurity risks, and the value of those securities could decline if the issuers experience cybersecurity incidents.

Recent Market Events (All Funds). Periods of market volatility may occur in response to market events, public health emergencies, natural disasters or climate events, and other economic, political, and global macro factors. For example, in recent years the large expansion of government deficits and debt as a result of government actions to mitigate the effects of the COVID-19 pandemic and inflation have resulted in extreme volatility in the global economy and in global financial markets. In addition, military conflicts and wars, such as Russia's invasion of Ukraine and the war among Israel, Hamas and other militant groups in the Middle East, have increased tensions in Europe and the Middle East and have caused and could continue to cause market disruptions in the regions and globally.

The U.S. government and the Federal Reserve, as well as certain foreign governments and central banks, took extraordinary actions to support local and global economies and the financial markets in response to the COVID-19 pandemic. This and other government intervention into the economy and financial markets may not work as intended, and have resulted in a large expansion of government deficits and debt, the long-term consequences of which are not known. In addition, raising the ceiling on U.S. government debt and passing periodic legislation to fund the government have become increasingly politicized. Any failure to do either could lead to a default on U.S. government obligations, with unpredictable consequences for economies and markets in the United States and elsewhere.

In September 2024, the Federal Reserve lowered interest rates for the first time since 2020. Changing interest rate environments (whether downward or upward) impact various sectors of the economy and asset classes in different ways. For example, low interest rate environments tend to be positive for the equity markets, whereas high interest rate environments tend to apply downward pressure on earnings and equity prices.

The events and circumstances described above could be prolonged and could adversely affect the value and liquidity of the Fund's investments, impair the Fund's ability to satisfy redemption requests, and negatively impact the Fund's performance. Other market events may cause similar disruptions and effects.

For further information about the risks of investing in the Funds, please see the SAI.

Index Disclaimers

THE AXS FTSE VENTURE CAPITAL RETURN TRACKER FUND (THE "PRODUCT") IS NOT SPONSORED, ENDORSED, SOLD OR PROMOTED BY REFINITIV US LLC OR ANY OF ITS SUBSIDIARIES OR AFFILIATES ("REFINITIV"). REFINITIV MAKES NO REPRESENTATION OR WARRANTY, EXPRESS OR IMPLIED, TO THE OWNERS OF THE PRODUCT OR ANY MEMBER OF THE PUBLIC REGARDING THE ADVISABILITY OF INVESTING IN SECURITIES GENERALLY OR IN THE PRODUCT PARTICULARLY OR THE ABILITY OF THE THOMSON REUTERS VENTURE CAPITAL INDEX (THE "INDEX") TO TRACK GENERAL MARKET PERFORMANCE. FTSE'S ONLY RELATIONSHIP TO THE PRODUCT AND THE ADVISOR (THE "LICENSEE") IS THE LICENSING OF THE INDEX, WHICH IS DETERMINED, COMPOSED AND CALCULATED BY REFINITIV OR ITS LICENSORS WITHOUT REGARD TO THE LICENSEE OR THE PRODUCT. REFINITIV HAS NO OBLIGATION TO TAKE THE NEEDS OF THE LICENSEE OR THE OWNERS OF THE PRODUCT INTO CONSIDERATION IN CONNECTION WITH THE FOREGOING. REFINITIV IS NOT RESPONSIBLE FOR AND HAS NOT PARTICIPATED IN THE DETERMINATION OF THE TIMING OF, PRICES AT, OR QUANTITIES OF THE PRODUCT TO BE ISSUED OR IN THE DETERMINATION OR CALCULATION OF THE EQUATION BY WHICH THE PRODUCT IS TO BE CONVERTED INTO CASH. REFINITIV HAS NO OBLIGATION OR LIABILITY IN CONNECTION WITH THE ADMINISTRATION, MARKETING OR TRADING OF THE PRODUCT.

REFINITIV DOES NOT GUARANTEE THE QUALITY, ACCURACY AND/OR THE COMPLETENESS OF THE INDEX OR ANY DATA INCLUDED THEREIN. REFINITIV MAKES NO WARRANTY, EXPRESS OR IMPLIED, AS TO RESULTS TO BE OBTAINED BY LICENSEE, OWNERS OF THE PRODUCT, OR ANY OTHER PERSON OR ENTITY FROM THE USE OF THE INDEX OR ANY DATA INCLUDED THEREIN IN CONNECTION WITH THE RIGHTS LICENSED HEREUNDER OR FOR ANY OTHER USE. REFINITIV MAKES NO EXPRESS OR IMPLIED WARRANTIES, AND HEREBY EXPRESSLY DISCLAIMS ALL WARRANTIES OF MERCHANTABILITY OR FITNESS FOR A PARTICULAR PURPOSE OR USE WITH RESPECT TO THE INDEX OR ANY DATA INCLUDED THEREIN. WITHOUT LIMITING ANY OF THE FOREGOING, IN NO EVENT SHALL REFINITIV HAVE ANY LIABILITY FOR ANY SPECIAL, PUNITIVE, INDIRECT, INCIDENTAL OR CONSEQUENTIAL DAMAGES (INCLUDING, WITHOUT LIMITATION, LOST PROFITS), EVEN IF NOTIFIED OF THE POSSIBILITY OF SUCH DAMAGES.

Portfolio Holdings Information

A description of the Funds' policies and procedures with respect to the disclosure of the Funds' portfolio securities is available in the Funds' SAI. Currently, disclosure of each Fund's holdings is required to be made quarterly within 60 days of the end of each fiscal quarter in the Funds' Form N-CSR filings, and in their monthly holdings reports on Form N-PORT.

MANAGEMENT OF THE FUNDS

Investment Advisor

AXS Investments LLC, a Delaware limited liability company formed in October 2019, which maintains its principal offices at 181 Westchester Avenue, Suite 402, Port Chester, New York 10573, acts as the investment advisor to the Funds pursuant to an investment advisory agreement (the "Advisory Agreement") with the Trust. The Advisor is an investment advisor registered with the SEC and provides investment advice to open-end funds. The Advisor has approximately \$1.11 billion in assets under management as of September 30, 2024. The Advisor is registered with the CFTC as a commodity pool operator with respect to the AXS FTSE Venture Capital Return Tracker Fund.

Subject to the general supervision of the Board, the Advisor is responsible for managing each Fund in accordance with its investment objectives and policies using the approaches discussed in the "Principal Investment Strategies" section of this Prospectus, and, as applicable, selecting and overseeing the performance of the Sub-Advisor with regard to the management of the respective Fund in accordance with the same.

The Advisor is also responsible for the Subsidiary's day-to-day business pursuant to an investment advisory agreement with the Subsidiary, under the same terms, as are provided to the AXS Chesapeake Strategy Fund (the "Subsidiary Advisory Agreement"). The Subsidiary Advisory Agreement provides for automatic termination upon the termination of the investment advisory agreement with respect to the AXS Chesapeake Strategy Fund. Additionally, as with the AXS Chesapeake Strategy Fund, the Advisor delegates elements of the management of the Subsidiary's portfolio to the AXS Chesapeake Strategy Fund's Sub-Advisor, which also serves as the Subsidiary's sub-advisor. Under the sub-advisory agreement, the Sub-Advisor provides the Subsidiary with the same type of management services, under the same terms, as are provided to the AXS Chesapeake Strategy Fund ("Subsidiary Sub-Advisory Agreement"). The Advisor pays the Subsidiary's Sub-Advisor a fee for its services.

The Advisor has contractually agreed, for so long as the AXS Chesapeake Strategy Fund invests in the Subsidiary, to waive the management fee it receives from the Fund in an amount equal to the management fee paid to the Advisor by the Subsidiary. This undertaking will continue in effect for so long as the Fund invests in the Subsidiary and may not be terminated by the Advisor unless each first obtains the prior approval of the Board for such termination. The Subsidiary has also entered into separate contracts for the provision of custody, fund accounting, fund administration, and audit services with the same service providers that provide those services to the Fund. The AXS Chesapeake Strategy Fund will also bear the fees and expenses incurred in connection with the custody, fund accounting, fund administration, and audit services that the Subsidiary receives. The expenses of the Subsidiary are consolidated into the expenses of the Fund. The Subsidiary's financial statements are consolidated in the AXS Chesapeake Strategy Fund's annual audited financial statements and semi-annual unaudited financial statements which are included in the annual and semi-annual reports, respectively, provided to shareholders.

Pursuant to the Advisory Agreement, for its services, the Advisor is entitled to receive an annual management fee as listed below of each Fund's average daily net assets, calculated daily and payable twice a month. For the fiscal year ended September 30, 2024, the Advisor received advisory fees, net of fee waivers, as follows:

Fund	Contractual Advisory Fees As a Percentage of Average Daily Net Assets	Advisory Fee (Net of Fee Waivers) As a Percentage of Average Daily Net Assets
AXS Adaptive Plus Fund	1.50%	1.47%
AXS Chesapeake Strategy Fund	1.45%	1.02%
AXS Dynamic Opportunity Fund	1.25%	1.17%
AXS Income Opportunities Fund	1.00%	0.71%
AXS Market Neutral Fund	1.40%	0.38%
AXS Tactical Income Fund	1.00%	0.00%
AXS FTSE Venture Capital Return Tracker Fund	1.25%	1.03%

Sub-Advisor

Chesapeake Capital Corporation, with its principal place of business at 100 South Ashley Drive, Suite 1140, Tampa, Florida 33602, serves as the Sub-Advisor to the AXS Chesapeake Strategy Fund pursuant to a sub-advisory agreement with the Advisor (the "Chesapeake Agreement"). Chesapeake was founded in 1988 and has been a registered investment advisor with the SEC since 2016. Chesapeake is responsible for the day-to-day management of the Chesapeake Strategy Fund's and the AXS Chesapeake Strategy Fund Limited's futures portfolio, selection of the Fund's portfolio investments and supervision of its portfolio transactions subject to the general oversight of the Board and the Advisor. Chesapeake manages capital for investment companies, other pooled investment vehicles, pension plans, charitable organizations, state and municipal government entities, and insurance companies, among other clients. As of September 30, 2024, Chesapeake had approximately \$209 million under management. Chesapeake is registered with the CFTC as a "commodity pool operator" and "commodity trading advisor" with respect to the AXS Chesapeake Strategy Fund.

The Advisor, not the applicable Fund, compensates the Sub-Advisor with a management fee based on the allocated average daily net assets of the Fund, out of the investment advisory fees it receives from the Fund.

A discussion regarding the basis for the Board's approval of the Advisory and Sub-Advisory Agreements is available in the:

• Semi-Annual Report to shareholders dated March 31, 2024, for the:

AXS Adaptive Plus Fund,

AXS Chesapeake Strategy Fund,

AXS Market Neutral Fund,

AXS Income Opportunistic Fund

AXS Market Neutral Fund

AXS Tactical Income Fund, and

AXS FTSE Venture Capital Return Tracker Fund;

Manager of Managers Structure

The Advisor and the Trust have received an exemptive order from the SEC for the Funds which allows the Advisor to operate the Funds under a "manager of managers" structure (the "Order"). Pursuant to the Order, the Advisor may, subject to the approval of the Board, hire or replace sub-advisors and modify any existing or future agreement with such sub-advisors without obtaining shareholder approval.

Pursuant to the Order, the Advisor, with the approval of the Board, has the discretion to terminate any sub-advisor and allocate and reallocate a Fund's assets among the Advisor and any other sub-advisor. The Advisor has the ultimate responsibility, subject to the oversight and supervision by the Board, to oversee any sub-advisor for a Fund and to recommend, for approval by the Board, the hiring, termination and replacement of sub-advisors for a Fund. In evaluating a prospective sub-advisor, the Advisor will consider, among other things, the proposed sub-advisor's experience, investment philosophy and historical performance. The Advisor remains ultimately responsible for supervising, monitoring and evaluating the performance of any sub-advisor retained to manage a Fund or its Subsidiary. Within 90 days after hiring any new sub-advisor, the respective Fund's shareholders will receive information about any new sub-advisory relationships. Use of the "manager of managers" structure does not diminish the Advisor's responsibilities to the Funds under its Advisory Agreement. The Advisor has overall responsibility, subject to oversight by the Board, to oversee the sub-advisors and recommend their hiring, termination and replacement. Specifically, the Advisor will, subject to the review and approval of the Board: (a) set a Fund's overall investment strategy; (b) evaluate, select and recommend sub-advisors to manage all or a portion of a Fund's or Subsidiary's assets; and (c) implement procedures reasonably designed to ensure that each sub-advisor complies with the respective Fund's or Subsidiary's investment goal, policies and restrictions. Subject to the review by the Board, the Advisor will: (a) when appropriate, allocate and reallocate a Fund's or Subsidiary's assets among multiple sub-advisors; and (b) monitor and evaluate the performance of the sub-advisors. Replacement of the Advisor or the imposition of material changes to the Advisory Agreement would continue to require prior shareholder approval.

Portfolio Managers

AXS Investments LLC

Parker Binion (AXS Adaptive Plus Fund, AXS Dynamic Opportunity Fund, AXS Income Opportunities Fund, AXS Tactical Income Fund, AXS FTSE Venture Capital Return Tracker Fund) joined the Advisor in January 2021. Prior to joining the Advisor, Mr. Binion was a portfolio manager of Kerns Capital Management, Inc. since September 2014, and was responsible for managing the firm's separately managed account strategies and hedging/net exposure strategies. Prior to 2014, Mr. Binion was an investment advisor representative with Heritage Capital from 2012 to 2014. He holds an A.B. in political science with a concentration in economics from Duke University and a J.D. with honors from the University of Texas at Austin.

Travis Trampe (AXS Adaptive Plus Fund, AXS Dynamic Opportunity Fund, AXS Income Opportunities Fund, AXS Tactical Income Fund, AXS FTSE Venture Capital Return Tracker Fund) joined the Advisor in 2022. Prior to joining the Advisor, Mr. Trampe was a portfolio manager with ETF issuers and asset management firms for over 15 years, where he was responsible for managing ETFs, mutual funds, UCITS and other fund vehicles. Mr. Trampe's asset management tenure includes longtime experience in portfolio management, trade execution and fund operations in U.S. and global securities markets. Mr. Trampe holds a B.S. in finance and mathematics from Nebraska Wesleyan University.

Chesapeake (AXS Chesapeake Strategy Fund)

Jerry Parker, Chairman of the Board of Directors and the Chief Executive Officer of Chesapeake, is primarily and jointly responsible for the day-to-day management of the Futures Portfolio of the Chesapeake Strategy Fund. Mr. Parker has overseen Chesapeake's operations and trading since the firm's inception in 1988. Mr. Parker received a Bachelor of Science degree in Commerce and a minors in Sales specializing in customer segmentation from Salesforce, with an emphasis in Accounting from the University of Virginia in January 1980.

Michael L. Ivie, Director of Research, joined Chesapeake in 1991. Mr. Ivie oversees Chesapeake's ongoing research efforts. Mr. Ivie received a Bachelor of Science degree in Mathematics from Louisiana State University in 1989.

The SAI provides additional information about the portfolio managers' method of compensation, other accounts managed by the portfolio managers and the portfolio managers' ownership of Fund securities.

Other Service Providers

ALPS Distributors, Inc. (the "Distributor") is the Trust's principal underwriter and acts as the Trust's distributor in connection with the offering of Fund shares. The Distributor may enter into agreements with banks, broker-dealers, or other financial intermediaries through which investors may purchase or redeem shares. The Distributor is not affiliated with the Trust, the Advisor, the Sub-Advisor or any other service provider for the Funds.

Fund Expenses

Each Fund is responsible for its own operating expenses (all of which will be borne directly or indirectly by the Fund's shareholders), including among others, legal fees and expenses of counsel to the Fund and the Fund's independent trustees; insurance (including trustees' and officers' errors and omissions insurance); auditing and accounting expenses; taxes and governmental fees; listing fees; fees and expenses of the Fund's custodians, administrators, transfer agents, registrars and other service providers; expenses for portfolio pricing services by a pricing agent, if any; expenses in connection with the issuance and offering of shares; brokerage commissions and other costs of acquiring or disposing of any portfolio holding of the Fund and any litigation expenses.

The Advisor has contractually agreed to waive its fees and/or pay for operating expenses of each Fund to ensure that the total annual fund operating expenses (excluding any taxes, leverage interest, brokerage commissions, dividend and interest expenses on short sales, acquired fund fees and expenses as determined in accordance with Form N-1A, expenses incurred in connection with any merger or reorganization, and extraordinary expenses such as litigation expenses) do not exceed the following. This agreement is in effect through January 31, 2026, with respect to the AXS Adaptive Plus Fund, AXS Chesapeake Strategy Fund, AXS Income Opportunities Fund, AXS Market Neutral Fund, AXS FTSE Venture Capital Return Tracker Fund, AXS Dynamic Opportunity Fund and AXS Tactical Income Fund, and it may be terminated before that date only by the Trust's Board of Trustees.

	Expense Cap as percent of the average daily net assets				
					Investor
Fund	Class A	Class C	Class I	Class D	Class
AXS Adaptive Plus Fund	N/A	N/A	1.99%	N/A	2.24%
AXS Chesapeake Strategy Fund	N/A	N/A	1.85%	N/A	N/A
AXS Dynamic Opportunity Fund	N/A	N/A	2.15%	N/A	N/A
AXS Income Opportunities Fund	N/A	N/A	1.40%	2.40%	N/A
AXS Market Neutral Fund	N/A	N/A	1.45%	N/A	N/A
AXS Tactical Income Fund	N/A	N/A	2.00%	N/A	N/A
AXS FTSE Venture Capital Return Tracker Fund	1.75%	2.50%	1.50%	N/A	N/A

The Advisor is permitted to seek reimbursement from each Fund, subject to certain limitations, of fees waived or payments made by the Advisor to the Fund for a period ending three years from the date of the waiver or payment.

DISTRIBUTION PLAN

Distribution (Rule 12b-1) Fees for Class A and Investor Class Shares

The Trust has adopted a plan on behalf of each Fund pursuant to Rule 12b-1 of the 1940 Act (the "12b-1 Plan") which allows each Fund to pay distribution fees for the sale and distribution of its Class A shares and Investor Class shares, as applicable, and/or shareholder liaison service fees in connection with the provision of personal services to shareholders of Class A shares and Investor Class shares and the maintenance of their shareholder accounts. The 12b-1 Plan provides for the payment of such fees at the annual rate of up to 0.25% of average daily net assets attributable to Class A shares and Investor Class shares. Since these fees are paid out of each Fund's assets attributable to the Fund's Class A shares and Investor Class shares, these fees will increase the cost of your investment and, over time, may cost you more than paying other types of sales charges. The net income attributable to Class A shares and Investor Class shares, will be reduced by the amount of distribution and shareholder liaison service fees and other expenses of the Fund associated with that class of shares.

Distribution and Service (Rule 12b-1) Fees (For Class C Shares)

The Trust, on behalf of each Fund, has adopted a Rule 12b-1 plan (the "12b-1 Plan") with respect to the Fund's Class C shares, as applicable. Under the 12b-1 Plan, a Fund pays to the Distributor distribution fees in connection with the sale and distribution of the Fund's Class C shares and/or shareholder liaison service fees in connection with the provision of personal services to shareholders of Class C shares and the maintenance of their shareholder accounts.

For Class C shares, the maximum annual fees payable to the Distributor for distribution services and shareholder liaison services are 0.75% and 0.25%, respectively, of the average daily net assets attributable to such shares. The Distributor may pay any or all amounts received under the 12b-1 Plan to other persons for any distribution or shareholder liaison services provided by such persons to the applicable Fund. Payments under the 12b-1 Plan are not tied exclusively to distribution expenses actually incurred by the Distributor or others and the payments may exceed or be less than the amount of expenses actually incurred.

To promote the sale of a Fund's Class C shares and to pay for certain shareholder liaison services, the Distributor may pay broker-dealers up to 1.00% of the amount invested by their clients in the Class C shares of the Fund at the time the shares are purchased (which includes prepayment of the first year's 0.25% shareholder liaison service fee). These up-front payments to broker-dealers are financed solely by the Advisor. However, the Distributor receives and can pay as reimbursement to the Advisor all of the 12b-1 fees with respect to such shares. During the first 12 months, the Advisor may retain the full 1.00% 12b-1 fee to recoup the up-front payment advanced at the time of purchase. After the Distributor has reimbursed the Advisor for the amounts that the Advisor has financed, the broker-dealers will receive the ongoing 12b-1 fees associated with their clients' investments.

Because a Fund pays distribution fees on an ongoing basis, your investment cost over time will increase and may be higher than paying other types of sales charges.

Distribution and Service (Rule 12b-1) Fees (For Class D Shares)

The Trust, on behalf of the Fund, has adopted a Rule 12b-1 plan (the "12b-1 Plan") with respect to the Fund's Class D shares. Under the 12b-1 Plan, the Fund pays to the Distributor distribution fees in connection with the sale and distribution of the Fund's Class D shares and/or shareholder liaison service fees in connection with the provision of personal services to shareholders of Class D shares and the maintenance of their shareholder accounts.

For Class D shares, the maximum annual fees payable to the Distributor for distribution services and shareholder liaison services are 0.75% and 0.25%, respectively, of the average daily net assets attributable to such shares. The Distributor may pay any or all amounts received under the 12b-1 Plan to other persons for any distribution or shareholder liaison services provided by such persons to the applicable Fund. Payments under the 12b-1 Plan are not tied exclusively to distribution expenses actually incurred by the Distributor or others and the payments may exceed or be less than the amount of expenses actually incurred.

Class I shares are not subject to any distribution fees under the 12b-1 Plan.

To assist investors in comparing classes of shares, the table under the Prospectus heading "Fees and Expenses of the Fund" provides a summary of expenses and an example of the expenses of the Fund applicable to each class of shares offered in this Prospectus.

Additional Payments to Broker-Dealers and Other Financial Intermediaries

The Advisor pays service fees to intermediaries such as banks, broker-dealers, financial advisors or other financial institutions, some of which may be affiliates, for sub-administration, sub-transfer agency and other shareholder services associated with shareholders whose shares are held of record in omnibus accounts, other group accounts or accounts traded through registered securities clearing agents.

The Advisor, out of its own resources, and without additional cost to the Fund or its shareholders, may provide additional cash payments or non-cash compensation to broker-dealers or intermediaries that sell shares of the Fund. These additional cash payments are generally made to intermediaries that provide shareholder servicing, marketing support and/or access to sales meetings, sales representatives and management representatives of the intermediary. The Advisor may pay cash compensation for inclusion of the Fund on a sales list, including a preferred or select sales list, or in other sales programs, or may pay an expense reimbursement in cases where the intermediary provides shareholder services to the Fund's shareholders. The Advisor may also pay cash compensation in the form of finder's fees that vary depending on the dollar amount of the shares sold.

YOUR ACCOUNT WITH THE FUNDS

Share Price

The offering price of each class of the Funds' shares is the net asset value per share ("NAV") of that class (plus any sales charges, as applicable). The difference among the classes' NAV(s) reflects the daily expense accruals of the distribution fees applicable to Class A Shares, Investor Class Shares, Class C Shares, and Class D Shares. Each Fund's NAVs are calculated as of 4:00 p.m. Eastern Time, the normal close of regular trading on the NYSE, on each day the NYSE is open for trading. If for example, the NYSE closes at 1:00 p.m. Eastern Time, each Fund's NAV(s) would still be determined as of 4:00 p.m. Eastern Time. In this example, portfolio securities traded on the NYSE would be valued at their closing prices unless the Advisor determines that a "fair value" adjustment is appropriate due to subsequent events. The NAV(s) for each class is determined by dividing the value of a Fund's portfolio securities, cash and other assets (including accrued interest) allocable to such class, less all liabilities (including accrued expenses) allocable to such class, by the total number of outstanding shares of such class. Each Fund's NAV(s) may be calculated earlier if permitted by the SEC. The NYSE is closed on weekends and most U.S. national holidays. However, foreign securities listed primarily on non-U.S. markets may trade on weekends or other days on which the Funds do not value their shares, which may significantly affect the Funds' NAV(s) on days when you are not able to buy or sell Fund shares.

The Funds' securities generally are valued at market price. Securities are valued at fair value when market quotations are not readily available. The Board has designated the Advisor as each Fund's valuation designee (the "Valuation Designee") to make all fair value determinations with respect to the Fund's portfolio investments, subject to the Board's oversight. As the Valuation Designee, the Advisor has adopted and implemented policies and procedures to be followed when a Fund must utilize fair value pricing, including when reliable market quotations are not readily available, when the Fund's pricing service does not provide a valuation (or provides a valuation that, in the judgment of the Advisor, does not represent the security's fair value), or when, in the judgment of the Advisor, events have rendered the market value unreliable (see, for example, the discussion of fair value pricing of foreign securities in the paragraph below). Valuing securities at fair value involves reliance on the judgment of the Advisor, and may result in a different price being used in the calculation of the Funds' NAV(s) from quoted or published prices for the same securities. Fair value determinations are made by the Advisor, in good faith, in accordance with procedures approved by the Board. There can be no assurance that a Fund will obtain the fair value assigned to a security if it sells the security.

In certain circumstances, the Advisor employ fair value pricing to ensure greater accuracy in determining each Fund's daily NAV(s) and to prevent dilution by frequent traders or market timers who seek to exploit temporary market anomalies. Fair value pricing may be applied to foreign securities held by a Fund upon the occurrence of an event after the close of trading on non-U.S. markets but before the close of trading on the NYSE when the Fund's NAV are determined. If the event may result in a material adjustment to the price of a Fund's foreign securities once non-U.S. markets open on the following business day (such as, for example, a significant surge or decline in the U.S. market), the Advisor may value such foreign securities at fair value, taking into account the effect of such event, in order to calculate the Fund's NAV(s).

Other types of portfolio securities that the Advisor may fair value include, but are not limited to: (1) investments that are illiquid or traded infrequently, including "restricted" securities and private placements for which there is no public market; (2) investments for which, in the judgment of the Advisor, the market price is stale; (3) securities of an issuer that has entered into a restructuring; (4) securities for which trading has been halted or suspended; and (5) fixed income securities for which there is no current market value quotation.

Pricing services generally value debt securities assuming orderly transactions of an institutional round lot size, but such securities may be held or transactions may be conducted in such securities in smaller, odd lot sizes. Odd lots often trade at lower prices than institutional round lots.

Purchase of Shares

This Prospectus offers funds that have the following classes of shares.

- Class A shares generally incur sales loads at the time of purchase and are subject to annual distribution and shareholder service fees.
- Class C shares generally incur contingent deferred sales loads ("CDSC") on any shares sold within 12 months of purchase and are subject to annual distribution and shareholder service fees. Shareholders of a Predecessor Fund who held Class C shares prior to the reorganization of the Predecessor Fund into the corresponding Fund will not be subject to any CDSC.
- Class D shares are not subject to any sales loads but are subject to annual 12b-1 distribution fees. Class D shares do not have a CDSC.
- Investor Class shares are not subject to sales loads but are subject to annual distribution and shareholder services fees.
- Class I shares are not subject to any sales loads or distribution fees.

By offering multiple classes of shares, each Fund permits each investor to choose the class of shares that is most beneficial given the type of investor, the amount to be invested and the length of time the investor expects to hold the shares.

Before you invest, you should compare the features of each share class, so that you can choose the class that is right for you. When selecting a share class, you should consider the following:

- which shares classes are available to you;
- how long you expect to own your shares;
- how much you intend to invest;
- total costs and expenses associated with a particular share class; and
- whether you qualify for any reduction or waiver of sales charges.

Each class of shares generally has the same rights, except for the distribution fees, and related expenses associated with each class of shares, and the exclusive voting rights by each class with respect to any distribution plan or service plan for such class of shares.

To purchase shares of a Fund, you must invest at least the minimum amount indicated in the following table.

	To Open	To Add to
Minimum Investments	Your Account	Your Account
Class A, Class C, Class D and Investor Class Shares		
Direct Regular Accounts	\$2,500	\$500
Direct Retirement Accounts	\$2,500	\$500
Automatic Investment Plan	\$2,500	\$100
Gift Account For Minors	\$2,500	\$500
Class I Shares		
All Accounts	\$5,000	None

Shares of a Fund may be purchased by check, by wire transfer of funds via a bank or through an approved financial intermediary (*i.e.*, a financial supermarket, investment advisor, financial planner or consultant, broker, dealer or other investment professional and their designees) authorized by the Fund to receive purchase orders. Financial intermediaries may provide varying arrangements for their clients to purchase and redeem shares, which may include different sales charges as described in this Prospectus, additional fees and different investment minimums. In addition, from time to time, a financial intermediary may modify or waive the initial and subsequent investment minimums. Your financial intermediary may receive different compensation for selling Class A and Class C shares due to different sales charges among the share classes. Please see "Class A Shares — Sales Charge Schedule", "Class C Shares — Class C Shares Purchase Programs" and "Appendix A — Waivers and Discounts Available from Intermediaries." The share classes your financial intermediary sells may depend on, among other things, the type of investor account and the policies, procedures and practices adopted by your financial intermediary. You should review these arrangements with your financial intermediary.

You may make an initial investment in an amount greater than the minimum amounts shown in the preceding table and a Fund may, from time to time, reduce or waive the minimum initial investment amounts. The minimum initial investment amount is automatically waived for Fund shares purchased by Trustees of the Trust and current or retired directors and employees of the Advisor and its affiliates.

To the extent allowed by applicable law, each Fund reserves the right to discontinue offering shares at any time or to cease operating entirely.

<u>Class A Shares — Sales Charge Schedule</u>

Each Fund offering Class A shares is sold at the public offering price, which is the NAV plus an initial maximum sales charge which varies with the amounts you invest as shown in the following chart. This means that part of the funds you contribute to a Fund to purchase Fund shares will be used to pay the sales charge.

Your Investment	Front-End Sales Charge As a % Of Offering Price ¹	Front-End Sales Charge As a % Of Net Investment ²	Dealer Reallowance As a % Of Offering Price
Under \$24,999	5.75%	6.10%	5.00%
\$25,000 to \$49,999	5.00%	5.26%	4.25%
\$50,000 to \$99,999	4.75%	4.99%	4.00%
\$100,000 to \$249,999	3.75%	3.90%	3.25%
\$250,000 to \$499,999	2.50%	2.56%	2.00%
\$500,000 to \$999,999	2.00%	2.04%	1.75%
\$1,000,000 and above	0.00%	0.00%	None

1 The offering price includes the sales charge.

2 Represents the amount of sales charge retained by the selling broker-dealer.

Because of rounding in the calculation of front-end sales charges, the actual front-end sales charge paid by an investor may be higher or lower than the percentages noted above. No sales charge is imposed on Class A shares received from reinvestment of dividends or capital gain distributions.

Class A Shares Purchase Programs

Eligible purchasers of Class A shares also may be entitled to reduced or waived sales charges through certain purchase programs offered by the Funds as discussed below. Eligible purchasers of Class A shares also may be entitled to waived sales charges as discussed below under "*Net Asset Value Purchases*". The availability of certain sales charge waivers and discounts will depend on whether you purchase your shares directly from the Funds or through a financial intermediary. As described in Appendix A to this Prospectus, financial intermediaries may have different policies and procedures

regarding the availability of front-end sales load waivers. In all instances, it is the purchaser's responsibility to notify the Funds or the purchaser's financial intermediary at the time of purchase of any relationship or other facts qualifying the purchaser for sales charge waivers or discounts. For waivers and discounts not available through a particular intermediary, shareholders will have to purchase Fund shares directly from the Funds or through another intermediary to receive these waivers or discounts. Please see **"Appendix A — Waivers and Discounts Available from Intermediaries"** of the Prospectus for a description of waivers or discounts available through certain intermediaries.

Quantity Discounts. When purchasing Class A shares, if the dollar amount of your purchase reaches a specified level, known as a *breakpoint*, you are entitled to pay a discounted initial sales charge. For example, a purchase of up to \$24,999 of Class A shares of the Fund would pay an initial charge of 5.75%, while a purchase of \$25,000 would pay an initial charge of 5.00%. There are several breakpoints for the Fund, as shown in the **"Class A Shares — Sales Charge Schedule"** table above. The greater the investment, the greater the sales charge discount.

You may be able to lower your Class A sales charges if:

- you assure a Fund in writing that you intend to invest at least \$25,000 in Class A shares of the Fund over the next 13 months in exchange for a reduced sales charge ("Letter of Intent") (see below); or
- the amount of Class A shares you already own in a Fund plus the amount you intend to invest in Class A shares is at least \$25,000 ("Cumulative Discount").

By signing a Letter of Intent you can purchase shares of the Fund at a lower sales charge level. Your individual purchases will be made at the applicable sales charge based on the amount you intend to invest over a 13-month period as stated in the Letter of Intent. Any shares purchased within 90 days prior to the date you sign the Letter of Intent may be used as credit toward completion of the stated amount, but the reduced sales charge will only apply to new purchases made on or after the date of the Letter of Intent. Purchases resulting from the reinvestment of dividends and capital gains do not apply toward fulfillment of the Letter of Intent. Shares equal to 5.75% of the amount stated in the Letter of Intent will be held in escrow during the 13-month period. If, at the end of the period, the total net amount invested is less than the amount stated in the Letter of Intent, you will be required to pay the difference between the reduced sales charge and the sales charge applicable to the individual net amounts invested had the Letter of Intent not been in effect. This amount will be obtained from redemption of the escrowed shares. Any remaining escrowed shares after payment to a Fund of the difference in applicable sales charges will be released to you. If you establish a Letter of Intent with a Fund, you can aggregate your accounts as well as the accounts of your immediate family members. You will need to provide written instructions with respect to the other accounts whose purchases should be considered in fulfillment of the Letter of Intent.

The Letter of Intent and Cumulative Discount are intended to let you combine investments made at other times for purposes of calculating your present sales charge. Any time you can use any of these quantity discounts to "move" your investment into a lower sales charge level, it is generally beneficial for you to do so.

For purposes of determining whether you are eligible for a reduced Class A sales charge, you and your immediate family members (*i.e.*, your spouse or domestic partner and your children or stepchildren age 21 or younger) may aggregate your investments in a Fund. This includes, for example, investments held in a retirement account, an employee benefit plan, or through a financial advisor other than the one handling your current purchase. These combined investments will be valued at their current offering price to determine whether your current investment amount qualifies for a reduced sales charge.

You must notify a Fund or an approved financial intermediary at the time of purchase whenever a quantity discount is applicable to purchases and you may be required to provide the Fund, or an approved financial intermediary, with certain information or records to verify your eligibility for a quantity discount. Such information or records may include account statements or other records regarding the shares of the Fund held in all accounts (*e.g.*, retirement accounts) by you and other eligible persons, which may include accounts held at the Fund or at other approved financial intermediaries. Upon such notification, you will pay the sales charge at the lowest applicable sales charge level. You should retain any records necessary to substantiate the purchase price of the Fund's shares, as the Fund and approved financial intermediaries may not retain this information.

Information about sales charges can be found on the Funds' website www.axsinvestments.com, or obtained by calling the Fund at 1-833-AXS-ALTS (1-833-297-2587), or consulting with your financial representative.

Net Asset Value Purchases. Class A shares are available for purchase without a sales charge if you are:

- reinvesting dividends or distributions;
- making additional investments for your 401(k) or other retirement or direct accounts;
- participating in an investment advisory or agency commission program under which you pay a fee to an investment advisor or other firm for portfolio management or brokerage services;
- a financial intermediary purchasing on behalf of its clients that: (i) is compensated by clients on a fee-only basis, including but not limited to investment advisors, financial planners, and bank trust departments; or (ii) has entered into an agreement with the Funds to offer Class A shares through a no-load network or platform (please see Appendix A for a list of financial intermediaries that have these arrangements);
- a current Trustee of the Trust; or
- an employee (including the employee's spouse, domestic partner, children, grandchildren, parents, grandparents, siblings and any dependent of the employee, as defined in Section 152 of the Internal Revenue Code) of the Advisor or of a broker-dealer authorized to sell shares of the Funds.

Class C Shares

Class C shares are designed for retail investors and are available for purchase only through an approved broker-dealer or financial intermediary. Under the 12b-1 Plan, a distribution fee at an annual rate of 0.75% of average daily net assets and an administrative services fee at an annual rate of 0.25% of average daily net assets are deducted from the assets of the Fund's Class C shares.

Class C shares of a Fund are sold at NAV and are subject to a CDSC of 1.00% on any shares you sell within 12 months of purchasing them. Shareholders of a Predecessor Fund who held Class C shares prior to the reorganization of the Predecessor Fund into the corresponding Fund will not be subject to any CDSC.

The CDSC is assessed on an amount equal to the lesser of the then current market value of the shares or the historical cost of the shares (which is the amount actually paid for the shares at the time of purchase) being redeemed. Accordingly, no CDSC is imposed on increases in the NAV above the initial purchase price. You should retain any records necessary to substantiate the historical cost of your shares, as the Fund and authorized dealers may not retain this information. In addition, no CDSC is assessed on shares received from reinvestment of dividends or capital gain distributions. The Funds will not accept a purchase order for Class C shares in the amount of \$1 million or more.

In determining whether a CDSC applies to a redemption, each Fund assumes that the shares being redeemed first are any shares in your account that are not subject to a CDSC, followed by shares held the longest in your account.

Information on sales charges can also be found on the Funds' website at www.axsinvestments.com, or obtained by calling the Funds at 1-833-AXS-ALTS (1-833-297-2587), or consulting with your financial advisor.

Class C Shares Purchase Programs

The availability of certain sales charge waivers and discounts will depend on whether you purchase your shares directly from a Fund or through a financial intermediary. As described in Appendix A to this Prospectus, financial intermediaries may have different policies and procedures regarding the availability of CDSC waivers. In all instances, it is the purchaser's responsibility to notify the Fund or the purchaser's financial intermediary at the time of purchase of any relationship or other facts qualifying the purchaser for sales charge waivers or discounts. For waivers and discounts not available through a particular intermediary, shareholders will have to purchase Fund shares directly from the Fund or through another intermediary to receive these waivers or discounts.

As described below, eligible purchasers of Class C shares may be entitled to the elimination of CDSC. You may be required to provide the Fund, or its authorized dealer, with certain information or records to verify your eligibility.

A CDSC will not be applied in the following cases:

- upon the conversion of Class A shares into another class of shares of a Fund;
- upon distributions from an account of a redemption resulting from the death or disability (as defined in Section 72(t)(2)(A) of the Internal Revenue Code) of a registered owner or a registered joint owner occurring after the purchase of the shares being redeemed. In the case of accounts established under the Uniform Gifts to Minors Act or Uniform Transfers to Minors Act or trust accounts, the waiver applies upon the death of all beneficial owners;
- upon returns of excess contributions; or
- upon the following types of transactions, provided such withdrawals do not exceed 12% of the account annually:
- redemptions due to receiving required minimum distributions upon reaching age 701/2 (required minimum distributions that continue to be taken by the beneficiary(ies) after the account owner is deceased also qualify for the waiver); and
- redemptions through an automatic withdrawal plan (including any dividends and/or capital gain distributions taken in cash).
- Shareholders of a Predecessor Fund who held Class C shares prior to the reorganization of the Predecessor Fund into the corresponding Fund.

Your financial advisor or the transfer agent can answer questions and help determine if you are eligible.

Class D Shares

Class D shares of the Fund are sold at NAV. Class D shares are subject to a distribution fee at an annual rate of 0.75% of average daily net assets and an administrative services fee at an annual rate of 0.25% of average daily net assets under the 12b-1 Plan. Class D shares do not have a CDSC.

Class I Shares

To purchase Class I shares of a Fund offering Class I shares, you generally must invest at least the minimum set forth in the Minimum Investment table above. Class I shares are not subject to any initial sales charge. No CDSC is imposed on redemptions of Class I shares, and you do not pay any ongoing distribution/service fees. Please see "Appendix A — Waivers and Discounts Available From Intermediaries" for additional information.

Class I shares are available for purchase by clients of financial intermediaries who charge such clients an ongoing fee for advisory, investment, consulting or similar services. Such clients may include individuals, corporations, endowments and foundations.

In-Kind Purchases and Redemptions

Each Fund reserves the right to accept payment for shares in the form of securities that are permissible investments for the Fund. Each Fund also reserves the right to pay redemptions by an "in-kind" distribution of portfolio securities (instead of cash) from the Fund. In-kind purchases and redemptions are generally taxable events and may result in the recognition of gain or loss for federal income tax purposes. See the SAI for further information about the terms of these purchases and redemptions.

Additional Investments

Additional subscriptions in a Fund generally may be made by investing at least the minimum amount shown in the table above. Exceptions may be made at the Fund's discretion. You may purchase additional shares of a Fund by sending a check together with the investment stub from your most recent account statement to the Fund at the applicable address listed in the table below. Please ensure that you include your account number on the check. If you do not have the investment stub from your account statement, list your name, address and account number on a separate sheet of paper and include it with your check. You may also make additional investments in a Fund by wire transfer of funds or through an approved financial intermediary. The minimum additional investment amount is automatically waived for shares purchased by Trustees of the Trust and current or retired directors and employees of the Advisor and its affiliates. Please follow the procedures described in this Prospectus.

Dividend Reinvestment

You may reinvest dividends and capital gains distributions in shares of the Funds. Such shares are acquired at NAV (without a sales charge) on the applicable payable date of the dividend or capital gain distribution. Unless you instruct otherwise, dividends and distributions on Fund shares are automatically reinvested in shares of the same class of the Fund paying the dividend or distribution. This instruction may be made by writing to the transfer agent or by telephone by calling 1-833-AXS-ALTS (1-833-297-2587). You may, on the account application form or prior to any declaration, instruct that dividends and/or capital gain distributions be paid in cash or be reinvested in the Fund at the next determined NAV. If you elect to receive dividends and/or capital gain distributions in cash and the U.S. Postal Service cannot deliver the check, or if a check remains outstanding for six months or more, the Funds reserve the right to reinvest the distribution check in your account at the relevant Fund's current NAV and to reinvest all subsequent distributions.

Customer Identification Information

To help the government fight the funding of terrorism and money laundering activities, federal law requires all financial institutions to obtain, verify and record information that identifies each person who opens an account. When you open an account, you will be asked for your name, date of birth (for a natural person), your residential address or principal place of business, and mailing address, if different, as well as your Social Security Number or Taxpayer Identification Number. Additional information is required for corporations, partnerships and other entities, including the name, residential address, date of birth and Social Security Number of the underlying beneficial owners and control persons. Applications without such information will not be considered in good order. Each Fund reserves the right to deny any application if the application is not in good order.

This Prospectus should not be considered a solicitation to purchase or as an offer to sell shares of the Funds in any jurisdiction where it would be unlawful to do so under the laws of that jurisdiction. Please note that the value of your account may be transferred to the appropriate state if no activity occurs in the account within the time period specified by state law.

Automatic Investment Plan

If you intend to use the Automatic Investment Plan ("AIP"), you may open your account with the initial minimum investment amount. Once an account has been opened, you may make additional investments in the Funds at regular intervals through the AIP. If elected on your account application, funds can be automatically transferred from your checking or savings account on the 5th, 10th, 15th, 20th or 25th of each month. In order to participate in the AIP, each additional subscription must be at least \$100, and your financial institution must be a member of the Automated Clearing House ("ACH") network. The first AIP purchase will be made 15 days after the transfer agent receives your request in good order. The transfer agent will charge a \$25 fee for any ACH payment that is rejected by your bank. Your AIP will be terminated if two successive mailings we send to you are returned by the U.S. Postal Service as undeliverable. You may terminate your participation in the AIP at any time by notifying the transfer agent at 1-833-AXS-ALTS (1-833-297-2587) at least five days prior to the date of the next AIP transfer. A Fund may modify or terminate the AIP at any time without notice.

Timing and Nature of Requests

The purchase price you will pay for a Fund's shares will be the next NAV (plus any sales charge, as applicable) calculated after the transfer agent or your authorized financial intermediary receives your request in good order. "Good order" means that your purchase request includes: (1) the name of the Fund, (2) the dollar amount of shares to be purchased, (3) your purchase application or investment stub, and (4) a check payable to *AXS Funds*. All requests to purchase Fund shares received in good order before 4:00 p.m. (Eastern Time) on any business day will be processed on that same day. Requests received at or after 4:00 p.m. (Eastern Time) will be transacted at the next business day's NAV. All purchases must be made in U.S. dollars and drawn on U.S. financial institutions.

Methods of Buying Through a The Funds are offered through certain approved financial intermediaries (and their designees). The Funds are also offered directly. A purchase order placed with a financial intermediary broker-dealer or or its authorized designee is treated as if such order were placed directly with the Funds, other financial and will be deemed to have been received by the Funds when the financial intermediary intermediary or its authorized designee receives the order and executed at the next NAV (plus any sales charge, as applicable) calculated by the Funds. Your financial intermediary will hold your shares in a pooled account in its (or its designee's) name. A Fund may pay your financial intermediary (or its designee) to maintain your individual ownership information, maintain required records, and provide other shareholder services. A financial intermediary which offers shares may charge its individual clients transaction fees which may be in addition to those described in this Prospectus. If you invest through your financial intermediary, its policies and fees may be different than those described in this Prospectus. For example, the financial intermediary may charge transaction fees or set different minimum investments. Your financial intermediary is responsible for processing your order correctly and promptly, keeping you advised of the status of your account, confirming your transactions and ensuring that you receive copies of the Funds' Prospectus. Please contact your financial intermediary to determine whether it is an approved financial intermediary of the Funds or for additional information. The Fund has authorized one or more brokers to receive on its behalf purchase orders. By Mail The Funds will not accept payment in cash, including cashier's checks. Also, to prevent check fraud, the Funds will not accept third party checks, Treasury checks, credit card checks, traveler's checks, money orders or starter checks for the purchase of shares. All checks must be made in U.S. dollars and drawn on U.S. financial institutions.

To buy shares directly from the Funds by mail, complete an account application and send it together with your check for the amount you wish to invest to the Funds at the address indicated below. To make additional investments once you have opened your account, write your account number on the check and send it to the Funds together with the most recent confirmation statement received from the transfer agent. If your check is returned for insufficient funds, your purchase will be canceled and a \$25 fee will be assessed against your account by the transfer agent.

Regular Mail *AXS Funds* P.O. Box 2175 Milwaukee, Wisconsin 53201 **Overnight Delivery** *AXS Funds* 235 West Galena Street Milwaukee, Wisconsin 53212

The Funds do not consider the U.S. Postal Service or other independent delivery services to be its agents.

Methods of Buying		
By telephone	To make additional investments by telephone, you must authorize telephone purchases on your account application. If you have given authorization for telephone transactions and your account has been open for at least 15 days, call the transfer agent toll-free at 1-833-AXS-ALTS (1-833-297-2587) and you will be allowed to move money in amounts of at least \$500 but not greater than \$50,000 from your bank account to the Funds' account upon request. Only bank accounts held at U.S. institutions that are ACH members may be used for telephone transactions. If your order is placed before 4:00 p.m. (Eastern Time) on a business day shares will be purchased in your account at the NAV (plus any sales charge, as applicable) calculated on that day. Orders received at or after 4:00 p.m. (Eastern Time) will be transacted at the next business day's NAV. For security reasons, requests by telephone will be recorded.	
By wire	To open an account by wire, a completed account application form must be received by the Funds before your wire can be accepted. You may mail or send by overnight delivery your account application form to the transfer agent. Upon receipt of your completed account application form, an account will be established for you. The account number assigned to you will be required as part of the wiring instruction that should be provided to your bank to send the wire. Your bank must include the name of the relevant Fund, the account number, and your name so that monies can be correctly applied. Your bank should transmit monies by wire to:	
	UMB Bank, n.a. ABA Number 101000695 For credit to "AXS Funds" A/C #987 2325 184	
	For further credit to: Your account number Fund Name Name(s) of investor(s) Social Security Number or Taxpayer Identification Number	
	Before sending your wire, please contact the transfer agent at 1-833-AXS-ALTS (1-833-297-2587) to notify it of your intention to wire funds. This will ensure prompt and accurate credit upon receipt of your wire. Your bank may charge a fee for its wiring service.	
	Wired funds must be received prior to 4:00 p.m. (Eastern Time) on a business day to be eligible for same day pricing. The Funds and UMB Bank, n.a. are not responsible for the consequences of delays resulting from the banking or Federal Reserve wire system, or from incomplete wiring instructions.	

Selling (Redeeming) Fund Shares			
Through a broker-dealer or other financial intermediary	If you purchased your shares through an approved financial intermediary, your redemption order must be placed through the same financial intermediary. Such financial intermediaries are authorized to designate other financial intermediaries to receive purchase and redemption orders on the Fund's behalf. The Fund will be deemed to have received a redemption order when a financial intermediary (or its authorized designee) receives the order. The financial intermediary (or its authorized designee) must receive your redemption order prior to 4:00 p.m. (Eastern Time) on a business day for the redemption to be processed at the current day's NAV. Orders received at or after 4:00 p.m. (Eastern Time) on a business day or on a day when the Fund does not value its shares will be transacted at the next business day's NAV. Please keep in mind that your financial intermediary (or its authorized designee) may charge additional fees for its services. In the event your approved financial intermediary is no longer available or in operation, you may place your redemption order directly with the Fund as described below. The Fund has authorized one or more brokers to receive on its behalf redemption orders.		
By Mail	You may redeem shares purchased directly from the Funds by mail. Send your written redemption request to AXS Funds at the address indicated below. Your request must be in good order and contain the relevant Funds' name, the name(s) on the account, your account number and the dollar amount or the number of shares to be redeemed. The redemption request must be signed by all shareholders listed on the account. Additional documents are required for certain types of shareholders, such as corporations, partnerships, executors, trustees, administrators, or guardians (i.e., corporate resolutions dated within 60 days, or trust documents indicating proper authorization).		
	Regular Mail <i>AXS Funds</i> P.O. Box 2175 Milwaukee, Wisconsin 53201	Overnight Delivery <i>AXS Funds</i> 235 West Galena Street Milwaukee, Wisconsin 53212	
	A Medallion signature guarantee mus	t be included if any of the following situations apply:	
	• You wish to redeem more than \$50,000 worth of shares;		
	• When redemption proceeds are sent to any person, address or bank account not on record;		
	• If a change of address was received by the transfer agent within the last 15 days;		
	• If ownership is changed on your account; or		
	• When establishing or modifying certain services on your account.		
By telephone	To redeem shares by telephone, call the Funds at 1-833-AXS-ALTS (1-833-297-2587) and specify the amount of money you wish to redeem. You may have a check sent to the address of record, or, if previously established on your account, you may have proceeds sent by wire or electronic fund transfer through the ACH network directly to your bank account. Wire transfers are subject to a \$20 fee paid by the shareholder and your bank may charge a fee to receive wired fund. Checks sent via overnight delivery are subject to a \$25 charge. You do not incur any charge when proceeds are sent via the ACH network; however, credit may not be available for two to three business days.		

Selling (Redeeming) Fund Shares

If you are authorized to perform telephone transactions (either through your account application form or by subsequent arrangement in writing with the Funds), you may redeem shares worth up to \$50,000, by instructing the Funds by phone at 1-833-AXS-ALTS (1-833-297-2587). Unless noted on the initial account application, a Medallion signature guarantee is required of all shareholders in order to qualify for or to change telephone redemption privileges.

Note: The Funds and all of their service providers will not be liable for any loss or expense in acting upon instructions that are reasonably believed to be genuine. To confirm that all telephone instructions are genuine, the caller must verify the following:

- The Fund account number;
- The name in which his or her account is registered;
- The Social Security Number or Taxpayer Identification Number under which the account is registered; and
- The address of the account holder, as stated in the account application form.

Medallion Signature Guarantee

In addition to the situations described above, each Fund reserves the right to require a Medallion signature guarantee in other instances based on the circumstances relative to the particular situation.

Shareholders redeeming more than \$50,000 worth of shares by mail should submit written instructions with a Medallion signature guarantee from an eligible institution acceptable to the transfer agent, such as a domestic bank or trust company, broker, dealer, clearing agency or savings association, or from any participant in a Medallion program recognized by the Securities Transfer Association. The three currently recognized Medallion programs are Securities Transfer Agents Medallion Program and New York Stock Exchange, Inc. Medallion Signature Program. Signature guarantees that are not part of these programs will not be accepted. Participants in Medallion programs are subject to dollar limitations which must be considered when requesting their guarantee. The transfer agent may reject any signature guarantee if it believes the transaction would otherwise be improper. *A notary public cannot provide a signature guarantee*.

Systematic Withdrawal Plan

You may request that a predetermined dollar amount be sent to you on a monthly or quarterly basis. Your account must maintain a value of at least \$1,000 for you to be eligible to participate in the Systematic Withdrawal Plan ("SWP"). The minimum withdrawal amount is \$100. If you elect to receive redemptions through the SWP, the Fund will send a check to your address of record, or will send the payment via electronic funds transfer through the ACH network, directly to your bank account on record. You may request an application for the SWP by calling the transfer agent toll-free at 1-833-AXS-ALTS (1-833-297-2587). The Fund may modify or terminate the SWP at any time. You may terminate your participation in the SWP by calling the transfer agent at least five business days before the next withdrawal.

Payment of Redemption Proceeds

You may redeem shares of a Fund at a price equal to the NAV next determined after the transfer agent and/or authorized designee receives your redemption request in good order. Generally, your redemption request cannot be processed on days the NYSE is closed. Redemption proceeds for requests received in good order by the transfer agent and/or authorized designee before the close of the regular trading session of the NYSE (generally, 4:00 p.m. Eastern Time) will usually be sent to the address of record or the bank you indicate or wired using the wire instructions on record, on the following business day. Payment of redemption proceeds may take longer than typically expected, but will be sent within seven calendar days after the Fund receives your redemption request, except as specified below.

If you purchase shares using a check and request a redemption before the check has cleared, a Fund may postpone payment of your redemption proceeds up to 15 calendar days while the Fund waits for the check to clear. Furthermore, a Fund may suspend the right to redeem shares or postpone the date of payment upon redemption for more than seven calendar days: (1) for any period during which the NYSE is closed (other than customary weekend or holiday closings) or trading on the NYSE is restricted; (2) for any period during which an emergency exists affecting the sale of the Funds' securities or making such sale or the fair determination of the value of the Funds' net assets not reasonably practicable; or (3) for such other periods as the SEC may permit for the protection of the Funds' shareholders.

Other Redemption Information

IRA and retirement plan redemptions from accounts which UMB Bank, n.a. is the custodian must be completed on an IRA Distribution Form or other acceptable form approved by UMB Bank, n.a. Shareholders who hold shares of a Fund through an IRA or other retirement plan, must indicate on their redemption requests whether to withhold federal income tax. Such redemption requests will generally be subject to a 10% federal income tax withholding unless a shareholder elects not to have taxes withheld. An IRA owner with a foreign residential address may not elect to forgo the 10% withholding. In addition, if you are a resident of certain states, state income tax also applies to non-Roth IRA distributions when federal withholding applies. Please consult with your tax professional.

A Fund generally pays sale (redemption) proceeds in cash. A Fund typically expects to satisfy redemption requests by selling portfolio assets or by using holdings of cash or cash equivalents. On a less regular basis, a Fund may utilize a temporary overdraft facility offered through its custodian, UMB Bank, n.a., in order to assist the Fund in meeting redemption requests. The Funds use these methods during both normal and stressed market conditions. During conditions that make the payment of cash unwise and/or in order to protect the interests of a Fund's remaining shareholders, a Fund may pay all or part of a shareholder's redemption proceeds in portfolio securities with a market value equal to the redemption price (redemption-in-kind) in lieu of cash. A Fund may redeem shares in kind during both normal and stressed market conditions. Generally, in kind redemptions will be effected through a pro rata distribution of a Fund's portfolio securities. If a Fund redeems your shares in kind, you will bear any market risks associated with investment in these securities, and you will be responsible for the costs (including brokerage charges) of converting the securities to cash.

A Fund may redeem all of the shares held in your account if your balance falls below the Fund's minimum initial investment amount due to your redemption activity. In these circumstances, the relevant Fund will notify you in writing and request that you increase your balance above the minimum initial investment amount within 30 days of the date of the notice. If, within 30 days of a Fund's written request, you have not increased your account balance, your shares will be automatically redeemed at the current NAV. A Fund will not require that your shares be redeemed if the value of your account drops below the investment minimum due to fluctuations of the Fund's NAV.

Cost Basis Information

Federal tax law requires that regulated investment companies, such as the Funds, report their shareholders' cost basis, gain/loss, and holding period to the Internal Revenue Service on the Funds' shareholders' Consolidated Form 1099s when "covered" shares of the regulated investment companies are sold. Covered shares are any shares acquired (including pursuant to a dividend reinvestment plan) on or after January 1, 2012.

Each Fund has chosen average cost as its standing (default) tax lot identification method for all shareholders, which means this is the method the Fund will use to determine which specific shares are deemed to be sold when there are multiple purchases on different dates at differing net asset values, and the entire position is not sold at one time. The Funds' standing tax lot identification method is the method it will use to report the sale of covered shares on your Consolidated Form 1099 if you do not select a specific tax lot identification method. Redemptions are taxable and you may realize a gain or a loss upon the sale of your shares. Certain shareholders may be subject to backup withholding.

Subject to certain limitations, you may choose a method other than the Funds' standing method at the time of your purchase or upon the sale of covered shares. Please refer to the appropriate Treasury regulations or consult your tax advisor with regard to your personal circumstances.

Tools to Combat Frequent Transactions

The Trust's Board of Trustees has adopted policies and procedures with respect to frequent purchases and redemptions of Fund shares by Fund shareholders. The Trust discourages excessive, short-term trading and other abusive trading practices that may disrupt portfolio management strategies and harm the Fund's performance. The Trust takes steps to reduce the frequency and effect of these activities on a Fund. These steps may include monitoring trading activity and using fair value pricing. In addition, the Trust may take action, which may include using its best efforts to restrict a shareholder from making additional purchases in a Fund, if that shareholder has engaged in four or more "round trips" in the Fund during a 12-month period. Although these efforts (which are described in more detail below) are designed to discourage abusive trading practices, these tools cannot eliminate the possibility that such activity may occur. Further, while the Trust makes efforts to identify and restrict frequent trading, the Trust receives purchase and sale orders through financial intermediaries and cannot always know or detect frequent trading that may be facilitated by the use of intermediaries or the use of group or omnibus accounts by those intermediaries. The Trust seeks to exercise its judgment in implementing these tools to the best of its ability in a manner that the Trust believes is consistent with the interests of Fund shareholders.

Redemption Fee	With the exception of AXS Income Opportunities Fund, you will be charged a redemption fee of 1.00% of the value of the Fund shares being redeemed if you redeem your shares of the Fund within 30 days of purchase. The FIFO method is used to determine the holding period; this means that if you bought shares on different days, the shares purchased first will be redeemed first for the purpose of determining whether the redemption fee applies. The redemption fee is deducted from the sale proceeds and is retained by the Fund for the benefit of its remaining shareholders. The fee will not apply to redemptions (i) due to a shareholder's death or disability, (ii) from certain omnibus accounts with systematic or contractual limitations, (iii) of shares acquired through reinvestments of dividends or capital gains distributions, (iv) through certain employer-sponsored retirement plans or employee benefit plans or, with respect to any such plan, to comply with minimum distribution requirements, (v) effected pursuant to asset allocation programs, wrap fee programs, and other investment programs offered by financial institutions where investment decisions are made on a discretionary basis by investment professionals, (vi) effected pursuant to an automatic non-discretionary rebalancing program, (vii) effected pursuant to the SWP, or (viii) by the Fund with respect to accounts falling below the minimum initial investment amount. The Trust reserves the right to waive this fee in other circumstances if the Advisor determines that doing so is in the best interests of the Fund.
Monitoring trading practices	The Trust may monitor trades in Fund shares in an effort to detect short-term trading activities. If, as a result of this monitoring, the Trust believes that a shareholder of the Fund has engaged in excessive short-term trading, it may, in its discretion, ask the shareholder to stop such activities or refuse to process purchases in the shareholder's accounts. In making such judgments, the Trust seeks to act in a manner that it believes is consistent with the best interest of Fund shareholders. Due to the complexity and subjectivity involved in identifying abusive trading activity, there can be no assurance that the Trust's efforts will identify all trades or trading practices that may be considered abusive.

General Transaction Policies

Some of the following policies are mentioned above. In general, each Fund reserves the right to:

- vary or waive any minimum investment requirement;
- refuse, change, discontinue, or temporarily suspend account services, including purchase or telephone redemption privileges (if redemption by telephone is not available, you may send your redemption order to the Fund via regular or overnight delivery), for any reason;
- reject any purchase request for any reason (generally the Fund does this if the purchase is disruptive to the efficient management of the Fund due to the timing of the investment or an investor's history of excessive trading);
- delay paying redemption proceeds for up to seven calendar days after receiving a request, if an earlier payment could adversely affect the Fund;
- reject any purchase or redemption request that does not contain all required documentation; and
- subject to applicable law and with prior notice, adopt other policies from time to time requiring mandatory redemption of shares in certain circumstances.

If you elect telephone privileges on the account application or in a letter to a Fund, you may be responsible for any fraudulent telephone orders as long as the Fund and/or its service providers have taken reasonable precautions to verify your identity. In addition, once you place a telephone transaction request, it cannot be canceled or modified.

During periods of significant economic or market change, telephone transactions may be difficult to complete. If you are unable to contact a Fund by telephone, you may also mail your request to the Fund at the address listed under "Methods of Buying."

Your broker or other financial intermediary may establish policies that differ from those of the Funds. For example, the organization may charge transaction fees, set higher minimum investments, or impose certain limitations on buying or selling shares in addition to those identified in this Prospectus. Contact your broker or other financial intermediary for details.

Please note that the value of your account may be transferred to the appropriate state if no activity occurs in the account within the time period specified by state law.

Exchange Privilege

You may exchange shares of each Fund for the same class of shares of other funds managed by the Advisor. The amount of the exchange must be equal to or greater than the required minimum initial investment of the other fund, as stated in that fund's prospectus. You may realize either a gain or loss on those shares and will be responsible for paying any applicable taxes. If you exchange shares through a broker, the broker may charge you a transaction fee. You may exchange shares by sending a written request to the Fund or by telephone. Be sure that your written request includes the dollar amount or number of shares to be exchanged, the name(s) on the account and the account number(s), and is signed by all shareholders on the account. In order to limit expenses, the Fund reserves the right to limit the total number of exchanges you can make in any year. There are no sales charges for exchanges of Class A, Class C, and Class D shares.

Conversion of Shares

A share conversion is a transaction in which shares of one class of the Fund are exchanged for shares of another class of the Fund. Share conversions can occur between each share class of a Fund. Generally, share conversions occur when a shareholder becomes eligible for another share class of the Fund or no longer meets the eligibility criteria of the share class owned by the shareholder (and another class exists for which the shareholder would be eligible). Please note that a share conversion is generally a non-taxable event, but you should consult with your personal tax advisor on your particular circumstances. Please also note, all share conversion requests must be approved by the Advisor.

A request for a share conversion will not be processed until it is received in "good order" (as defined above) by a Fund or your financial intermediary. To receive the NAV of the new class calculated that day, conversion requests must be received in good order by a Fund or your financial intermediary before 4:00 p.m., Eastern Time or the financial intermediary's earlier applicable deadline. Please note that, because the NAV of each class of a Fund will generally vary from the NAV of the other class due to differences in expenses, you will receive a number of shares of the new class that is different from the number of shares that you held of the old class, but the total value of your holdings will remain the same.

A Fund's frequent trading policies will not be applicable to share conversions. If you hold your shares through a financial intermediary, please contact the financial intermediary for more information on share conversions. Please note that certain financial intermediaries may not permit all types of share conversions. The Funds reserve the right to terminate, suspend or modify the share conversion privilege for any shareholder or group of shareholders.

Each Fund reserves the right to automatically convert shareholders from one class to another if they either no longer qualify as eligible for their existing class or if they become eligible for another class. Such mandatory conversions may be as a result of a change in value of an account due to market movements, exchanges or redemptions. A Fund will notify affected shareholders in writing prior to any mandatory conversion.

Availability of Information

Information regarding sales charges of the AXS Income Opportunities Fund and the applicability and availability of discounts from sales charges is available free of charge on the Fund's website at www.axsinvestments.com. The Prospectus and SAI are also available on the website.

Prospectus and Shareholder Report Mailings

In order to reduce the amount of mail you receive and to help reduce expenses, we generally send a single copy of any shareholder report and Prospectus to each household. If you do not want the mailing of these documents to be combined with those of other members of your household, please contact your authorized dealer or the transfer agent.

Additional Information

Each Fund enters into contractual arrangements with various parties, including among others the Advisor, who provide services to the Fund. Shareholders are not parties to, or intended (or "third party") beneficiaries of, those contractual arrangements.

The Prospectus and the SAI provide information concerning each Fund that you should consider in determining whether to purchase shares of the Fund. The Fund may make changes to this information from time to time. Neither this Prospectus nor the SAI is intended to give rise to any contract rights or other rights in any shareholder, other than any rights conferred by federal or state securities laws that may not be waived.

DIVIDENDS AND DISTRIBUTIONS

Each Fund will make distributions of net investment income annually (except that the AXS Income Opportunities Fund will make distributions quarterly; and the AXS Tactical Income Fund will make distributions monthly), and each Fund will distribute net capital gains, if any, at least annually, typically in December. A Fund may make additional payments of dividends or distributions if it deems it desirable at any other time during the year.

All dividends and distributions will be reinvested in Fund shares unless you choose one of the following options: (1) to receive net investment income dividends in cash, while reinvesting capital gain distributions in additional Fund shares; or (2) to receive all dividends and distributions in cash. If you wish to change your distribution option, please write to the transfer agent before the payment date of the distribution.

If you elect to receive distributions in cash and the U.S. Postal Service cannot deliver your check, or if your distribution check has not been cashed for six months, the Fund reserves the right to reinvest the distribution check in your account at the applicable Fund's then current NAV and to reinvest all subsequent distributions.

FEDERAL INCOME TAX CONSEQUENCES

The following discussion is very general and does not address investors subject to special rules, such as investors who hold Fund shares through an IRA, 401(k) plan or other tax-advantaged account. The SAI contains further information about taxes. Because each shareholder's circumstances are different and special tax rules may apply, you should consult your tax advisor about your investment in the Fund.

You will generally have to pay federal income taxes, as well as any state or local taxes, on distributions received from a Fund, whether paid in cash or reinvested in additional shares. If you sell Fund shares, it is generally considered a taxable event. If you exchange shares of a Fund for shares of another fund, the exchange will generally be treated as a sale of the Fund's shares and any gain on the transaction may be subject to federal income tax.

Distributions of net investment income, other than distributions the Fund reports as "qualified dividend income," are taxable for federal income tax purposes at ordinary income tax rates. Distributions of net short-term capital gains are also generally taxable at ordinary income tax rates. Distributions from a Fund's net capital gain (i.e., the excess of its net long-term capital gain over its net short-term capital loss) are taxable for federal income tax purposes as long-term capital gain, regardless of how long the shareholder has held Fund shares.

Dividends paid by the Fund (but none of those Fund's capital gain distributions) may qualify in part for the dividends-received deduction available to corporate shareholders, provided certain holding period and other requirements are satisfied. Distributions that the Fund reports as "qualified dividend income" may be eligible to be taxed to non-corporate shareholders at the reduced rates applicable to long-term capital gain if derived from the Fund's qualified dividend income and/or if certain other requirements are satisfied. "Qualified dividend income" generally is income derived from dividends paid by U.S. corporations or certain foreign corporations that are either incorporated in a U.S. possession or eligible for tax benefits under certain U.S. income tax treaties. In addition, dividends that the Fund receives in respect of stock of certain foreign corporations may be qualified dividend income if that stock is readily tradable on an established U.S. securities market.

Since the AXS FTSE Venture Capital Return Tracker Fund's income is derived primarily from sources that do not pay dividends, it is not expected that a substantial portion of the dividends paid by those Funds will qualify either for the dividends-received deduction for corporations or for any favorable U.S. federal income tax rate available to non-corporate shareholders on "qualified dividend income."

Distributions in excess of the AXS Income Opportunities Fund's current and accumulated earnings and profits will, as to each shareholder, be treated as a return of capital to the extent of the shareholder's basis in his or her shares of the Fund, and as a capital gain thereafter (assuming the shareholder holds his or her shares of the Fund as capital assets). Return-of-capital distributions received by a shareholder will reduce the shareholder's tax basis in its Fund shares, and will generally result in a larger capital gain (or smaller capital loss) when the shareholder redeems shares. A portion of the Fund's distributions each year may be treated as return-of-capital distributions.

You may want to avoid buying shares of a Fund just before it declares a distribution (on or before the record date), because such a distribution will be taxable to you even though it may effectively be a return of a portion of your investment.

Although distributions are generally taxable when received, dividends declared in October, November or December to shareholders of record as of a date in such month and paid during the following January are treated as if received on December 31 of the calendar year when the dividends were declared.

Information on the federal income tax status of dividends and distributions is provided annually.

Dividends and distributions from a Fund and net gain from redemptions of Fund shares will generally be taken into account in determining a shareholder's "net investment income" for purposes of the 3.8% Medicare contribution tax applicable to certain individuals, estates and trusts.

If you do not provide your Fund with your correct taxpayer identification number and any required certifications, you will be subject to backup withholding on your redemption proceeds, dividends and other distributions. The backup withholding rate is currently 24%.

Dividends and certain other payments made by a Fund to a non-U.S. shareholder are subject to withholding of federal income tax at the rate of 30% (or such lower rate as may be determined in accordance with any applicable treaty). Dividends that are reported by a Fund as "interest-related dividends" or "short-term capital gain dividends" are generally exempt from such withholding. In general, a Fund may report interest-related dividends to the extent of its net income derived from U.S.-source interest and a Fund may report short-term capital gain dividends to the extent its net short-term capital gain for the taxable year exceeds its net long-term capital loss. Backup withholding will not be applied to payments that have been subject to the 30% withholding tax described in this paragraph.

Under legislation commonly referred to as "FATCA," unless certain non-U.S. entities that hold shares comply with IRS requirements that will generally require them to report information regarding U.S. persons investing in, or holding accounts with, such entities, a 30% withholding tax may apply to dividends payable to such entities. A non-U.S. shareholder may be exempt from the withholding described in this paragraph under an applicable intergovernmental agreement between the United States and a foreign government, provided that the shareholder and the applicable foreign government comply with the terms of the agreement.

Some of a Fund's investment income may be subject to foreign income taxes that are withheld at the country of origin. Tax treaties between certain countries and the United States may reduce or eliminate such taxes, but there can be no assurance that a Fund will qualify for treaty benefits.

FINANCIAL HIGHLIGHTS

The following tables are intended to help you understand each Fund's financial performance, including each Predecessor Fund's financial performance. Certain information reflects financial results for a single Fund share or a single Predecessor Fund share, as applicable. The total return figures represent the rate that an investor in each Fund and each Predecessor Fund would have earned (or lost) on an investment in the Fund and Predecessor Fund class, as applicable (assuming reinvestment of all dividends and distributions). The financial information for the fiscal year ended September 30, 2024, for the Funds have been derived from the financial statements audited by Tait, Weller & Baker LLP, an independent registered public accounting firm, whose report, along with each Fund's financial statements (consolidated financial statements, as applicable), is included in each Fund's Annual Financials and Other Information, which are included as part of each Fund's Form N-CSR and are, which are available upon request (see back cover). The financial information for the AXS Income Opportunities Fund for the fiscal years ended August 31, 2021, and prior, for the AXS Dynamic Opportunity Fund and the AXS Tactical Income Fund for the fiscal years ended December 31, 2022, and prior; as well as for each of the AXS Chesapeake Strategy Fund, and AXS FTSE Venture Capital Return Tracker Fund for the fiscal year ended September 30, 2021, and prior, were audited by the applicable Predecessor Fund's independent registered public accounting firm.

Eastha Daniad

AXS Adaptive Plus Fund

Class I

Per share operating performance.

For a capital share outstanding throughout each period.

	Ye	For the ar Ended tember 30, 2024	S	For the Year Ended eptember 30, 2023	Se	or the Period ptember 15, 2022* through ptember 30, 2022
Net asset value, beginning of period	\$	9.92	\$	10.31	\$	10.00
Income from Investment Operations:						
Net investment income (loss) ¹		0.23		0.16		2
Net realized and unrealized gain (loss) on investments and purchased options				(0.70)		
contracts		1.87		(0.52)		0.31
Net increase from payment by affiliates (Note 3)		2 10		(0.2()		0.21
Total from investment operations		2.10		(0.36)		0.31
Less Distributions:						
From net investment income		(0.13)		(0.03)		
Total distributions		(0.13)		(0.03)		
Net asset value, end of period	\$	11.89	\$	9.92	\$	10.31
Total return ³		21.42%	þ	(3.51)%	Ó	$3.10\%^{4}$
Ratios and Supplemental Data: Net assets, end of period (in thousands)	\$	58,742	\$	31,383	\$	11,993
Ratio of expenses to average net assets:						
Before fees waived and expenses absorbed/recovered		2.02%		2.31%		19.43%5
After fees waived and expenses absorbed/recovered		1.99%)	1.99%		$1.99\%^{5}$
Ratio of net investment income (loss) to average net assets:		2.01%	_	1.29%		(17.50)% ⁵
Before fees waived and expenses absorbed/recovered After fees waived and expenses absorbed/recovered		2.01%		1.29%		$(17.30)\%^{5}$ $(0.06)\%^{5}$
Portfolio turnover rate		%		%		$(0.00)^{70}$ $-\%^4$

* Commencement of operations.

1 Based on average shares outstanding for the period.

2 Amount represents less than \$0.01 per share.

3 Total returns would have been higher/lower had expenses not been recovered/waived and absorbed by the Advisor. Returns shown do not reflect the deduction of taxes that a shareholder would pay on Fund distributions or the redemption of Fund shares.

4 Not annualized.

AXS Chesapeake Strategy Fund Class I*

Per share operating performance.

For a capital share outstanding throughout each period.

			For the	Year I	Ended Septe	mber	30,		
	2024		2023		2022		2021		2020
Net asset value, beginning of period	\$ 12.45	\$	12.95	\$	12.34	\$	9.50	\$	11.35
Income from Investment Operations:									
Net investment income (loss) ¹	0.09		0.16		(0.15)		(0.17)		2
Net realized and unrealized gain (loss)	 (1.25)		(0.47)		2.86		3.01		(1.45)
Total from investment operations	 (1.16)		(0.31)		2.71		2.84		(1.45)
Less Distributions:									
From net investment income	(0.20)		(0.19)		(2.10)		—		(0.40)
From net realized gain	 								
Total distributions	 (0.20)		(0.19)		(2.10)				(0.40)
Net increase from payment by affiliates	 								0.002,3
Net asset value, end of period	\$ 11.09	\$	12.45	\$	12.95	\$	12.34	\$	9.50
Total return ⁴	(9.32)%	ó	(2.35)%	6	26.58%		29.89%		(13.07)%
Ratios and Supplemental Data:									
Net assets, end of period (in thousands)	\$ 29,103	\$	41,683	\$	45,656	\$	14,723	\$	11,955
Ratio of expenses to average net assets:									
Before fees waived and expenses absorbed ⁵	2.28%		2.29%		2.35%		3.11%		2.10%
After fees waived and expenses absorbed ⁵	1.85%		1.85%		1.85%		1.85%		1.87%
Ratio of net investment income (loss) to average net assets:									
Before fees waived and expenses absorbed	0.37%		0.86%		(1.72)%	6	(2.71)%	6	(0.19)%
After fees waived and expenses absorbed	0.80%		1.30%		(1.22)%	6	(1.45)%	6	0.04%
Portfolio turnover rate	0%		0%		0%		0%		0%

* Financial information from November 8, 2019 and prior is for the Equinox Chesapeake Strategy Fund, which was reorganized into the AXS Chesapeake Strategy Fund as of the close of business on November 8, 2019. See Note 1 in the accompanying Notes to Consolidated Financial Statements.

1 Based on average shares outstanding for the period.

2 Amount represents less than \$0.005 per share.

3 The Advisor reimbursed the Fund \$457 for losses from a trade error. The payment had no impact to the total return.

4 Total returns would have been higher/lower had expenses not been recovered/waived and absorbed by the Advisor. Returns shown do not reflect the deduction of taxes that a shareholder would pay on Fund distributions or the redemption of Fund shares.

5 If reorganizational costs and interest expense had been excluded, the expense ratios would have been lower by 0%, 0%, 0%, 0% and 0.02% for years ended September 30, 2024, 2023, 2022, 2021 and 2020, respectively.

AXS Dynamic Opportunity Fund^ Class I*

Per share operating performance.

For a capital share outstanding throughout each period.

	Ye	For the ar Ended tember 30,		For the riod Ended otember 30,			r th	e Year Ende	d I	-	31,	
		2024		2023**	_	2022	_	2021	_	2020	_	2019
Net asset value, beginning of period	\$	17.07	\$	16.88	\$	20.62	\$	20.92	\$	17.82	\$	17.48
Income from Investment Operations:												
Net investment income (loss) ¹		0.01		0.11		(0.08)		(0.20)		(0.26)		(0.15)
Net realized and unrealized gain (loss)		4.20		0.08	_	(2.55)		0.39	_	4.27	_	0.55
Total from investment operations		4.21		0.19	_	(2.63)		0.19	_	4.01		0.40
Less Distributions:												
From net investment income		(0.23)		_		(1.11)		(0.49)		(0.89)		(0.06)
From return of capital		_		_		_		2		(0.02)		_
Total distributions		(0.23)			_	(1.11)		(0.49)		(0.91)		(0.06)
Redemption fee proceeds ¹		2		2		2		2		2		2
Net asset value, end of period	\$	21.05	\$	17.07	\$	16.88	\$	20.62	\$	20.92	\$	17.82
Total return ³		24.93%		1.13%) ⁴	(12.79)%	Ď	0.93%		22.47%		2.30%
Ratios and Supplemental Data:												
Net assets, end of period (in thousands)	\$	54,657	\$	52,402	\$	76,514	\$	101,977	\$	83,874	\$	70,270
Ratio of expenses to average net assets (including dividends on securities sold short and interest expense):												
Before fees waived and expenses absorbed ⁵		1.87%		1.85%	⁶	1.80%		1.69%		1.82%		1.70%
After fees waived and expenses absorbed ⁵		1.79%		1.85%	⁶	1.80%		1.69%		1.82%		1.70%
Ratio of net investment income (loss) to average net assets (including dividends on securities sold short and interest expense):												
Before fees waived and expenses absorbed		(0.01)%)	0.83%	⁶	(0.42)%	, D	(0.93)%)	(1.36)%)	(0.85)%
After fees waived and expenses absorbed		0.07%		0.83%	⁶	(0.42)%	, D	(0.93)%)	(1.36)%)	(0.85)%
Portfolio turnover rate		577%		649%	\mathbf{p}^4	742%		330%		437%		325%

^ With the Plan of Reorganization with respect to the AXS Dynamic Opportunity Fund (formerly, ACM Dynamic Opportunity Fund), Class I shareholders received Class I shares of the AXS Dynamic Opportunity Fund effective as of the close of business on May 12, 2023. See Note 1 in the accompanying Notes to Financial Statements.

* Financial information from January 1, 2019 through May 12, 2023 is for the ACM Dynamic Opportunity Fund, which was reorganized into the AXS Dynamic Opportunity Fund as of the close of business on May 12, 2023. See Note 1 in the accompanying Notes to Financial Statements.

** Fiscal year end changed to September 30, effective July 1, 2023.

1 Based on average shares outstanding during the period.

2 Amount represents less than \$0.01 per share.

3 Total returns would have been lower/higher had certain expenses not been waived or absorbed/recovered by the Advisor. Returns shown do not reflect the deduction of taxes that a shareholder would pay on Fund distributions or the redemption of Fund shares.

4 Not annualized.

5 If dividends on securities sold short and interest expense had been excluded, the expense ratios would have remained unchanged for the year ended September 30, 2024. For the period ended September 30, 2023, the expense ratios would have been lower by 0.07%. For the years ended December 31, 2022, 2021, 2020, and 2019, the ratios would have been lower by 0.08%, 0.06%, 0.10%, and 0.02%, respectively.

AXS Income Opportunities Fund Class D*

Per share operating performance.

For a capital share outstanding throughout each period.

	Yea	or the r Ended ember 30,	Per	For the iod Ended tember 30,			For t	he Year En	ded	August 3	l ,	
		2024		2023 ¹		2023		2022		2021		2020
Net asset value, beginning of period	\$	14.06	\$	14.79	\$	15.56	\$	18.66	\$	15.49	\$	21.52
Income from Investment Operations:												
Net investment income (loss) ²		0.64		0.12		0.37		0.27		0.15		0.49
Net realized and unrealized gain (loss)		2.94		(0.61)		(0.16)		(2.40)		4.00	_	(5.36)
Total from investment operations		3.58		(0.49)		0.21		(2.13)		4.15	_	(4.87)
Less Distributions:												
From net investment income		(0.73)		(0.12)		(0.58)		(0.32)		(0.47)		(0.83)
From return of capital		(0.24)		(0.12)		(0.40)		(0.65)		(0.51)	_	(0.33)
Total distributions		(0.97)		(0.24)		(0.98)		(0.97)		(0.98)	_	(1.16)
Net asset value, end of period	\$	16.67	\$	14.06	\$	14.79	\$	15.56	\$	18.66	\$	15.49
Total return ³		26.13%		(3.34)%4	í	2.12%	ó	(11.90)%	6	27.80%	Ď	(22.99)%
Ratios and Supplemental Data:												
Net assets, end of period (in thousands)	\$	6,302	\$	5,673	\$	5,936	\$	7,364	\$	10,420	\$	9,626
Ratio of expenses to average net assets (including dividends on securities sold short and interest expense):												
Before fees waived and expenses absorbed/recovered ⁵		3.81%		$3.70\%^{6}$		3.10%	ó	2.56%		2.40%	, D	2.70%
After fees waived and expenses absorbed/recovered ⁵		3.52%		3.20%6		2.98%	ó	2.51%		2.43%	, D	2.68%
Ratio of net investment income (loss) to average net assets (including dividends on securities sold short and interest expense):												
Before fees waived and expenses absorbed/recovered		3.90%		9.53% ⁶		2.51%	, 0	1.49%		0.90%	Ď	2.65%
After fees waived and expenses												
absorbed/recovered		4.19%		$10.03\%^{6}$		2.63%	ó	1.54%		0.88%	Ď	2.67%
Portfolio turnover rate		63%		5% ⁴		46%	ó	93%		149%	Ď	153%

* Financial information from August 31, 2020 through May 13, 2022 is for the Orinda Income Opportunities Fund, which was reorganized into the AXS Income Opportunities Fund as of the close of business on May 13, 2022. See Note 1 in the accompanying Notes to Financial Statements.

1 Fiscal year end changed to September 30, effective September 1, 2023.

2 Based on average shares outstanding for the period.

3 Total returns would have been higher/lower had expenses not been recovered/waived and absorbed by the Advisor. Returns shown include Rule 12b-1 fees of up to 1.00% and do not reflect the deduction of taxes that a shareholder would pay on Fund distributions or the redemption of Fund shares.

4 Not annualized.

5 If dividends on securities sold short and interest expense had been excluded, the expense ratios would have been lower by 1.12% for the year ended September 30, 2024. For the period ended September 30, 2023, the expense ratios would have been lower by 0.80%. For years ended August 31, 2023, 2022, 2021, and 2020, the expense ratios would have been lower by 0.58%, 0.17%, 0.09%, and 0.34%, respectively.

AXS Income Opportunities Fund Class I*

Per share operating performance.

For a capital share outstanding throughout each period.

	Yea Sept	For the Year Ended September 30, 2024		For the riod Ended otember 30,			for 1	or the Year Ended August 31				
				2023 ¹		2023		2022		2021		2020
Net asset value, beginning of period	\$	14.43	\$	15.19	\$	15.96	\$	19.08	\$	15.78	\$	21.83
Income from Investment Operations:												
Net investment income (loss) ²		0.81		0.13		0.53		0.45		0.32		0.67
Net realized and unrealized gain (loss)		3.03		(0.62)		(0.18)		(2.46)		4.10	_	(5.44)
Total from investment operations		3.84		(0.49)		0.35		(2.01)		4.42		(4.77)
Less Distributions:												
From net investment income		(0.85)		(0.14)		(0.67)		(0.46)		(0.61)		(0.95)
From return of capital		(0.28)		(0.13)		(0.45)		(0.65)		(0.51)	_	(0.33)
Total distributions		(1.13)		(0.27)		(1.12)		(1.11)		(1.12)		(1.28)
Net asset value, end of period	\$	17.14	\$	14.43	\$	15.19	\$	15.96	\$	19.08	\$	15.78
Total return ³		27.35%	0	(3.23)%	4	3.16%	Ď	(10.97)%	, D	29.12%)	(22.22)%
Ratios and Supplemental Data:												
Net assets, end of period (in thousands)	\$	49,761	\$	59,638	\$	62,787	\$	120,093	\$	181,351	\$1	50,062
Ratio of expenses to average net assets (including dividends on securities sold short and interest expense): Before fees waived and expenses												
absorbed/recovered ⁵		2.81%)	2.70%6		2.10%	, D	1.56%		1.40%	5	1.71%
After fees waived and expenses absorbed/recovered ⁵		2.52%)	2.20%6		1.98%	Ď	1.51%		1.43%	þ	1.69%
Ratio of net investment income (loss) to average net assets (including dividends on securities sold short and interest expense):												
Before fees waived and expenses absorbed/recovered		4.90%)	10.53%6		3.51%	, D	2.49%		1.88%)	3.65%
After fees waived and expenses												
absorbed/recovered		5.19%)	11.03%6		3.63%	, D	2.53%		1.85%)	3.67%
Portfolio turnover rate		63%)	5% ⁴		46%	Ď	93%		149%)	153%

* Financial information from August 31, 2020 through May 13, 2022 is for the Orinda Income Opportunities Fund, which was reorganized into the AXS Income Opportunities Fund as of the close of business on May 13, 2022. See Note 1 in the accompanying Notes to Financial Statements.

1 Fiscal year end changed to September 30, effective September 1, 2023.

2 Based on average shares outstanding for the period.

3 Total returns would have been higher/lower had expenses not been recovered/waived and absorbed by the Advisor. Returns shown do not reflect the deduction of taxes that a shareholder would pay on Fund distributions or the redemption of Fund shares.

4 Not annualized.

5 If dividends on securities sold short and interest expense had been excluded, the expense ratios would have been lower by 1.12% for the year ended September 30, 2024. For the period ended September 30, 2023, the expense ratios would have been lower by 0.80%. For years ended August 31, 2023, 2022, 2021, and 2020, the expense ratios would have been lower by 0.58%, 0.17%, 0.09%, and 0.35%, respectively.

AXS Market Neutral Fund Class I*

Per share operating performance.

For a capital share outstanding throughout each period.

	For the Ye	ar En	ded Septeml	oer i	30,	Ju	the Period ly 1, 2021 through tember 30,		For the Ye		
	 2024		2023		2022	-	2021**		2021		2020
Net asset value, beginning of period	\$ 12.30	\$	11.73	\$	10.15	\$	10.28	\$	10.35	\$	10.17
Income from Investment Operations:											
Net investment income (loss) ¹	0.24		0.12		(0.06)		(0.04)		(0.12)		(0.08)
Net realized and unrealized gain (loss)	 1.09		0.45		1.64		(0.09)		0.05		0.26
Total from investment operations	 1.33		0.57	_	1.58		(0.13)		(0.07)		0.18
Less Distributions:											
From net investment income	(0.16)				_		_				_
From net realized gain			_		_		_				_
Total distributions	 (0.16)			_							
Redemption fee proceeds ¹	 2		2		2				2		
Net asset value, end of period	\$ 13.47	\$	12.30	\$	11.73	\$	10.15	\$	10.28	\$	10.35
Total return ³	11.02%	Ď	4.86%)	15.57%		(1.26)%	4	(0.68)%)	1.77%
Ratios and Supplemental Data:											
Net assets, end of period (in thousands)	\$ 14,268	\$	17,655	\$	19,021	\$	7,493	\$	9,537	\$	31,433
Ratio of expenses to average net assets (including dividends on securities sold short and interest expense): Before fees waived and expenses	(((((())
absorbed/recovered ⁵	4.22%	D	4.51%)	4.40%		5.11%6		5.72%		4.61%
After fees waived and expenses absorbed/recovered ⁵	3.21%	, D	3.70%)	3.63%		4.11%6		3.97%		4.09%
Ratio of net investment income (loss) to average net assets (including dividends on securities sold short and interest expense):											
Before fees waived and expenses absorbed/recovered	0.91%	, D	0.15%)	(1.26)%	1	(2.42)%	6	(2.96)%)	(1.36)%
After fees waived and expenses											
absorbed/recovered	1.92%		0.96%		(0.49)%		(1.42)%	6	(1.21)%)	(0.84)%
Portfolio turnover rate	30%	Ď	127%)	42%		$15\%^{4}$		91%		137%

* Financial information for the year ended June 30, 2020 through March 5, 2021 is for the AXS Market Neutral Fund (formerly, Cognios Market Neutral Large Cap Fund), which was reorganized into the AXS Market Neutral Fund as of the close of business on March 5, 2021. See Note 1 in the accompanying Notes to Financial Statements.

** Fiscal year end changed to September 30, effective July 1, 2021.

1 Based on average shares outstanding for the period.

2 Amount represents less than \$0.01 per share.

3 Fund distributions or redemption of Fund shares.

4 Not annualized.

5 If dividends on securities sold short and interest expense had been excluded, the expense ratios would have been lowered by 1.76% for the year ended September 30, 2024. For the periods ended September 30, 2023, 2022 and 2021, the periods ended June 30, 2021 and 2020, the ratios would have been lowered by 2.25%, 2.18%, 2.66%, 2.52%, and 2.64%, respectively.

Per share operating performance.

For a capital share outstanding throughout each period.

	 F		e Year Endo tember 30,	ed		Ja	the Period nuary 1, 2021 through tember 30,		For the Ye		
	2024		2023		2022		2021**		2020		2019
Net asset value, beginning of period Income from Investment Operations:	\$ 11.37	\$	10.66	\$	10.60	\$	10.62	\$	10.79	\$	10.78
Net investment income (loss) ¹	0.09		0.12		(0.09)		(0.10)		(0.11)		(0.05)
Net realized and unrealized gain (loss)	0.36		0.65		0.26		0.08		0.15		0.55
Total from investment operations	 0.45	_	0.77	_	0.17		(0.02)	_	0.04	_	0.50
Less Distributions:											
From net investment income	(0.11)				—		—		(0.01)		
From net realized gain	 (0.56)		(0.06)		(0.11)				(0.20)		(0.49)
Total distributions	 (0.67)		(0.06)		(0.11)				(0.21)		(0.49)
Redemption fee proceeds ¹	 				2		2				
Net asset value, end of period	\$ 11.15	\$	11.37	\$	10.66	\$	10.60	\$	10.62	\$	10.79
Total return ³	4.10%	ó	7.23%	Ď	1.61%		(0.19)%	9 ⁴	0.37%		4.66%
Ratios and Supplemental Data: Net assets, end of period (in thousands)	\$ 15,327	\$	32,853	\$	56,195	\$	75,415	\$	96,768	\$ 1	64,058
Ratio of expenses to average net assets (including dividends on securities sold short and interest expense): Before fees waived and expenses											
absorbed/recovered ⁶ After fees waived and expenses	2.67%	ó	2.33%	Ď	2.30%		2.56%5	5	2.06%	7	2.28%
absorbed/recovered ⁶	2.09%	ó	1.82%	Ď	2.00%		2.36%5	5	2.01%	7	2.28%
Ratio of net investment loss to average net assets (including dividends on securities sold short and interest expense): Before fees waived and expenses											
absorbed/recovered After fees waived and expenses	0.26%	ó	0.60%	Ď	(1.18)%	Ď	(1.43)%	⁵	(1.11)%)	(0.45)%
absorbed/recovered	0.84%	ó	1.11%	Ď	(0.88)%	, D	(1.23)%	5	(1.06)%)	(0.45)%
Portfolio turnover rate	280%	ó	303%	Ď	218%		184%4		256%		298%

* Financial information from January 1, 2018 through December 31, 2020 is for the Kellner Merger Fund, which was reorganized into the AXS Merger Fund as of the close of business on January 22, 2021. See Note 1 in the accompanying Notes to Financial Statements.

** Fiscal year end changed to September 30, effective January 1, 2021.

1 Based on average shares outstanding for the period.

2 Amount represents less than \$0.01 per share.

3 Total returns would have been higher/lower had expenses not been recovered/waived and absorbed by the Advisor. Returns shown do not reflect the deduction of taxes that a shareholder would pay on Fund distributions or the redemption of Fund shares.

4 Not annualized.

5 Annualized.

6 If dividends on securities sold short, interest expense and extraordinary expenses had been excluded, the expense ratios would have been lowered by 0.59%, 0.32% and 0.50% for the years ended September 30, 2024, 2023 and 2022 and 0.86% for the period January 1, 2021 through September 30, 2021. For the years ended December 31, 2020 and 2019, the ratios would have been lowered by 0.51% and 0.78%, respectively.

7 Includes extraordinary expenses of 0.02% that occurred during the Fund's fiscal year ended December 31, 2020.

AXS Tactical Income Fund^ Class I*

Per share operating performance.

For a capital share outstanding throughout each period.

	Yea	For the ar Ended ember 30,	Per	For the iod Ended tember 30,		Fo	or the	e Year End	ed I	December 3	31,	
	-	2024	-	2023**		2022		2021		2020	ź	2019***
Net asset value, beginning of period Income from Investment Operations:	\$	8.70	\$	9.11	\$	10.12	\$	10.54	\$	10.13	\$	10.00
Net investment income (loss) ¹ Net realized and unrealized gain (loss) Total from investment operations		0.46 0.19 0.65		$ \begin{array}{r} 0.37 \\ (0.40) \\ \hline (0.03) \end{array} $		0.23 (1.00) (0.77)		$ \begin{array}{r} 0.42 \\ (0.45) \\ (0.03) \end{array} $		0.37 0.33 0.70		$ \begin{array}{r} 0.48 \\ 0.05^2 \\ \overline{} \\ 0.53 \end{array} $
iotai nom investment operations		0.0)		(0.05)		(0.//)		(0.05)		0.70	_	0.))
Less Distributions: From net investment income Return of capital Total distributions		(0.46) (0.46)		(0.38) (0.38)		(0.24) (0.24)		(0.39) (0.39)		(0.30) (0.01) (0.31)		(0.39) (0.01) (0.40)
Redemption fee proceeds ¹		3		3		3		3		0.02		3
Net asset value, end of period	\$	8.89	\$	8.70	\$	9.11	\$	10.12	\$	10.54	\$	10.13
Total return ⁴		7.68%)	(0.35)%	5	(7.66)%	ò	(0.36)%	ó	7.26%		5.35%5
Ratios and Supplemental Data: Net assets, end of period (in thousands)	\$	32,643	\$	34,848	\$	41,526	\$	62,146	\$	43,420	\$	19,215
Ratio of expenses to average net assets (including interest expense): Before fees waived and expenses												
absorbed/recovered ⁶ After fees waived and expenses		1.76%)	1.68%7		1.58%		1.51%)	1.57%		2.10%7
absorbed/recovered ⁶ Ratio of net investment income (loss) to average net assets (including interest expense):		1.76%)	1.68%7		1.58%		1.51%	•	1.61%	8	2.00%7
Before fees waived and expenses absorbed/recovered After fees waived and expenses		5.21%		5.50% ⁷		2.42%		4.04%		3.60%		4.73%7
absorbed/recovered Portfolio turnover rate		5.21% 406%		$5.50\%^{7}$ $612\%^{5}$		2.42% 894%		4.04% 555%		3.56% 478%		$\frac{4.83\%^{7}}{645\%^{5}}$

^ With the Plan of Reorganization with respect to the AXS Tactical Income Fund (formerly, ACM Tactical Income Fund), Class I shareholders received Class I shares of the AXS Tactical Income Fund effective as of the close of business on May 12, 2023. See Note 1 in the accompanying Notes to Financial Statements.

* Financial information from January 2, 2019 through May 12, 2023 is for the ACM Tactical Income Fund, which was reorganized into the AXS Tactical Income Fund as of the close of business on May 12, 2023. See Note 1 in the accompanying Notes to Financial Statements.

** Fiscal year end changed to September 30, effective July 1, 2023.

*** The Fund commenced operations on January 2, 2019.

1 Based on average shares outstanding during the period.

2 The amount of net realized and unrealized gain on investment per share for the period ended December 31, 2019 does not accord with the amounts in the Statement of Operations due to the timing of purchases and sales of Fund shares in relation to fluctuating market values.

3 Amount represents less than \$0.01 per share.

4 Total returns would have been lower/higher had expenses not been waived and absorbed/recovered by the Advisor. Returns shown do not reflect the deduction of taxes that a shareholder would pay on Fund distributions or the redemption of Fund shares.

5 Not annualized.

6 If interest expense had been excluded, the expense ratios would have remained unchanged for the year ended September 30, 2024. For the period ended September 30, 2023, the expense ratios would have remained unchanged. For the years ended December 31, 2022, 2021, 2020, and 2019, the ratios would have been lower by 0.00%, 0.00%, 0.00%, and 0.01%, respectively.

7 Annualized.

8 Includes recapture of 0.04% during the year.

AXS FTSE Venture Capital Return Tracker Fund Class A*

Per share operating performance.

For a capital share outstanding throughout each period.

			For the	Year I	Ended Septe	mber	30,		
	 2024		2023		2022		2021		2020
Net asset value, beginning of period	\$ 15.77	\$	11.99	\$	35.13	\$	31.14	\$	18.26
Income from Investment Operations:									
Net investment income (loss) ¹	(0.18)		(0.12)		(0.21)		(0.34)		(0.18)
Net realized and unrealized gain (loss)	7.43		4.00		(16.26)		9.73		13.04
Net increase from payment by affiliates	 				2,3		2,3		
Total from investment operations	 7.25		3.88		(16.47)		9.39		12.86
Less Distributions:									
From net investment income	_		(0.10)		(2.56)		—		—
From net realized gain	 				(4.11)		(5.41)		
Total distributions	 		(0.10)		(6.67)		(5.41)		
Redemption fee proceeds ¹	 2		2		2		0.01		0.02
Net asset value, end of period	\$ 23.02	\$	15.77	\$	11.99	\$	35.13	\$	31.14
Total return ⁴	45.97%		32.56%		(57.66)%	6	33.23%		70.54%
Ratios and Supplemental Data:									
Net assets, end of period (in thousands)	\$ 30,142	\$	32,897	\$	34,824	\$	103,229	\$	82,691
Ratio of expenses to average net assets:									
Before fees waived and expenses absorbed/recovered	1.97%		1.97%		2.07%		1.85%		1.89%
After fees waived and expenses absorbed/recovered	1.75%		1.75%		1.75%		1.76%		1.75%
Ratio of net investment loss to average net assets:	1., 970		1., 970		1.7 9 70		1., 0,0		1., 970
Before fees waived and expenses									
absorbed/recovered	(1.10)%	Ď	(1.03)%	6	(1.29)%	6	(1.11)9	6	(0.90)%
After fees waived and expenses absorbed/recovered	(0.88)%	Ď	(0.81)%	6	(0.97)%	6	(1.02)%	6	(0.76)%
Portfolio turnover rate	29%		24%		72%		100%		115%

* Financial information from October 1, 2019 through November 20, 2020 is for the Leland Thomson Reuters Venture Capital Index Fund, which was reorganized into the AXS FTSE Venture Capital Return Tracker Fund as of the close of business on November 20, 2020. See Note 1 in the accompanying Notes to Financial Statements.

1 Based on average shares outstanding for the period.

2 Amount represents less than \$0.005 per share.

3 Affiliate reimbursed the Fund \$3,927 and \$1,532 for error during processing for the years ended September 30, 2021 and 2022, respectively. The reimbursement had no impact to the Fund's performance.

4 Total returns would have been lower had expenses not been waived and absorbed by the Advisor. Returns shown include Rule 12b-1 fees of up to 0.25% and do not reflect the deduction of taxes that a shareholder would pay on Fund distributions or the redemption of Fund shares. Returns shown do not include payment of sales load of 5.75% of offering price which will not apply on sales of \$1 million or more. If the sales charge was included total returns would be lower.

AXS FTSE Venture Capital Return Tracker Fund Class C*

Per share operating performance.

For a capital share outstanding throughout each period.

			For the	Year H	Ended Septer	nber	30,		
	 2024		2023		2022		2021		2020
Net asset value, beginning of period	\$ 14.76	\$	11.22	\$	33.33	\$	29.98	\$	17.71
Income from Investment Operations:									
Net investment income (loss) ¹	(0.31)		(0.21)		(0.36)		(0.57)		(0.34)
Net realized and unrealized gain (loss)	6.94		3.75		(15.28)		9.32		12.60
Net increase from payment by affiliates	 				2,3		2,3		
Total from investment operations	 6.63		3.54		(15.64)		8.75		12.26
Less Distributions:									
From net investment income			—		(2.36)		—		—
From net realized gain	 				(4.11)		(5.41)		
Total distributions	 				(6.47)		(5.41)		
Redemption fee proceeds ¹	 2		2		2		0.01		0.01
Net asset value, end of period	\$ 21.39	\$	14.76	\$	11.22	\$	33.33	\$	29.98
Total return ⁴	44.92%		31.55%		(57.99)%)	32.26%		69.28%
Ratios and Supplemental Data:									
Net assets, end of period (in thousands)	\$ 4,086	\$	4,115	\$	4,210	\$	14,776	\$	11,205
Ratio of expenses to average net assets:									
Before fees waived and expenses absorbed/recovered	2.72%		2.72%		2.82%		2.60%		2.64%
After fees waived and expenses absorbed/recovered	2.50%		2.50%		2.50%		2.51%		2.50%
Ratio of net investment loss to average net assets:									
Before fees waived and expenses									
absorbed/recovered	(1.85)%	Ď	(1.78)%	6	(2.04)%)	(1.86)%	6	(1.64)%
After fees waived and expenses absorbed/recovered	(1.63)%	Ď	(1.56)%	б	(1.72)%)	(1.77)%	6	(1.50)%
Portfolio turnover rate	29%		24%		72%		100%		115%

* Financial information from October 1, 2019 through November 20, 2020 is for the Leland Thomson Reuters Venture Capital Index Fund, which was reorganized into the AXS FTSE Venture Capital Return Tracker Fund as of the close of business on November 20, 2020. See Note 1 in the accompanying Notes to Financial Statements.

1 Based on average shares outstanding for the period.

2 Amount represents less than \$0.005 per share.

3 Affiliate reimbursed the Fund \$3,927 and \$1,532 for error during processing for the years ended September 30, 2021 and 2022, respectively. The reimbursement had no impact to the Fund's performance.

4 Total returns would have been lower had expenses not been waived and absorbed by the Advisor. Returns shown include Rule 12b-1 fees of up to 1.00% and do not reflect the deduction of taxes that a shareholder would pay on Fund distributions or the redemption of Fund shares. Returns do not include payment of Contingent Deferred Sales Charge ("CDSC") of 1.00% on certain redemptions of Class C shares made within 12 months of purchase. If the sales charge was included, total returns would be lower.

AXS FTSE Venture Capital Return Tracker Fund Class I*

Per share operating performance.

For a capital share outstanding throughout each period.

			For the Y	Year E	Ended Septe	mber	30,		
	 2024		2023		2022		2021		2020
Net asset value, beginning of period	\$ 16.02	\$	12.20	\$	35.63	\$	31.45	\$	18.40
Income from Investment Operations:									
Net investment income (loss) ¹	(0.13)		(0.08)		(0.16)		(0.26)		(0.12)
Net realized and unrealized gain (loss)	7.57		4.05		(16.53)		9.84		13.16
Net increase from payment by affiliates	 				2,3		2,3		
Total from investment operations	 7.44		3.97		(16.69)		9.58		13.04
Less Distributions:									
From net investment income			(0.15)		(2.64)		—		
From net realized gain	 				(4.11)		(5.41)		
Total distributions	 		(0.15)		(6.75)		(5.41)		
Redemption fee proceeds ¹	 2		2		0.01		0.01		0.01
Net asset value, end of period	\$ 23.46	\$	16.02	\$	12.20	\$	35.63	\$	31.45
Total return ⁴	46.44%		32.80%		(57.56)%	6	33.54%		70.92%
Ratios and Supplemental Data:									
Net assets, end of period (in thousands)	\$ 62,662	\$	67,916	\$	68,761	\$	257,170	\$	148,199
Ratio of expenses to average net assets:									
Before fees waived and expenses absorbed/recovered	1.72%		1.72%		1.82%		1.60%		1.64%
After fees waived and expenses absorbed/recovered	1.50%		1.50%		1.50%		1.51%		1.50%
Ratio of net investment loss to average net assets:									
Before fees waived and expenses									
absorbed/recovered	(0.85)%	ò	(0.78)%)	(1.04)%	6	(0.86)%	ó	(0.66)%
After fees waived and expenses absorbed/recovered	(0.63)%	ò	(0.56)%)	(0.72)%	6	(0.77)%	, D	(0.52)%
Portfolio turnover rate	29%		24%		72%		100%		115%

* Financial information from October 1, 2019 through November 20, 2020 is for the Leland Thomson Reuters Venture Capital Index Fund, which was reorganized into the AXS FTSE Venture Capital Return Tracker Fund as of the close of business on November 20, 2020. See Note 1 in the accompanying Notes to Financial Statements.

1 Based on average shares outstanding for the period.

2 Amount represents less than \$0.005 per share.

3 Affiliate reimbursed the Fund \$3,927 and \$1,532 for error during processing for the years ended September 30, 2021 and 2022, respectively. The reimbursement had no impact to the Fund's performance.

4 Total returns would have been lower had expenses not been waived and absorbed by the Advisor. Returns shown do not reflect the deduction of taxes that a shareholder would pay on Fund distributions or the redemption of Fund shares.

APPENDIX A — WAIVERS AND DISCOUNTS AVAILABLE FROM INTERMEDIARIES

The availability of certain sales charge waivers and discounts will depend on whether you purchase your shares directly from the relevant Fund or through a financial intermediary. Intermediaries may have different policies and procedures regarding the availability of front-end sales load waivers or contingent deferred sales load ("CDSC") waivers, than those discussed below, which have been provided by the respective intermediaries. In all instances, it is the purchaser's responsibility to notify the Funds or the purchaser's financial intermediary at the time of purchase of any relationship or other facts qualifying the purchaser for sales charge waivers or discounts. For waivers and discounts not available through a particular intermediary, shareholders will have to purchase Fund shares directly from the Funds or through another intermediary to receive these waivers or discounts. Please contact the applicable intermediary with any questions regarding how the intermediary applies the policies described below and to ensure that you understand what steps you must take to qualify for any available waivers or discounts.

UBS Financial Services, Inc. ("UBS-FS")

Class I Shares may also be available on certain brokerage platforms. An investor transacting in Class I Shares through a broker acting as an agent for the investor may be required to pay a commission and/or other forms of compensation to the broker.

Morgan Stanley Smith Barney LLC ("Morgan Stanley")

Shareholders purchasing Fund shares through a Morgan Stanley Wealth Management transactional brokerage account will be eligible only for the following front-end sales charge waivers with respect to Class A shares, which may differ from and may be more limited than those disclosed elsewhere in this Fund's Prospectus or SAI.

Front-end Sales Charge Waivers on Class A Shares available at Morgan Stanley Wealth Management

- Employer-sponsored retirement plans (e.g., 401(k) plans, 457 plans, employer-sponsored 403(b) plans, profit sharing and money purchase pension plans and defined benefit plans). For purposes of this provision, employer-sponsored retirement plans do not include SEP IRAs, Simple IRAs, SAR-SEPs or Keogh plans
- Morgan Stanley employee and employee-related accounts according to Morgan Stanley's account linking rules
- Shares purchased through reinvestment of dividends and capital gains distributions when purchasing shares of the same fund
- Shares purchased through a Morgan Stanley self-directed brokerage account
- Class C (i.e., level-load) shares that are no longer subject to a contingent deferred sales charge and are converted to Class A shares of the same fund pursuant to Morgan Stanley Wealth Management's share class conversion program
- Shares purchased from the proceeds of redemptions within the same fund family, provided (i) the repurchase occurs within 90 days following the redemption, (ii) the redemption and purchase occur in the same account, and (iii) redeemed shares were subject to a front-end or deferred sales charge.

Raymond James & Associates, Inc., Raymond James Financial Services, Inc., and Raymond James affiliates ("Raymond James")

Shareholders purchasing fund shares through a Raymond James platform or account will be eligible only for the following load waivers (front-end sales charge waivers and contingent deferred, or back-end, sales charge waivers) and discounts, which may differ from those disclosed elsewhere in this Fund's Prospectus or SAI.

Front-end sales load waivers on Class A shares available at Raymond James

- Shares purchased in an investment advisory program.
- Shares purchased within the same fund family through a systematic reinvestment of capital gains and dividend distributions.
- Employees and registered representatives of Raymond James or its affiliates and their family members as designated by Raymond James.
- Shares purchased from the proceeds of redemptions within the same fund family, provided (1) the repurchase occurs within 90 days following the redemption, (2) the redemption and purchase occur in the same account, and (3) redeemed shares were subject to a front-end or deferred sales load (known as Rights of Reinstatement).
- A shareholder in the Fund's Class C shares will have their shares converted at net asset value to Class A shares (or the appropriate share class) of the Fund if the shares are no longer subject to a CDSC and the conversion is in line with the policies and procedures of Raymond James.

CDSC Waivers on Classes A and C shares available at Raymond James

- Death or disability of the shareholder.
- Shares sold as part of a systematic withdrawal plan as described in the funds' Prospectus.
- Return of excess contributions from an IRA Account.
- Shares sold as part of a required minimum distribution for IRA and retirement accounts due to the shareholder reaching the qualified age based on applicable IRS regulations as described in the funds' prospectus.
- Shares sold to pay Raymond James fees but only if the transaction is initiated by Raymond James.
- Shares acquired through a right of reinstatement.

Front-end load discounts available at Raymond James: breakpoints, and/or rights of accumulation

- Breakpoints as described in this prospectus.
- Rights of accumulation which entitle shareholders to breakpoint discounts will be automatically calculated based on the aggregated holding of fund family assets held by accounts within the purchaser's household at Raymond James. Eligible fund family assets not held at Raymond James may be included in the calculation of rights of accumulation, only if the shareholder notifies his or her financial advisor about such assets.
- Letters of intent which allow for breakpoint discounts based on anticipated purchases within a fund family, over a 13-month time period. Eligible fund family assets not held at Raymond James may be included in the calculation of letters of intent only if the shareholder notifies his or her financial advisor about such assets.

Oppenheimer & Co. Inc. ("OPCO")

Shareholders purchasing Fund shares through an OPCO platform or account are eligible only for the following load waivers (front-end sales charge waivers and contingent deferred, or back-end, sales charge waivers) and discounts, which may differ from those disclosed elsewhere in this Fund's Prospectus or SAI.

Front-end Sales Load Waivers on Class A and C Shares available at OPCO

- Employer-sponsored retirement, deferred compensation and employee benefit plans (including health savings accounts) and trusts used to fund those plans, provided that the shares are not held in a commission-based brokerage account and shares are held for the benefit of the plan
- Shares purchased by or through a 529 Plan
- Shares purchased through a OPCO affiliated investment advisory program
- Shares purchased through reinvestment of capital gains distributions and dividend reinvestment when purchasing shares of the same fund (but not any other fund within the fund family)
- Shares purchased from the proceeds of redemptions within the same fund family, provided (1) the repurchase occurs within 90 days following the redemption, (2) the redemption and purchase occur in the same amount, and (3) redeemed shares were subject to a front-end or deferred sales load (known as Rights of Restatement).
- A shareholder in the Fund's Class C shares will have their shares converted at net asset value to Class A shares (or the appropriate share class) of the Fund if the shares are no longer subject to a CDSC and the conversion is in line with the policies and procedures of OPCO
- Employees and registered representatives of OPCO or its affiliates and their family members
- Directors or Trustees of the Fund, and employees of the Fund's investment adviser or any of its affiliates, as described in this Prospectus

CDSC Waivers on A and C Shares available at OPCO

- Death or disability of the shareholder
- Shares sold as part of a systematic withdrawal plan as described in the Fund's Prospectus
- Return of excess contributions from an IRA Account
- Shares sold as part of a required minimum distribution for IRA and retirement accounts due to the shareholder reaching age 70½ as described in the Prospectus
- Shares sold to pay OPCO fees but only if the transaction is initiated by OPCO
- Shares acquired through a right of reinstatement

Front-end load Discounts Available at OPCO: Breakpoints, Rights of Accumulation & Letters of Intent

- Breakpoints as described in this Prospectus.
- Rights of Accumulation (ROA) which entitle shareholders to breakpoint discounts will be automatically calculated based on the aggregated holding of fund family assets held by accounts within the purchaser's household at OPCO. Eligible fund family assets not held at OPCO may be included in the ROA calculation only if the shareholder notifies his or her financial advisor about such assets.

Robert W. Baird & Co. ("Baird"):

Shareholders purchasing fund shares through a Baird platform or account will only be eligible for the following sales charge waivers (front-end sales charge waivers and CDSC waivers) and discounts, which may differ from those disclosed elsewhere in this Prospectus or the SAI.

Front-End Sales Charge Waivers on Investors A-Shares Available at Baird

- Shares purchased through reinvestment of capital gains distributions and dividend reinvestment when purchasing shares of the same fund
- Shares purchased by employees and registered representatives of Baird or its affiliate and their family members as designated by Baird
- Shares purchased using the proceeds of redemptions from an AXS Fund, provided (1) the repurchase occurs within 90 days following the redemption, (2) the redemption and purchase occur in the same accounts, and (3) redeemed shares were subject to a front-end or deferred sales charge (known as rights of reinstatement)
- A shareholder in the Fund's Investor C Shares will have their share converted at net asset value to Investor A shares of the same fund if the shares are no longer subject to CDSC and the conversion is in line with the policies and procedures of Baird
- Employer-sponsored retirement plans or charitable accounts in a transactional brokerage account at Baird, including 401(k) plans, 457 plans, employer-sponsored 403(b) plans, profit sharing and money purchase pension plans and defined benefit plans. For purposes of this provision, employer-sponsored retirement plans do not include SEP IRAs, Simple IRAs or SAR-SEPs

CDSC Waivers on Investor A and C Shares Available at Baird

- Shares sold due to death or disability of the shareholder
- Shares sold as part of a systematic withdrawal plan as described in the Fund's Prospectus
- Shares bought due to returns of excess contributions from an IRA Account
- Shares sold as part of a required minimum distribution for IRA and retirement accounts due to the shareholder reaching the qualified age based on applicable Internal Revenue Service regulations as described in the Funds' Prospectus
- Shares sold to pay Baird fees but only if the transaction is initiated by Baird
- Shares acquired through a right of reinstatement

Front-End Sales Charge Discounts Available at Baird: Breakpoints and/or Rights of Accumulations

- Breakpoints as described in this Prospectus
- Rights of accumulations which entitles shareholders to breakpoint discounts will be automatically calculated based on the aggregated holding of AXS fund family assets held by accounts within the purchaser's household at Baird. Eligible AXS fund family assets not held at Baird may be included in the rights of accumulations calculation only if the shareholder notifies his or her financial advisor about such assets
- Letters of Intent (LOI) allow for breakpoint discounts based on anticipated purchases of AXS fund family through Baird, over a 13-month period of time

Investment Advisor

AXS Investments LLC 181 Westchester Avenue, Suite 402 Port Chester, New York 10573

Sub-Advisor Chesapeake Capital Corporation 100 South Ashley Drive, Suite 1140 Tampa, Florida 33602

Fund Co-Administrator Mutual Fund Administration, LLC 2220 E. Route 66, Suite 226 Glendora, California 91740

Fund Co-Administrator, Transfer Agent and Fund Accountant

UMB Fund Services, Inc. 235 West Galena Street Milwaukee, Wisconsin 53212

Custodian

UMB Bank, n.a. 928 Grand Boulevard, 5th Floor Kansas City, Missouri 64106

Distributor

ALPS Distributors, Inc. 1290 Broadway, Suite 1000 Denver, Colorado 80203

Counsel to the Trust and Independent Trustees

Morgan, Lewis & Bockius LLP 600 Anton Boulevard, Suite 1800 Costa Mesa, California 92626

Independent Registered Public Accounting Firms

Tait, Weller & Baker LLP Two Liberty Place 50 South 16th Street, Suite 2900 Philadelphia, Pennsylvania 19102

AXS Adaptive Plus Fund AXS Chesapeake Strategy Fund AXS Dynamic Opportunity Fund AXS Income Opportunities Fund AXS Market Neutral Fund AXS Tactical Income Fund AXS FTSE Venture Capital Return Tracker Fund

Each a series of Investment Managers Series Trust II

FOR MORE INFORMATION

Statement of Additional Information (SAI)

The SAI provides additional details about the investments and techniques of the Funds and certain other additional information. The SAI is on file with the SEC and is incorporated into this Prospectus by reference. This means that the SAI is legally considered a part of this Prospectus even though it is not physically within this Prospectus.

Shareholder Reports and Financials and Other Information

Additional information about each Fund's investments will be available in the Funds' annual and semi-annual reports to shareholders and the Fund's Financials and Other Information, which are each included in the Funds' Form N-CSR filings. In each Fund's annual report, you will find a summary of the key factors that significantly affected each Fund's performance during its most recent fiscal year. In the Fund's Financials and Other Information, you will find the Fund's annual and semi-annual financial statements.

The Funds' SAI, annual and semi-annual reports, and Financials and Other Information are available, free of charge, on the Funds' website at www.axsinvestments.com. You can also obtain a free copy of the Funds' SAI or annual and semi-annual reports, request other information, or inquire about the Fund by contacting a broker that sells shares of the Fund or by calling the Fund (toll-free) at 1-833-AXS-ALTS (1-833-297-2587) or by writing to:

AXS Funds

P.O. Box 2175

Milwaukee, Wisconsin 53201

Reports and other information about the Fund are also available:

- Free of charge, on the SEC's EDGAR Database on the SEC's Internet site at http://www.sec.gov; or
- For a duplication fee, by electronic request at the following e-mail address: publicinfo@sec.gov.

(Investment Company Act file no. 811-22894.)